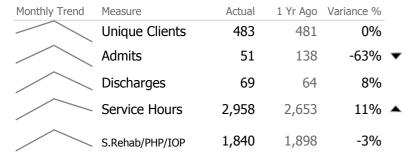
Catholic Charities of Fairfield County Inc.

Bridgeport, CT

Connecticut Dept of Mental Health and Addiction Services Provider Quality Dashboard

Reporting Period: July 2016 - September 2016 (Data as of Jan 06, 2017)

Provider Activity





Clients by Level of Care

Program Type	Level of Care Type	#	%
Mental Heal	lth		
	Social Rehabilitation	252	46.4%
	Case Management	168	30.9%
	Community Support	121	22.3%
	Recovery Support	2	0.4%

Consumer Satisfaction Survey (Based on 175 FY16 Surveys)



Client Demographics

Age	#	%	State Avg	Gender	#	%	State Avg
18-25	26	5%	12%	Male	280	58%	58%
26-34	63	13%	22%	Female	203	42%	42%
35-44	73	15%	19%	Transgender			0%
45-54	132	28%	23%				
55-64	143	30%	18%				
65+	43	9%	6%	Race	#	%	State Avg
				White/Caucasian	335	69%	65%
Ethnicity	#	%	State Avg	Black/African American	95	20%	16%
Non-Hispanic	423	88%	▲ 75%	Other	36	7%	13%
Hispanic-Other	26	5%	7%	Asian	8	2%	1%
Hisp-Puerto Rican	25	5%	12%	Unknown	5	1%	3%
Unknown	6	1%	6%	Am. Indian/Native Alaskan	2	0%	1%
·				Multiple Races	1	0%	1%
Hispanic-Cuban	2	0%	0%	Hawaiian/Other Pacific Islander	1	0%	0%
Hispanic-Mexican	1	0%	1%	,			
			1 0	A 100/ 0 0: 1 A = -	- 100/1		
	Unique C	lients	State Avg	▲ > 10% Over State Avg	√ > 10% U	Inder St	ate Avg

Community Support 502285

Catholic Charities of Fairfield County Inc. Mental Health - Community Support - CSP

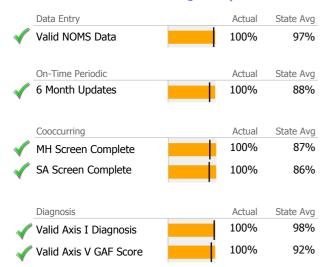
Connecticut Dept of Mental Health and Addiction Services Program Quality Dashboard

Reporting Period: July 2016 - September 2016 (Data as of Jan 06, 2017)

Program Activity

Measure	Actual	1 Yr Ago	Variance %	
Unique Clients	121	143	-15% 🔻	
Admits	11	23	-52% ▼	
Discharges	22	12	83% 🔺	
Service Hours	1,188	1,183	0%	

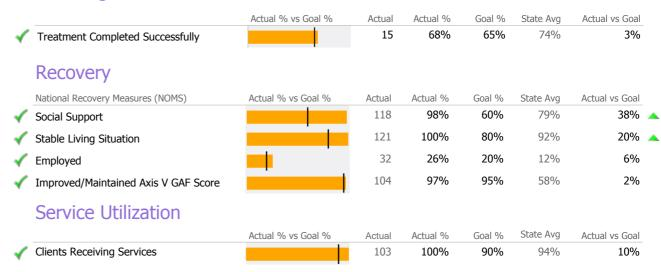
Data Submission Quality



Data Submitted to DMHAS by Month

		Jul	Aug	Sep	% Months Submitted	
Admissions					100%	
Discharges					100%	
Services					100%	
1 or more Records Submitted to DMHAS						

Discharge Outcomes





^{*} State Avg based on 47 Active CSP Programs

Conger House Next Step502562

Catholic Charities of Fairfield County Inc.

Mental Health - Case Management - Supportive Housing - Development

Connecticut Dept of Mental Health and Addiction Services Program Quality Dashboard

Reporting Period: July 2016 - September 2016 (Data as of Jan 06, 2017)

Program Activity

Measure	Actual	1 Yr Ago	Variance %	
Unique Clients	12	13	-8%	
Admits	1	-		
Discharges	-	1	-100% 🔻	,
Service Hours	419	221	90% 🔺	

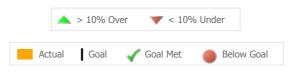
Recovery

1	Clients Receiving Services		12	100%	90%	87%	10%
		Actual % vs Goal %	Actual	Actual %	Goal %	State Avg	Actual vs Goal
	Service Utilization						
	Stable Living Situation		10	83%	85%	83%	-2%
	National Recovery Measures (NOMS)	Actual % vs Goal %	Actual	Actual %	Goal %	State Avg	Actual vs Goal

Data Submission Quality

	Data Entry	Actual	State Avg
1	Valid NOMS Data	100%	98%
	On-Time Periodic	Actual	State Avg
	6 Month Updates	80%	69%

	Jul	Aug	Sep	% Months Submitted				
Admissions				33%				
Discharges				0%				
Services				100%				
	1 or mo	1 or more Records Submitted to DMHAS						



^{*} State Avg based on 54 Active Supportive Housing – Development Programs

FUSE 502557

Catholic Charities of Fairfield County Inc.

Mental Health - Case Management - Supportive Housing - Scattered Site

Connecticut Dept of Mental Health and Addiction Services Program Quality Dashboard

Reporting Period: July 2016 - September 2016 (Data as of Jan 06, 2017)

Program Activity

Measure	Actual	1 Yr Ago	Variance %	
Unique Clients	35	26	35%	•
Admits	4	1	300%	•
Discharges	5	1	400%	•
Service Hours	750	703	7%	

Recovery

National Recovery Measures (NOMS)	Actual % vs Goal %	Actual	Actual %	Goal %	State Avg	Actual vs Goal	
Stable Living Situation		23	66%	85%	79%	-19%	_
Service Utilization							
	Actual % vs Goal %	Actual	Actual %	Goal %	State Avg	Actual vs Goal	
Clients Receiving Services		30	100%	90%	92%	10%	

Data Submission Quality

Data Entry	Actual	State Avg
√ Valid NOMS Data	100%	98%
On-Time Periodic	Actual	State Avg
6 Month Updates	83%	75%

	Jul Aug	Sep % Months Submitted	10110					
Admissions		67%						
Discharges		100%						
Services		100%						
	1 or more Records Submitted to DMHAS							



^{*} State Avg based on 71 Active Supportive Housing – Scattered Site Programs

Grass Plain St. HOT 502-294

Catholic Charities of Fairfield County Inc.

Mental Health - Case Management - Outreach & Engagement

Connecticut Dept of Mental Health and Addiction Services Program Quality Dashboard

Reporting Period: July 2016 - September 2016 (Data as of Jan 06, 2017)

Program Activity

Measure	Actual	1 Yr Ago	Variance %	
Unique Clients	33	45	-27%	•
Admits	9	14	-36%	•
Discharges	4	15	-73%	•
Service Hours	111	226	-51%	•

Service Engagement



	Jul	Aug	Sep	% Months Submitted
Admissions				67%
Discharges				67%
Services				100%
	1 or mo	re Recor	ds Subr	nitted to DMHAS



^{*} State Avg based on 38 Active Outreach & Engagement Programs

HUD BOS - 134

Catholic Charities of Fairfield County Inc.

Mental Health - Case Management - Supportive Housing - Scattered Site

Connecticut Dept of Mental Health and Addiction Services Program Quality Dashboard

Reporting Period: July 2016 - September 2016 (Data as of Jan 06, 2017)

Program Activity

Measure	Actual	1 Yr Ago	Variance %
Unique Clients	0		
Admits	-	-	
Discharges	-	-	
Service Hours	-	_	

Data Submission Quality

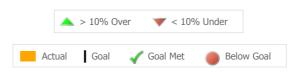
Data Entry	Actual	State Avg
Valid NOMS Data	N/A	98%
On-Time Periodic	Actual	State Avg
6 Month Updates	N/A	75%

Data Submitted to DMHAS by Month

	Jul	Aug	Sep	% Months Submitted			
Admissions				0%			
Discharges				0%			
1 or more Records Submitted to DMHAS							

Recovery

National Recovery Measures (NOMS)	Actual % vs Goal %	Actual	Actual %	Goal %	State Avg	Actual vs Goal	
Stable Living Situation		N/A	N/A	85%	79%	-85%	_
Service Utilization							
	Actual % vs Goal %	Actual	Actual %	Goal %	State Avg	Actual vs Goal	
Clients Receiving Services		N/A	N/A	90%	92%	N/A	_



^{*} State Avg based on 71 Active Supportive Housing – Scattered Site Programs

New Heights Soc Re 502-280

Catholic Charities of Fairfield County Inc.

Mental Health - Social Rehabilitation - Social Rehabilitation

Connecticut Dept of Mental Health and Addiction Services Program Quality Dashboard

Reporting Period: July 2016 - September 2016 (Data as of Jan 06, 2017)

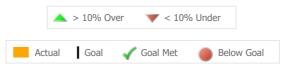
Program Activity

Measure	Actual	1 Yr Ago	Variance %	
Unique Clients	252	252	0%	
Admits	15	36	-58%	•
Discharges	27	17	59%	•
Service Hours	-	-		
Social Rehab/PHP/IOP Days	1,840	1,898	-3%	

Service Utilization



		Jul	Aug	Sep	% Months Submitted	
Admissions					100%	
Discharges					67%	
Services					100%	
	1 or more Records Submitted to DMHAS					



^{*} State Avg based on 38 Active Social Rehabilitation Programs

Next Steps Supportive Hsg, Bridgeport

Catholic Charities of Fairfield County Inc.

Mental Health - Case Management - Supportive Housing - Development

Connecticut Dept of Mental Health and Addiction Services Program Quality Dashboard

Reporting Period: July 2016 - September 2016 (Data as of Jan 06, 2017)

Program Activity

Measure	Actual	1 Yr Ago	Variance %	
Unique Clients	15	15	0%	
Admits	2	-		
Discharges	-	1	-100%	•
Service Hours	195	108	80%	_

Recovery

	National Recovery Measures (NOMS)	Actual % vs Goal %	Actual	Actual %	Goal %	State Avg	Actual vs Goal
√	Stable Living Situation		15	100%	85%	83%	15%
	Service Utilization						
		Actual % vs Goal %	Actual	Actual %	Goal %	State Avg	Actual vs Goal
	Clients Receiving Services		15	100%	90%	87%	10%

Data Submission Quality

Data Entry	Actual	State Avg
√ Valid NOMS Data	99%	98%
On-Time Periodic	Actual	State Avg
6 Month Updates	100%	69%



^{*} State Avg based on 54 Active Supportive Housing – Development Programs

PATH - CM - Outreach and Eng

Catholic Charities of Fairfield County Inc.

Mental Health - Case Management - Outreach & Engagement

Connecticut Dept of Mental Health and Addiction Services Program Quality Dashboard

Reporting Period: July 2016 - September 2016 (Data as of Jan 06, 2017)

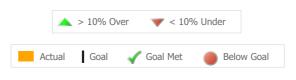
Program Activity

Measure	Actual	1 Yr Ago	Variance %	
Unique Clients	67	59	14%	•
Admits	9	59	-85%	•
Discharges	11	10	10%	
Service Hours	176	43		

Service Engagement

Homeless Outreach	Actual %	vs Goal %	Actual	Actual %	Goal %	State Avg	Actual vs Goal
✓ at least 1 Service within 1	180 days		7	78%	50%	93%	28% 🔺

	Jul	Aug	Sep	% Months Submitted
Admissions				100%
Discharges				100%
Services				100%
	1 or mo	ore Recoi	rds Subr	mitted to DMHAS



^{*} State Avg based on 38 Active Outreach & Engagement Programs

PILOTS Scattered Site 502-553

Catholic Charities of Fairfield County Inc.

Mental Health - Case Management - Supportive Housing - Scattered Site

Connecticut Dept of Mental Health and Addiction Services Program Quality Dashboard

Reporting Period: July 2016 - September 2016 (Data as of Jan 06, 2017)

Program Activity

Measure	Actual	1 Yr Ago	Variance %	
Unique Clients	7	7	0%	
Admits	-	-		
Discharges	-	1	-100%	•
Service Hours	119	169	-30%	,

Recovery

	National Recovery Measures (NOMS)	Actual % vs Goal %	Actual	Actual %	Goal %	State Avg	Actual vs Goal
√	Stable Living Situation		7	100%	85%	79%	15%
	Service Utilization						
		Actual % vs Goal %	Actual	Actual %	Goal %	State Avg	Actual vs Goal
	Clients Receiving Services		7	100%	90%	92%	10%

Data Submission Quality

Data Entry	Actual	State Avg
√ Valid NOMS Data	100%	98%
On-Time Periodic	Actual	State Avg
6 Month Updates	86%	75%

		Jul	Aug	Sep	% Months Submitted
Admissions	6				0%
Discharges	i				0%
Services					100%
		1 or mo	re Recor	ds Subr	nitted to DMHAS



^{*} State Avg based on 71 Active Supportive Housing – Scattered Site Programs