Connecticut Dept of Mental Health and Addiction Services
Provider Quality Dashboard

Reporting Period: July 2016 - September 2016 (Data as of Jan 06, 2017)

# **Provider Activity**





## Clients by Level of Care

Program Type	Level of Care Type		#	%
Forensic SA				
Foren	737	63.2%		
Addiction	-			
	Outpatient		336	28.8%
	Case Management		69	5.9%
Mental Healtl	า			
	Case Management		25	2.1%

#### Consumer Satisfaction Survey (Based

(Based on 228 FY16 Surveys)

Question Domain	Satisfied % vs Goal%	Satisfied %	Goal %	State Avg
Quality and Appropriateness		92%	80%	93%
✓ Respect		92%	80%	91%
Participation in Treatment		90%	80%	92%
✓ Overall		89%	80%	91%
✓ General Satisfaction		85%	80%	92%
✓ Outcome		85%	80%	83%
✓ Recovery		84%	80%	79%
✓ Access		82%	80%	88%
Satisfied % Goal %	0-80% 80-1	00% <b>✓</b> Goal	Met 🔵 Ur	nder Goal

# **Client Demographics**

Age	#	%	State Avg	Gender	#	%	State Avg
18-25	274	24%	<b>12%</b>	Male	884	76%	<b>▲</b> 58%
26-34	360	31%	22%	Female 📙 📗	273	24%	<b>▼</b> 42%
35-44	215	19%	19%	Transgender			0%
45-54	191	17%	23%				
55-64	95	8%	18%				
65+	20	2%	6%	Race	#	%	State Avg
				White/Caucasian 📒 📗	446	39%	<b>▼</b> 65%
Ethnicity	#	%	State Avg	Black/African American 📙	371	32%	<b>1</b> 6%
Non-Hispanic	600	52%	<b>▼</b> 75%	Other 📙	306	26%	<b>13%</b>
Hisp-Puerto Rican	346	30%	<b>12%</b>	Asian	15	1%	1%
Hispanic-Other	177	15%	7%	Unknown	14	1%	3%
Hispanic-Mexican	26	2%	1%	Multiple Races	3	0%	1%
				Am. Indian/Native Alaskan	1	0%	1%
Hispanic-Cuban	6	1%	0%	Hawaiian/Other Pacific Islander	1	0%	0%
Unknown	2	0%	6%	,			
	Jniaue C	lients	State Avg	▲ > 10% Over State Avg	√ > 10% l	Inder S	tate Avg

#### **Cathedral Green Next Steps Supportive Hsg 551**

Catholic Charities - Institute for the Hispanic Fa

Mental Health - Case Management - Supportive Housing - Development

Connecticut Dept of Mental Health and Addiction Services Program Quality Dashboard

Reporting Period: July 2016 - September 2016 (Data as of Jan 06, 2017)

# **Program Activity**

Measure	Actual	1 Yr Ago	Variance %	
Unique Clients	14	15	-7%	
Admits	-	1	-100%	•
Discharges	-	1	-100%	•
Service Hours	81	67	20%	•

# Recovery

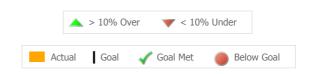
National Recovery Measures (NOMS)	Actual % vs Goal %	Actual	Actual %	Goal %	State Avg	Actual vs Goal
Stable Living Situation		13	93%	85%	83%	8%
Service Utilization						
	Actual % vs Goal %	Actual	Actual %	Goal %	State Avg	Actual vs Goal
Clients Receiving Services		13	93%	90%	87%	3%

#### **Data Submission Quality**

Data Entry	Actual	State Avg
√ Valid NOMS Data	100%	98%
On-Time Periodic	Actual	State Avg
√ 6 Month Updates	100%	69%

# Data Submitted to DMHAS by Month

	Jul	Aug	Sep	% Months Submitted			
Admissions				0%			
Discharges				0%			
Services				100%			
	1 or more Records Submitted to DMHAS						



<sup>\*</sup> State Avg based on 54 Active Supportive Housing – Development Programs

#### **Hispanic Alcohol Program 630200**

Catholic Charities - Institute for the Hispanic Fa Addiction - Outpatient - Standard Outpatient Connecticut Dept of Mental Health and Addiction Services Program Quality Dashboard

Reporting Period: July 2016 - September 2016 (Data as of Jan 06, 2017)

## **Program Activity**

Measure	Actual	1 Yr Ago	Variance %	
Unique Clients	336	478	-30%	•
Admits	148	150	-1%	
Discharges	187	78	140%	•
Service Hours	1,843	992	86%	•

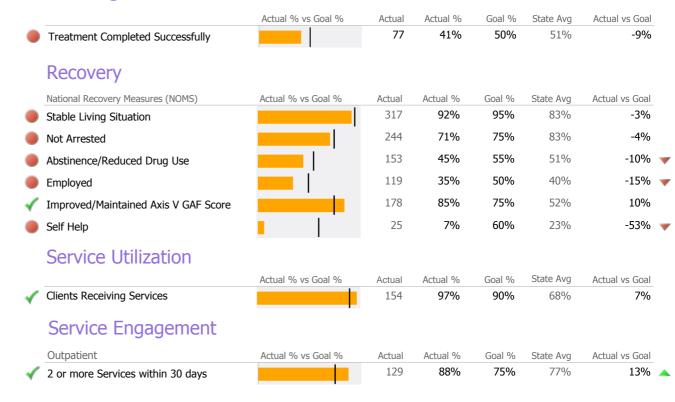
### **Data Submission Quality**

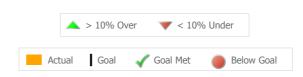
Data Entry	Actual	State Avg
Valid NOMS Data	95%	96%
✓ Valid TEDS Data	98%	92%
On-Time Periodic	Actual	State Avg
6 Month Updates	87%	45%
Cooccurring	Actual	State Avg
Cooccurring MH Screen Complete	Actual 95%	State Avg 96%
MH Screen Complete	95%	96%
MH Screen Complete	95%	96%
MH Screen Complete SA Screen Complete	95% 95%	96% 96%

## Data Submitted to DMHAS by Month

Data		Jul	Aug	Sep	% Months Submitted	7110
Admissions					100%	
Discharges					100%	
Services					100%	
1 or more Records Submitted to DMHAS						

#### Discharge Outcomes





<sup>\*</sup> State Avg based on 115 Active Standard Outpatient Programs

#### **Latino Outreach Hartford 630296**

Catholic Charities - Institute for the Hispanic Fa

Addiction - Case Management - Outreach & Engagement

Connecticut Dept of Mental Health and Addiction Services Program Quality Dashboard

Reporting Period: July 2016 - September 2016 (Data as of Jan 06, 2017)

# **Program Activity**

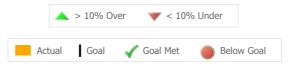
Measure	Actual	1 Yr Ago	Variance %	
Unique Clients	69	92	-25%	•
Admits	49	1	4800%	•
Discharges	51	2	2450%	•
Service Hours	77	_		

# Service Engagement

Homeless Outreach	Actual % vs Goal %	Actual	Actual %	Goal %	State Avg	Actual vs Goal
✓ at least 1 Service within 180 days		49	100%	50%	100%	50% 🔺

#### Data Submitted to DMHAS by Month

	Jul	Aug	Sep	% Months Submitted		
Admissions				100%		
Discharges				100%		
Services				67%		
	1 or mo	1 or more Records Submitted to DMHAS				



<sup>\*</sup> State Avg based on 6 Active Outreach & Engagement Programs

#### PTIP Hartford 630705

Catholic Charities - Institute for the Hispanic Fa Forensic SA - Forensics Community-based - Pre-trial Intervention Programs Connecticut Dept of Mental Health and Addiction Services Program Quality Dashboard

Reporting Period: July 2016 - September 2016 (Data as of Jan 06, 2017)

## **Program Activity**

Measure	Actual	1 Yr Ago	Variance %	
Unique Clients	737	686	7%	
Admits	230	197	17%	•
Discharges	314	181	73%	•

# Data Submitted to DMHAS by Month Submitted Month Submitted





<sup>\*</sup> State Avg based on 16 Active Pre-trial Intervention Programs Programs