Reporting Period: July 2016 - September 2016 (Data as of Jan 06, 2017)

Provider Activity





Clients by Level of Care

Program Type	Level of Care Type	#	%
Mental Health	1		
	Outpatient	438	100.0%

Consumer Satisfaction Survey (Based on 60 FY16 Surveys)



Client Demographics

Age	#	%	State Avg	Gender	#	%	State Avg
18-25	2	0%	▼ 12%	Female	281	64%	42 %
26-34	28	6%	▼ 22%	Male 📙 📗	157	36%	▼ 58%
35-44	49	11%	19%	Transgender			0%
45-54	86	20%	23%				
55-64	156	36%	18%				
65+	117	27%	▲ 6%	Race	#	%	State Avg
				White/Caucasian	375	86%	▲ 65%
Ethnicity	#	%	State Avg	Black/African American	33	8%	16%
Non-Hispanic	417	95%	▲ 75%	Other	26	6%	13%
Hispanic-Other	21	5%	7%	Am. Indian/Native Alaskan	4	1%	1%
Hispanic-Cuban			0%	Asian			1%
Hispanic-Mexican			1%	Multiple Races			1%
				Hawaiian/Other Pacific Islander			0%
Hisp-Puerto Rican			▼ 12%	Unknown			3%
Unknown			6%	•			
	Unique (Clients	State Avg	▲ > 10% Over State Avg	> 10% U	inder S	tate Avg

326 Washington St. OP 401-210

Backus Hospital

Mental Health - Outpatient - Standard Outpatient


Connecticut Dept of Mental Health and Addiction Services Program Quality Dashboard

Reporting Period: July 2016 - September 2016 (Data as of Jan 06, 2017)

Program Activity

Measure	Actual	1 Yr Ago	Variance %	
Unique Clients	350	415	-16%	•
Admits	1	14	-93%	•
Discharges	15	27	-44%	•
Service Hours	910	884	3%	

Data Submission Quality

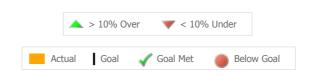


Data Submitted to DMHAS by Month

	Jul Aug	Sep	% Months Submitted	LI
Admissions			33%	
Discharges			100%	
Services			100%	
	1 or more Record	ds Sub	omitted to DMHAS	

Discharge Outcomes





^{*} State Avg based on 94 Active Standard Outpatient Programs

MH OP-1st Initiatives401-210X

Backus Hospital

Mental Health - Outpatient - Standard Outpatient

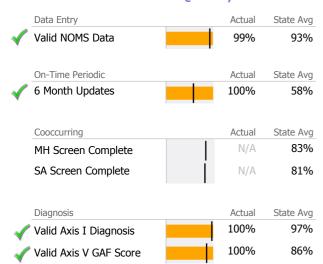
Connecticut Dept of Mental Health and Addiction Services Program Quality Dashboard

Reporting Period: July 2016 - September 2016 (Data as of Jan 06, 2017)

Program Activity

Measure	Actual	1 Yr Ago	Variance %	
Unique Clients	89	114	-22%	•
Admits	-	12	-100%	•
Discharges	14	15	-7%	
Service Hours	314	397	-21%	•

Data Submission Quality

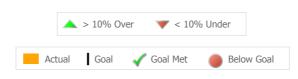


Data Submitted to DMHAS by Month

Admissions		
		0%
Discharges		100%
Services		100%

Discharge Outcomes





^{*} State Avg based on 94 Active Standard Outpatient Programs