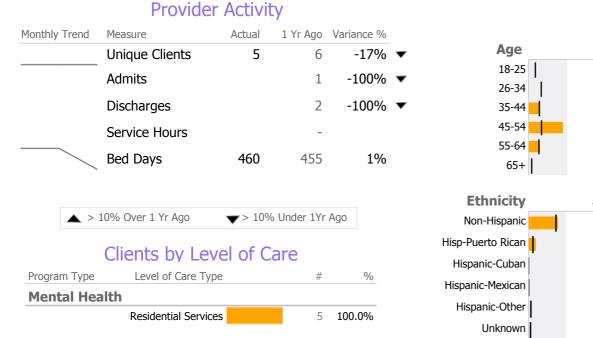
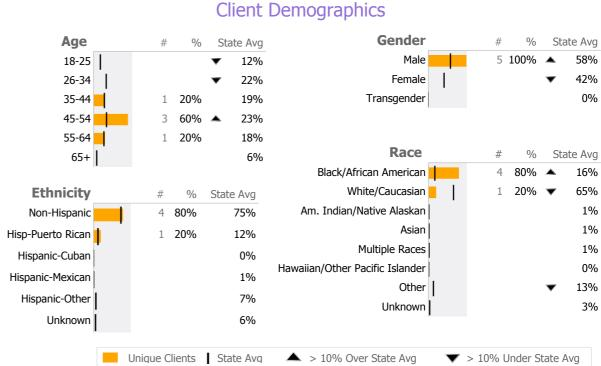
Applied Behavioral Rehab Research Institute Inc

Bridgeport, CT

Connecticut Dept of Mental Health and Addiction Services Provider Quality Dashboard

Reporting Period: July 2016 - September 2016 (Data as of Jan 06, 2017)





Survey Data Not Available

Homes for the Brave 134-250

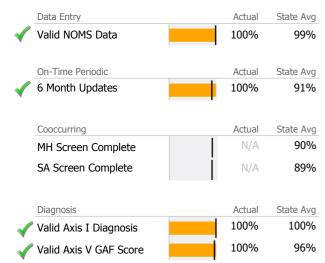
Applied Behavioral Rehab Research Institute Inc Mental Health - Residential Services - Supervised Apartments Connecticut Dept of Mental Health and Addiction Services Program Quality Dashboard

Reporting Period: July 2016 - September 2016 (Data as of Jan 06, 2017)

Program Activity

Measure	Actual	1 Yr Ago	Variance %	
Unique Clients	5	6	-17%	•
Admits	-	1	-100%	•
Discharges	-	2	-100%	•
Bed Days	460	455	1%	

Data Submission Quality



Data Submitted to DMHAS by Month

	Jui	Aug	Sep	% Months Submitted
Admissions				0%
Discharges				0%
	1 or r	nore Reco	ords Subi	mitted to DMHAS

Discharge Outcomes

		Actual % vs Goal %	Actual	Actual %	Goal %	State Avg	Actual vs Goal
	Treatment Completed Successfully		N/A	N/A	60%	73%	N/A
		Actual % vs Goal %	Actual	Actual %	Goal %	State Avg	Actual vs Goal
	Follow-up within 30 Days of Discharge		N/A	N/A	90%	81%	N/A
	Recovery						
	National Recovery Measures (NOMS)	Actual % vs Goal %	Actual	Actual %	Goal %	State Avg	Actual vs Goal
\checkmark	Social Support		5	100%	60%	85%	40%
√	Stable Living Situation	•	5	100%	95%	97%	5%
	Employed		0	0%	25%	7%	-25%
	Improved/Maintained Axis V GAF Score	·	0	0%	95%	66%	-95% 🔻
	Bed Utilization						
	12 Months Trend	Beds Avg LOS	Turnover	Actual %	Goal %	State Avg	Actual vs Goal
1	Avg Utilization Rate	5 311 days	1.0	100%	90%	91%	10%
	< 90% 90-110%	>110%					



^{*} State Avg based on 74 Active Supervised Apartments Programs