Yale University-Behavioral Health

New Haven, CT

Connecticut Dept of Mental Health and Addiction Services Provider Quality Dashboard

Reporting Period: July 2016 - June 2017 (Data as of Sep 13, 2017)

Provider Activity





Clients by Level of Care

Program Type	Level of Care Type	#	%	
Mental Health				
	Outpatient	327	100.0%	

Consumer Satisfaction Survey (Based on 114 FY16 Surveys)



Client Demographics

Age	÷	# %		State Avg	Gender	#	%	State Avg	
18-25	2	3 7 %		14%	Female 📕	174	53%	40 %	
26-34	4	5 14%)	24%	Male 📒	153	47%	▼ 60%	
35-44	6	1 19%	,	20%	Transgender			0%	
45-54	7	1 22%)	22%					
55-64	7	4 23%)	16%					
65+	5	2 16%	•	5%	Race	#	%	State Avg	
					White/Caucasian	207	63%	65%	
Ethnicity	#	%	St	ate Avg	Black/African American 📘	72	22%	16%	
Non-Hispanic	297	91%	_	74%	Other	28	9%	13%	
Hispanic-Other	17	5%		7%	Asian	7	2%	1%	
Unknown	8	2%		6%	Multiple Races	7	2%	1%	
Hisp-Puerto Rican	5	2%	•	13%	Unknown	5	2%	3%	
·		270	*		Am. Indian/Native Alaskan	1	0%	1%	
Hispanic-Cuban				0%	Hawaiian/Other Pacific Islander			0%	
Hispanic-Mexican				1%	'				
,									
I	Unique	Clients	9	State Avg ▲ > 10% Over State Avg ▼ > 10% Under State					

Outpatient Services 917-210

Yale University-Behavioral Health

Mental Health - Outpatient - Standard Outpatient

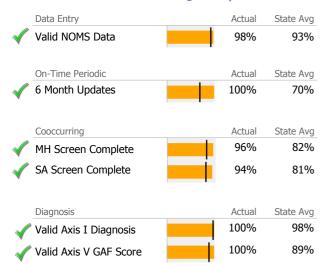
Connecticut Dept of Mental Health and Addiction Services Program Quality Dashboard

Reporting Period: July 2016 - June 2017 (Data as of Sep 13, 2017)

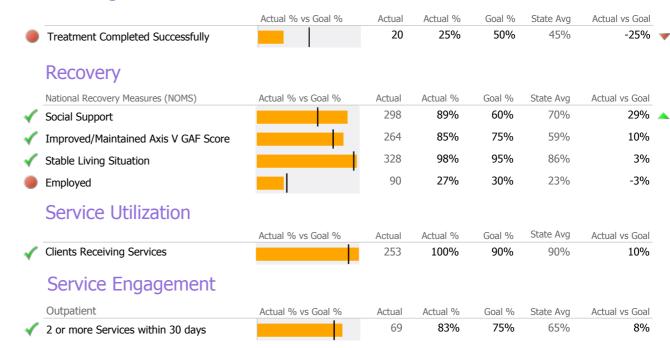
Program Activity

Measure	Actual	1 Yr Ago	Variance %
Unique Clients	327	328	0%
Admits	84	77	9%
Discharges	80	82	-2%
Service Hours	2,403	2,282	5%

Data Submission Quality

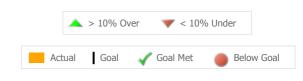


Discharge Outcomes



Data Submitted to DMHAS by Month

Data	Jul	Aug	Sep	Oct	Nov	Dec	Jan	Feb	Mar	Apr	May	Jun	% Months Submitted
Admissions													100%
Discharges													100%
Services													100%
	1 or mo	ore Record	ds Subr	nitted to	DMHAS	5							



^{*} State Avg based on 92 Active Standard Outpatient Programs