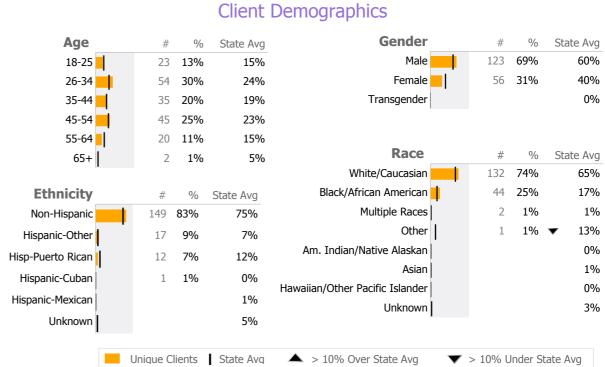
Yale-New Haven Hospital

New Haven, CT

Connecticut Dept of Mental Health and Addiction Services
Provider Quality Dashboard

Reporting Period: July 2015 - March 2016 (Data as of Jun 15, 2016)





Survey Data Not Available

Respite Bed Program

Yale-New Haven Hospital

Mental Health - Crisis Services - Respite Bed

Connecticut Dept of Mental Health and Addiction Services Program Quality Dashboard

Reporting Period: July 2015 - March 2016 (Data as of Jun 15, 2016)

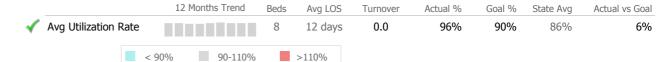
Program Activity

Measure	Actual	1 Yr Ago	Variance %
Unique Clients	179	172	4%
Admits	202	178	13% 🔺
Discharges	202	180	12% 🔺
Bed Days	2,120	2,040	4%

Discharge Outcomes

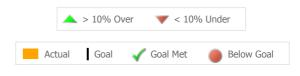


Bed Utilization



Data Submitted to DMHAS by Month

	Jul	Aug	Sep	Oct	Nov	Dec	Jan	Feb	Mar	% Months Submitted
Admissions										100%
Discharges										100%
1 or more Records Submitted to DMHAS										



^{*} State Avg based on 9 Active Respite Bed Programs

YNHH - Continuing Care Clinic - OP

Yale-New Haven Hospital

Mental Health - Outpatient - Standard Outpatient

Connecticut Dept of Mental Health and Addiction Services Program Quality Dashboard

Reporting Period: July 2015 - March 2016 (Data as of Jun 15, 2016)

Program Activity

Measure	Actual	I II Ago	Variance %
Unique Clients	0		
Admits	-	-	
Discharges	-	-	
Service Hours	_	_	

Data Submission Quality

Data Entry	Actual	State Avg
Valid NOMS Data	N/A	92%
On-Time Periodic	Actual	State Avg
6 Month Updates	N/A	62%
Cooccurring	Actual	State Avg
MH Screen Complete	N/A	77%
SA Screen Complete	N/A	74%

Discharge Outcomes

	Actual % vs Goal %	Actual	Actual %	Goal %	State Avg	Actual vs Goal	
Treatment Completed Successfully		N/A	N/A	50%	42%	N/A	
Recovery							
National Recovery Measures (NOMS)	Actual % vs Goal %	Actual	Actual %	Goal %	State Avg	Actual vs Goal	
Employed		N/A	N/A	30%	21%	-30%	_
Improved/Maintained Axis V GAF Score		N/A	N/A	75%	52%	-75%	
Social Support		N/A	N/A	60%	69%	-60%	_
Stable Living Situation		N/A	N/A	95%	86%	-95%	V
Service Utilization							
	Actual % vs Goal %	Actual	Actual %	Goal %	State Avg	Actual vs Goal	
Clients Receiving Services		N/A	N/A	90%	84%	N/A	_

Data Submitted to DMHAS by Month
Jul Aug Sep Oct Nov Dec Jan Feb Mar % Months Submitted Admissions 0% Discharges 0% 1 or more Records Submitted to DMHAS



^{*} State Avg based on 93 Active Standard Outpatient Programs