Stafford Family Services

Stafford, CT

Connecticut Dept of Mental Health and Addiction Services Provider Quality Dashboard

Reporting Period: July 2015 - March 2016 (Data as of Jun 15, 2016)

Provider Activity



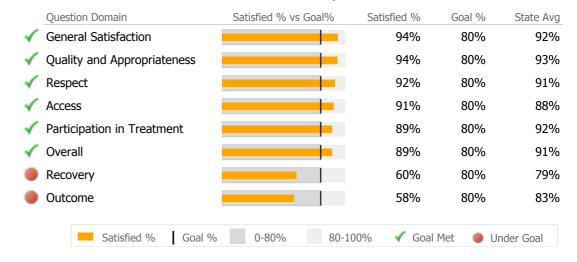


Clients by Level of Care

Program Type	#	%	
Addiction			
	Outpatient	83	100.0%

Consumer Satisfaction Survey (Ba

(Based on 65 FY15 Surveys)



Client Demographics

Age		# 0	% State	Avg	Gender	#	%	State	e Avg
18-25		13 16 9	%	15%	Male	46	55%		60%
26-34	1	18 229	6	24%	Female	37	45%		40%
35-44		18 229	6	19%	Transgender				0%
45-54	1	18 229	6	23%					
55-64		11 139	6	15%	_				
65+		4 59	6	5%	Race	#	%	State	e Avg
					White/Caucasian	77	93%	_	65%
Ethnicity		# %	State A	Avg	Asian	2	2%		1%
Non-Hispanic	8	1 98%	A 7!	5%	Other	2	2%	•	13%
Hisp-Puerto Rican	·	1 1%	v 12	2%	Black/African American	1	1%	•	17%
Unknown		1 1%	, !	5%	Multiple Races	1	1%		1%
Hispanic-Cuban			(0%	Am. Indian/Native Alaskan				0%
					Hawaiian/Other Pacific Islander				0%
Hispanic-Mexican			-	1%	Unknown				3%
Hispanic-Other			-	7%	,				
I	Unique	e Clients	State	Avg	▲ > 10% Over State Avg	> 10% U	Inder S	tate Av	g

Substance Abuse Outpt. 947200

Stafford Family Services

Addiction - Outpatient - Standard Outpatient

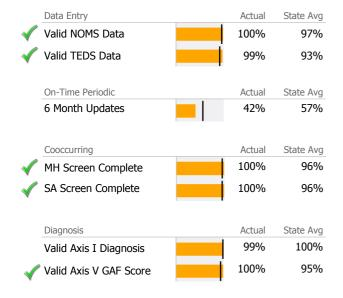
Connecticut Dept of Mental Health and Addiction Services Program Quality Dashboard

Reporting Period: July 2015 - March 2016 (Data as of Jun 15, 2016)

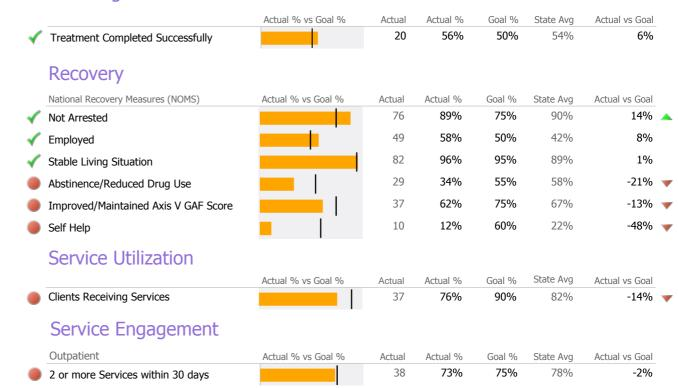
Program Activity

Measure	Actual	1 Yr Ago	Variance %	
Unique Clients	83	81	2%	
Admits	52	39	33%	•
Discharges	36	36	0%	
Service Hours	635	1.131	-44%	•

Data Submission Quality

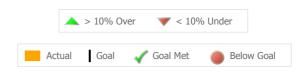


Discharge Outcomes





Data	Ju	Jul	Aug	Sep			OV	Dec	Jan	Feb	Mar	% Months Submitted
Admissions												100%
Discharges												100%
Services												89%
	1	or m	ore Reco	rds Sul	omitted	to DM	HAS					



^{*} State Avg based on 115 Active Standard Outpatient Programs