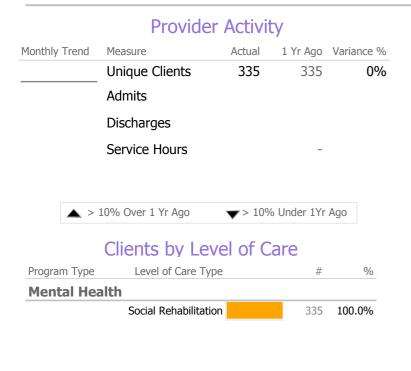
Reporting Period: July 2015 - March 2016 (Data as of Jun 15, 2016)



Consumer Satisfaction Survey (Based on 89 FY15 Surveys) Goal % Question Domain Satisfied % vs Goal% Satisfied % State Avg Participation in Treatment 88% 80% 92% \checkmark **General Satisfaction** 88% 80% 92% Outcome 80% 83% 83% Quality and Appropriateness 82% 80% 93% Overall 82% 80% 91% Respect 80% 91% 81% 80% 79% Recovery 75% Access 71% 80% 88% Goal % 80-100% Satisfied % 0-80% 🗸 Goal Met Under Goal

Client Demographics

Age	#	%	State Avg	Gender	#	%	Sta	te Avg
18-25	14	4%	▼ 15%	Male Male	332	99%		60%
26-34	58	17%	24%	Female	3	1%	▼	40%
35-44	74	22%	19%	Transgender				0%
45-54	110	33%	23%					
55-64 📕	69	21%	15%					
65+	10	3%	5%	Race	#	%	Sta	te Avg
				Black/African American 📙	122	36%		17%
Ethnicity	#	%	State Avg	White/Caucasian 📒 📗	110	33%	▼	65%
Non-Hispanic	204	61%	▼ 75%	Other 📙	96	29%		13%
Hispanic-Other	85	25%	▲ 7%	Asian	4	1%		1%
Hisp-Puerto Rican	30	9%	12%	Am. Indian/Native Alaskan	3	1%		0%
Hispanic-Mexican	13	4%	1%	Multiple Races				1%
				Hawaiian/Other Pacific Islander				0%
Hispanic-Cuban	2	1%	0%	Unknown				3%
Unknown	1	0%	5%					
-	Unique C	lients	State Avg	▲ > 10% Over State Avg ▼	> 10% L	Inder S	tate A	vg

Shelter for the Homeless Inc. Mental Health - Social Rehabilitation - Social Rehabilitation Connecticut Dept of Mental Health and Addiction Services Program Quality Dashboard

Reporting Period: July 2015 - March 2016 (Data as of Jun 15, 2016)

Program Activity

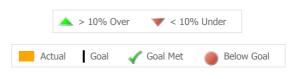
Measure	Actual	1 Yr Ago	Variance %
Unique Clients	335	335	0%
Admits	-	-	
Discharges	-	-	
Service Hours	-	-	
Social Rehab/PHP/IOP Days	0	0	

Service Utilization

%		Actual % vs Goal %	Actual	Actual %	Goal %	State Avg	Actual vs Goal	
1%	Clients Receiving Services		0	0%	90%	68%	N/A	•

Data Submitted to DMHAS by Month

		Jul	Aug	Sep	Oct	Nov	Dec	Jan	Feb	Mar	% Months Submitted
Admission	IS										0%
Discharge	s										0%
Services											0%
		1 or me	ore Recor	ds Subi	nitted to	DMHAS					



* State Avg based on 39 Active Social Rehabilitation Programs

Rapid Re-Housing Program - 250

Shelter for the Homeless Inc. Mental Health - Case Management - Supportive Housing – Scattered Site Connecticut Dept of Mental Health and Addiction Services

Program Quality Dashboard

Reporting Period: July 2015 - March 2016 (Data as of Jun 15, 2016)

Program Activity

Measure	Actual	1 Yr Ago	Variance %
Unique Clients	0		
Admits	-	-	
Discharges	-	-	
Service Hours	-	-	

Recovery

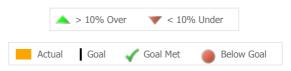
National Recovery Measures (NOMS)	Actual % vs Goal %	Actual	Actual %	Goal %	State Avg	Actual vs Goal	
Stable Living Situation		N/A	N/A	85%	80%	-85%	-
Service Utilization							
	Actual % vs Goal %	Actual	Actual %	Goal %	State Avg	Actual vs Goal	
Clients Receiving Services		N/A	N/A	90%	94%	N/A	-

Data Submission Quality

Data Entry	Actual	State Avg
Valid NOMS Data	N/A	98%
On-Time Periodic	Actual	State Avg
6 Month Updates	N/A	81%

Data Submitted to DMHAS by Month

		Jul	Aug	Sep	Oct	Nov	Dec	Jan	Feb	Mar	% Months Submitted
Admission	IS										0%
Discharge	S										0%
		1 or mo	ore Recor	ds Subn	nitted to	DMHAS					



* State Avg based on 71 Active Supportive Housing – Scattered Site Programs