#### **Office of Forensic Evaluation**

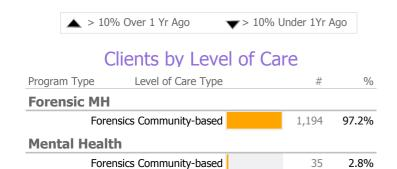
Middletown, CT

Connecticut Dept of Mental Health and Addiction Services Provider Quality Dashboard

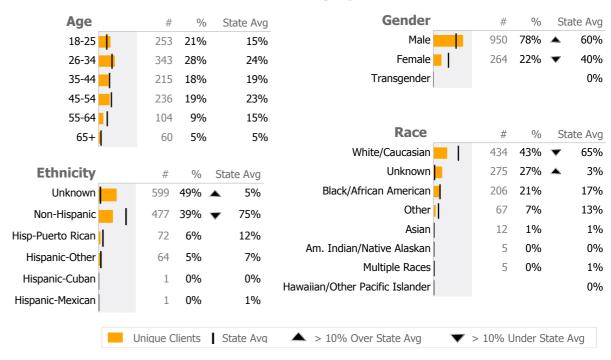
Reporting Period: July 2015 - March 2016 (Data as of Jun 15, 2016)

# **Provider Activity**

Monthly Trend	Measure	Actual	1 Yr Ago	Variance %
	Unique Clients	1,214	1,171	4%
\\\\\\\\\\\\\\\\\\\\\\\\\\\\\\\\\\\\\\	Admits	850	817	4%
$\nearrow$	Discharges	831	779	7%
	Service Hours		-	



# **Client Demographics**



Survey Data Not Available

### **OFE - Bridgeport**

Office of Forensic Evaluation

Forensic MH - Forensics Community-based - Office of Forensic Evaluation

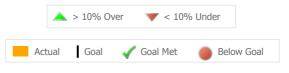
Connecticut Dept of Mental Health and Addiction Services
Program Quality Dashboard

Reporting Period: July 2015 - March 2016 (Data as of Jun 15, 2016)

# **Program Activity**

Measure	Actual	1 Yr Ago	Variance %
Unique Clients	247	245	1%
Admits	236	237	0%
Discharges	239	220	9%

	Jul	Aug	Sep	Oct	Nov	Dec	Jan	Feb	Mar	% Months Submitted
Admissions										100%
Discharges										100%
	1 or mo	ore Recor	ds Subr	mitted to	DMHAS	5				



<sup>\*</sup> State Avg based on 7 Active Office of Forensic Evaluation Programs

### **OFE - Bridgeport2**

Office of Forensic Evaluation

Mental Health - Forensics Community-based - Office of Forensic Evaluation

Connecticut Dept of Mental Health and Addiction Services Program Quality Dashboard

Reporting Period: July 2015 - March 2016 (Data as of Jun 15, 2016)

# **Program Activity**

Measure	Actual	1 Yr Ago	Variance %	
Unique Clients	1	2	-50%	•
Admits	1	2	-50%	•
Discharges	1	2	-50%	•

Admissions
Discharges

Data Submitted to DMHAS by Month
Jul Aug Sep Oct Nov Dec Jan Feb Mar % Months Submitted

1 or more Records Submitted to DMHAS



<sup>\*</sup> State Avg based on 0 Active Office of Forensic Evaluation Programs

### **OFE - Bridgeport3**

Office of Forensic Evaluation

Mental Health - Forensics Community-based - Office of Forensic Evaluation

Connecticut Dept of Mental Health and Addiction Services Program Quality Dashboard

Reporting Period: July 2015 - March 2016 (Data as of Jun 15, 2016)

# **Program Activity**

Measure	Actual	1 Yr Ago	Variance %	
Unique Clients	0	1		•
Admits	-	1	-100%	•
Discharges	-	1	-100%	•

Data Submitted to DMHAS by Month

Jul Aug Sep Oct Nov Dec Jan Feb Mar % Months Submitted

Admissions 0%
Discharges 0%



<sup>\*</sup> State Avg based on 0 Active Office of Forensic Evaluation Programs

### **OFE - Central Ops**

Office of Forensic Evaluation

Forensic MH - Forensics Community-based - Office of Forensic Evaluation

Connecticut Dept of Mental Health and Addiction Services
Program Quality Dashboard

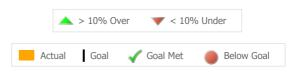
Reporting Period: July 2015 - March 2016 (Data as of Jun 15, 2016)

# **Program Activity**

Measure	Actual	1 Yr Ago	Variance %	
Unique Clients	2	3	-33%	•
Admits	-	1	-100%	•
Discharges	-	1	-100%	•

# Data Submitted to DMHAS by Month Jul Aug Sep Oct Nov Dec Jan Feb Mar % Months Submitted

Admissions 0% Discharges 0%



<sup>\*</sup> State Avg based on 7 Active Office of Forensic Evaluation Programs

### **OFE - Central Ops 3**

Office of Forensic Evaluation

Mental Health - Forensics Community-based - Office of Forensic Evaluation

Connecticut Dept of Mental Health and Addiction Services Program Quality Dashboard

Reporting Period: July 2015 - March 2016 (Data as of Jun 15, 2016)

# **Program Activity**

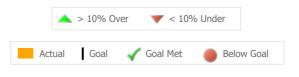
Measure	Actual	1 Yr Ago	Variance %
Unique Clients	0		
Admits	-	-	
Discharges	-	-	

Data Submitted to DMHAS by Month Sep Oct Nov Dec Jan Feb Mar % Months Submitted Admissions

0%

0%

Discharges



<sup>\*</sup> State Avg based on 0 Active Office of Forensic Evaluation Programs

### **OFE - Central Ops2**

Office of Forensic Evaluation

Mental Health - Forensics Community-based - Office of Forensic Evaluation

Connecticut Dept of Mental Health and Addiction Services Program Quality Dashboard

Reporting Period: July 2015 - March 2016 (Data as of Jun 15, 2016)

# **Program Activity**

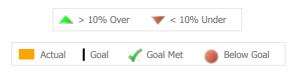
Measure	Actual	1 Yr Ago	Variance %
Unique Clients	0		
Admits	-	-	
Discharges	-	-	

Data Submitted to DMHAS by Month
Jul Aug Sep Oct Nov Dec Jan Feb Mar % Months Submitted

Admissions

O%

Discharges



<sup>\*</sup> State Avg based on 0 Active Office of Forensic Evaluation Programs

#### **OFE - Hartford**

Office of Forensic Evaluation

Forensic MH - Forensics Community-based - Office of Forensic Evaluation

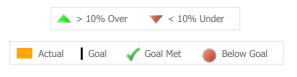
Connecticut Dept of Mental Health and Addiction Services Program Quality Dashboard

Reporting Period: July 2015 - March 2016 (Data as of Jun 15, 2016)

# **Program Activity**

Measure	Actual	1 Yr Ago	Variance %
Unique Clients	346	344	1%
Admits	257	248	4%
Discharges	255	235	9%

Data	Jubii	IILLEU	LU	וויוט		Dy i	1011			
	Jul	Aug	Sep	Oct	Nov	Dec	Jan	Feb	Mar	% Months Submitted
Admissions										100%
Discharges										100%
	1 or m	nore Recor	ds Sub	omitted t	o DMHA	NS.				



<sup>\*</sup> State Avg based on 7 Active Office of Forensic Evaluation Programs

#### **OFE - Hartford2**

Office of Forensic Evaluation

Mental Health - Forensics Community-based - Office of Forensic Evaluation


Connecticut Dept of Mental Health and Addiction Services Program Quality Dashboard

Reporting Period: July 2015 - March 2016 (Data as of Jun 15, 2016)

# **Program Activity**

Measure	Actual	1 Yr Ago	Variance %	
Unique Clients	29	13	123%	•
Admits	27	14	93%	•
Discharges	25	10	150%	•

Data	Subili	ILLEU	ιU	וויוט	IAS	Dy I	'IOIIL	11		
	Jul	Aug	Sep	Oct	Nov	Dec	Jan	Feb	Mar	% Months Submitted
Admissions										100%
Discharges										100%
	1 or mo	ore Record	ds Sub	mitted t	o DMHA	S				



<sup>\*</sup> State Avg based on 0 Active Office of Forensic Evaluation Programs

#### **OFE - Hartford3**

Office of Forensic Evaluation

Mental Health - Forensics Community-based - Office of Forensic Evaluation

Connecticut Dept of Mental Health and Addiction Services
Program Quality Dashboard

Reporting Period: July 2015 - March 2016 (Data as of Jun 15, 2016)

# **Program Activity**

Measure	Actual	1 Yr Ago	Variance %	
Unique Clients	5	1	400%	•
Admits	5	1	400%	•
Discharges	3	1	200%	•





<sup>\*</sup> State Avg based on 0 Active Office of Forensic Evaluation Programs

### **OFE - New Haven**

Office of Forensic Evaluation

Forensic MH - Forensics Community-based - Office of Forensic Evaluation

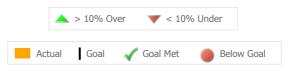
# Connecticut Dept of Mental Health and Addiction Services Program Quality Dashboard

Reporting Period: July 2015 - March 2016 (Data as of Jun 15, 2016)

# **Program Activity**

Measure	Actual	1 Yr Ago	Variance %	
Unique Clients	502	527	-5%	
Admits	149	189	-21%	•
Discharges	135	179	-25%	•

Data	Jubili	ILLEU	ιU	וויוט		Dy I	יו וטוי	UII		
	Jul	Aug	Sep	Oct	Nov	Dec			Mar	% Months Submitted
Admissions										100%
Discharges										100%
	1 or mo	ore Record	s Sub	mitted t	o DMHA	S				



<sup>\*</sup> State Avg based on 7 Active Office of Forensic Evaluation Programs

### **OFE - New Haven2**

Office of Forensic Evaluation

Mental Health - Forensics Community-based - Office of Forensic Evaluation

Connecticut Dept of Mental Health and Addiction Services Program Quality Dashboard

Reporting Period: July 2015 - March 2016 (Data as of Jun 15, 2016)

# **Program Activity**

Measure	Actual	1 Yr Ago	Variance %	
Unique Clients	1	2	-50%	•
Admits	1	2	-50%	•
Discharges	1	2	-50%	•





<sup>\*</sup> State Avg based on 0 Active Office of Forensic Evaluation Programs

### **OFE - New Haven3**

Office of Forensic Evaluation

Mental Health - Forensics Community-based - Office of Forensic Evaluation

Connecticut Dept of Mental Health and Addiction Services Program Quality Dashboard

Reporting Period: July 2015 - March 2016 (Data as of Jun 15, 2016)

# **Program Activity**


Measure	Actual	1 Yr Ago	Variance %
Unique Clients	0		
Admits	-	-	
Discharges	-	-	

Data Submitted to DMHAS by Month
Jul Aug Sep Oct Nov Dec Jan Feb Mar % Months Submitted

Admissions

O%

Discharges



<sup>\*</sup> State Avg based on 0 Active Office of Forensic Evaluation Programs

### **OFE - Norwich**

Office of Forensic Evaluation

Forensic MH - Forensics Community-based - Office of Forensic Evaluation

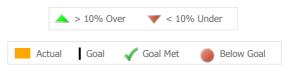
# Connecticut Dept of Mental Health and Addiction Services Program Quality Dashboard

Reporting Period: July 2015 - March 2016 (Data as of Jun 15, 2016)

# **Program Activity**

Measure	Actual	1 Yr Ago	Variance %	
Unique Clients	177	137	29%	•
Admits	173	121	43%	•
Discharges	171	127	35%	•

Data	Jubili	ILLEU	LU	וויוט		Dy i	1011	LI I		
	Jul	Aug	Sep	Oct	Nov	Dec	Jan	Feb	Mar	% Months Submitted
Admissions										100%
Discharges										100%
	1 or mo	ore Record	ds Sub	mitted t	O DMHA	\S				



<sup>\*</sup> State Avg based on 7 Active Office of Forensic Evaluation Programs

### **OFE - Norwich 2**

Office of Forensic Evaluation

Mental Health - Forensics Community-based - Office of Forensic Evaluation

Connecticut Dept of Mental Health and Addiction Services Program Quality Dashboard

Reporting Period: July 2015 - March 2016 (Data as of Jun 15, 2016)

# **Program Activity**

Measure	Actual	1 Yr Ago	Variance %
Unique Clients	1	1	0%
Admits	1	1	0%
Discharges	1	1	0%





<sup>\*</sup> State Avg based on 0 Active Office of Forensic Evaluation Programs

### **OFE - Norwich 3**

Office of Forensic Evaluation

Mental Health - Forensics Community-based - Office of Forensic Evaluation

Connecticut Dept of Mental Health and Addiction Services Program Quality Dashboard

Reporting Period: July 2015 - March 2016 (Data as of Jun 15, 2016)

# **Program Activity**


Measure	Actual	1 Yr Ago	Variance %
Unique Clients	0		
Admits	-	-	
Discharges	-	-	

Data Submitted to DMHAS by Month
Jul Aug Sep Oct Nov Dec Jan Feb Mar % Months Submitted

Admissions

O%

Discharges



<sup>\*</sup> State Avg based on 0 Active Office of Forensic Evaluation Programs