#### **Mercy Housing and Shelter Corporation**

Hartford, CT

Connecticut Dept of Mental Health and Addiction Services Provider Quality Dashboard

Reporting Period: July 2015 - March 2016 (Data as of Jun 15, 2016)

# **Provider Activity**

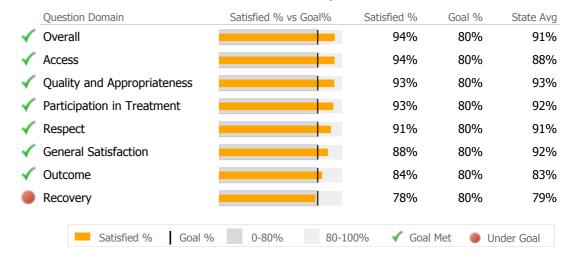




#### Clients by Level of Care

Program Type	Level of Care Type	#	%
Mental Health	1		
	Case Management	155	48.1%
	Other	55	17.1%
	Crisis Services	44	13.7%
	Residential Services	16	5.0%
Addiction			
	Residential Services	51	15.8%
	Other	1	0.3%

## Consumer Satisfaction Survey (Based on 128 FY15 Surveys)



#### Client Demographics

Age	#	%	State Avg	Gender	#	%	State Avg
18-25	15	5%	15%	Male	171	54%	60%
26-34	47	15%	24%	Female	144	46%	40%
35-44	66	21%	19%	Transgender			0%
45-54	109	35%	<b>▲</b> 23%				
55-64	65	21%	15%				
65+	13	4%	5%	Race	#	%	State Avg
				Black/African American	163	52%	<b>▲</b> 17%
<b>Ethnicity</b>	#	%	State Avg	White/Caucasian	108	34%	<b>▼</b> 65%
Non-Hispanic	237	75%	75%	Other	39	12%	13%
Hisp-Puerto Rican	61	19%	12%	Asian	4	1%	1%
Hispanic-Other	16	5%	7%	Hawaiian/Other Pacific Islander	1	0%	0%
Unknown	1	0%	5%	Am. Indian/Native Alaskan			0%
	_	0 70		Multiple Races			1%
Hispanic-Cuban			0%	Unknown			3%
Hispanic-Mexican			1%				
	Unique (	Clients	State Avg	▲ > 10% Over State Avg	▼ > 10% l	Jnder S	tate Avg

#### **BOS 193 Units Middletown**

Mercy Housing and Shelter Corporation

Mental Health - Case Management - Supportive Housing - Scattered Site

Connecticut Dept of Mental Health and Addiction Services
Program Quality Dashboard

90%

94%

10%

Reporting Period: July 2015 - March 2016 (Data as of Jun 15, 2016)

100%

# **Program Activity**

Measure	Actual	1 Yr Ago	Variance %
Unique Clients	15		
Admits	10	-	
Discharges	1	-	
Service Hours	477	_	

# Recovery

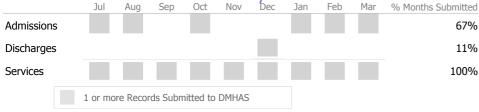
Clients Receiving Services

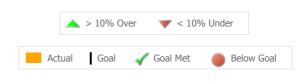
National Recovery Measures (NOMS)	Actual % vs Goal %	Actual	Actual %	Goal %	State Avg	Actual vs Goal	
Stable Living Situation		10	67%	85%	80%	-18%	
Service Utilization							
	Actual % vs Goal %	Actual	Actual %	Goal %	State Avg	Actual vs Goal	

14

## **Data Submission Quality**

Data Entry	Actual	State Avg
Valid NOMS Data	99%	98%
On-Time Periodic	Actual	State Avg
6 Month Updates	100%	81%





<sup>\*</sup> State Avg based on 71 Active Supportive Housing – Scattered Site Programs

#### **Community Respite 615201**

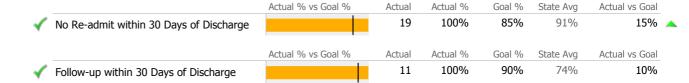
Mercy Housing and Shelter Corporation Mental Health - Crisis Services - Respite Bed Connecticut Dept of Mental Health and Addiction Services Program Quality Dashboard

Reporting Period: July 2015 - March 2016 (Data as of Jun 15, 2016)

# **Program Activity**

Measure	Actual	1 Yr Ago	Variance %	
Unique Clients	24	27	-11%	$\blacksquare$
Admits	19	22	-14%	•
Discharges	19	23	-17%	•
Bed Days	1,488	1,273	17%	•

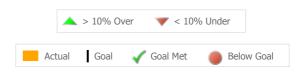
# **Discharge Outcomes**



#### **Bed Utilization**



	Jul	Aug	Sep	Oct	Nov	Dec	Jan	Feb	Mar	% Months Submitted
Admissions										100%
Discharges										100%
	1 or mo	re Recor	ds Subn	nitted to	DMHAS					



<sup>\*</sup> State Avg based on 9 Active Respite Bed Programs

#### **Crisis Respite 615202**

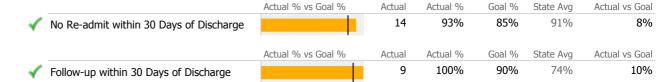
Mercy Housing and Shelter Corporation Mental Health - Crisis Services - Respite Bed Connecticut Dept of Mental Health and Addiction Services Program Quality Dashboard

Reporting Period: July 2015 - March 2016 (Data as of Jun 15, 2016)

# **Program Activity**

Measure	Actual	1 Yr Ago	Variance %	
Unique Clients	20	18	11%	•
Admits	17	17	0%	
Discharges	15	16	-6%	
Bed Days	729	555	31%	•

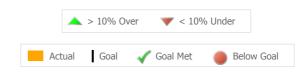
# **Discharge Outcomes**



#### **Bed Utilization**



	Jı	ul	Aug	Sep	Oct	Nov	Dec	Jan	Feb	Mar	% Months Submitted
Admissions	5										89%
Discharges	5										89%
	1 or	mor	e Record	s Submi	tted to [	OMHAS					



<sup>\*</sup> State Avg based on 9 Active Respite Bed Programs

#### **Hartford Supportive Housing 9**

Mercy Housing and Shelter Corporation

Mental Health - Case Management - Supportive Housing - Scattered Site

Connecticut Dept of Mental Health and Addiction Services Program Quality Dashboard

Goal %

State Avg

Actual vs Goal

Reporting Period: July 2015 - March 2016 (Data as of Jun 15, 2016)

Actual %

Actual

# **Program Activity**

Measure	Actual	1 Yr Ago	Variance %
Unique Clients	11	10	10%
Admits	1	9	-89% ▼
Discharges	1	-	
Service Hours	359	328	9%

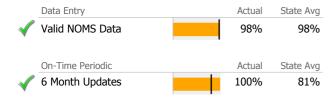
# Recovery

National Recovery Measures (NOMS)

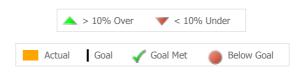
Stable Living Situation		10	91%	85%	80%	6%
Service Utilization						
	Actual % vs Goal %	Actual	Actual %	Goal %	State Avg	Actual vs Goal
✓ Clients Receiving Services		10	100%	90%	94%	10%

Actual % vs Goal %

## **Data Submission Quality**







<sup>\*</sup> State Avg based on 71 Active Supportive Housing – Scattered Site Programs

#### **Homeless Outreach 615294**

Mercy Housing and Shelter Corporation

Mental Health - Case Management - Outreach & Engagement

Connecticut Dept of Mental Health and Addiction Services Program Quality Dashboard

Reporting Period: July 2015 - March 2016 (Data as of Jun 15, 2016)

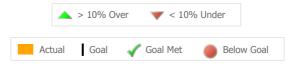
# **Program Activity**

Measure	Actual	1 Yr Ago	Variance %	
Unique Clients	70	55	27%	•
Admits	51	35	46%	•
Discharges	53	35	51%	•
Service Hours	316	299	6%	

## Service Engagement



	Jul	Aug	Sep	Oct	Nov	Dec	Jan	Feb	Mar	% Months Submitted
Admissions										100%
Discharges										100%
Services										100%
	1 or mo	ore Recor	ds Subn	nitted to	DMHAS					



<sup>\*</sup> State Avg based on 38 Active Outreach & Engagement Programs

#### Mercy House 903832

Mercy Housing and Shelter Corporation

Addiction - Residential Services - AIDS Residential

# Connecticut Dept of Mental Health and Addiction Services Program Quality Dashboard

Reporting Period: July 2015 - March 2016 (Data as of Jun 15, 2016)

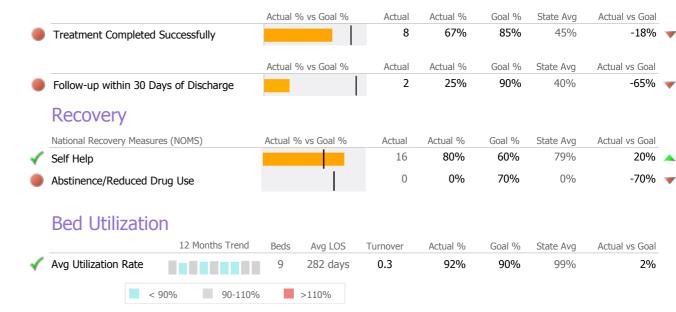
# **Program Activity**

Measure	Actual	1 Yr Ago	Variance %	
Unique Clients	18	12	50%	•
Admits	12	3	300%	•
Discharges	12	6	100%	•
Bed Days	2,265	2,256	0%	

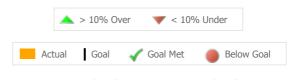
# **Data Submission Quality**



#### Discharge Outcomes







<sup>\*</sup> State Avg based on 4 Active AIDS Residential Programs

#### **Middletown Supportive Housing DOH 10**

Mercy Housing and Shelter Corporation

Mental Health - Case Management - Supportive Housing - Scattered Site

Connecticut Dept of Mental Health and Addiction Services Program Quality Dashboard

Reporting Period: July 2015 - March 2016 (Data as of Jun 15, 2016)

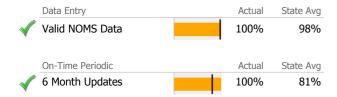
# **Program Activity**

Measure	Actual	1 Yr Ago	Variance %	
Unique Clients	10	10	0%	
Admits	-	10	-100%	•
Discharges	1	-		
Service Hours	385	357	8%	

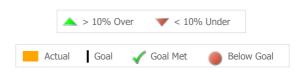
## Recovery



#### **Data Submission Quality**







<sup>\*</sup> State Avg based on 71 Active Supportive Housing – Scattered Site Programs

#### **Middletown Supportive Housing HUD 22**

Mercy Housing and Shelter Corporation

Mental Health - Case Management - Supportive Housing - Scattered Site

Connecticut Dept of Mental Health and Addiction Services Program Quality Dashboard

Goal %

State Avg

Actual vs Goal

Reporting Period: July 2015 - March 2016 (Data as of Jun 15, 2016)

Actual %

Actual

# **Program Activity**

Measure	Actual	1 Yr Ago	Variance %	
Unique Clients	22	23	-4%	
Admits	-	23	-100%	•
Discharges	1	1	0%	
Service Hours	982	731	34%	•

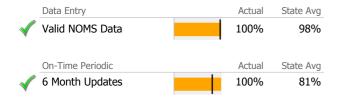
## Recovery

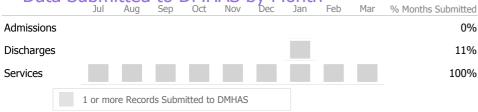
National Recovery Measures (NOMS)

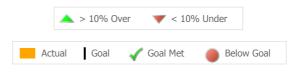


Actual % vs Goal %

## **Data Submission Quality**







<sup>\*</sup> State Avg based on 71 Active Supportive Housing – Scattered Site Programs

#### **Next Step Supportive Hsg615551**

Mercy Housing and Shelter Corporation

Mental Health - Case Management - Supportive Housing - Scattered Site

Connecticut Dept of Mental Health and Addiction Services Program Quality Dashboard

Reporting Period: July 2015 - March 2016 (Data as of Jun 15, 2016)

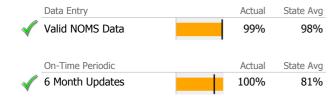
# **Program Activity**

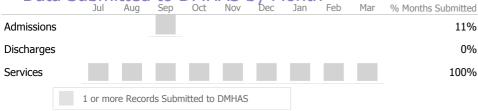
Measure	Actual	1 Yr Ago	Variance %	
Unique Clients	20	15	33%	<b>A</b>
Admits	1	6	-83%	•
Discharges	-	2	-100%	•
Service Hours	767	357	115%	•

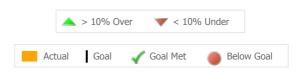
## Recovery

<b></b>	Clients Receiving Services		20	100%	90%	94%	10%
		Actual % vs Goal %	Actual	Actual %	Goal %	State Avg	Actual vs Goal
	Service Utilization						
1	Stable Living Situation		20	100%	85%	80%	15% 🔺
	National Recovery Measures (NOMS)	Actual % vs Goal %	Actual	Actual %	Goal %	State Avg	Actual vs Goal

#### **Data Submission Quality**







<sup>\*</sup> State Avg based on 71 Active Supportive Housing – Scattered Site Programs

#### **Next Step Supportive Hsg615553**

Mercy Housing and Shelter Corporation

Mental Health - Case Management - Supportive Housing - Scattered Site

Connecticut Dept of Mental Health and Addiction Services Program Quality Dashboard

Goal %

State Avg

Actual vs Goal

Reporting Period: July 2015 - March 2016 (Data as of Jun 15, 2016)

Actual %


Actual

# **Program Activity**

Measure	Actual	1 Yr Ago	Variance %
Unique Clients	9	9	0%
Admits	-	-	
Discharges	-	2	-100% <b>▼</b>
Service Hours	302	263	15% 🔺

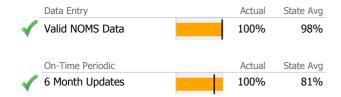
## Recovery

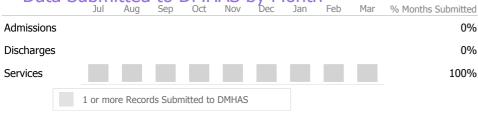
National Recovery Measures (NOMS)

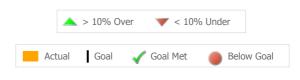


Actual % vs Goal %

#### **Data Submission Quality**







<sup>\*</sup> State Avg based on 71 Active Supportive Housing – Scattered Site Programs

#### **Recovery House 903737**

Mercy Housing and Shelter Corporation

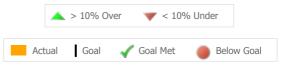
Addiction - Residential Services - Recovery House

Connecticut Dept of Mental Health and Addiction Services
Program Quality Dashboard
Reporting Period: July 2015 - March 2016 (Data as of Jun 15, 2016)

# **Program Activity**

Measure	Actual	1 Yr Ago	Variance %	
Unique Clients	33	24	38%	•
Admits	25	18	39%	•
Discharges	29	20	45%	•
Bed Days	1,547	1,301	19%	•

	Jul	Aug	Sep	Oct	Nov	Dec	Jan	Feb	Mar	% Months Submitted
Admissions										100%
Discharges										100%
	1 or mo	ore Record	ds Sub	mitted t	o DMHA	S				



<sup>\*</sup> State Avg based on 14 Active Recovery House Programs

#### **Shelter 903450**

Mercy Housing and Shelter Corporation

Addiction - Residential Services - Shelter

Connecticut Dept of Mental Health and Addiction Services
Program Quality Dashboard
Reporting Period: July 2015 - March 2016 (Data as of Jun 15, 2016)

# **Program Activity**

Measure	Actual	1 Yr Ago	Variance %
Unique Clients	0		
Admits	-	-	
Discharges	-	-	

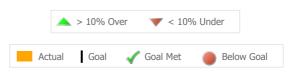
Data Submitted to DMHAS by Month
Jul Aug Sep Oct Nov Dec Jan Feb Mar % Months Submitted

Admissions

0%

Discharges

1 or more Records Submitted to DMHAS



<sup>\*</sup> State Avg based on 7 Active Shelter Programs

#### **Supportive Housing CM 903200**

Mercy Housing and Shelter Corporation Mental Health - Other - Screening Connecticut Dept of Mental Health and Addiction Services

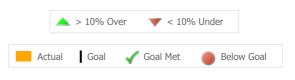
Program Quality Dashboard

Reporting Period: July 2015 - March 2016 (Data as of Jun 15, 2016)

# **Program Activity**

Measure	Actual	1 Yr Ago	Variance %	
Unique Clients	55	55	0%	
Admits	5	12	-58%	•
Discharges	5	1	400%	•





<sup>\*</sup> State Avg based on 1 Active Screening Programs

#### The Residence 615250

Mercy Housing and Shelter Corporation

Mental Health - Residential Services - Supervised Apartments

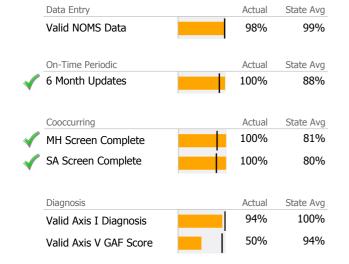
Connecticut Dept of Mental Health and Addiction Services Program Quality Dashboard

Reporting Period: July 2015 - March 2016 (Data as of Jun 15, 2016)

#### **Program Activity**

Measure	Actual	1 Yr Ago	Variance %	
Unique Clients	16	16	0%	
Admits	6	5	20%	•
Discharges	5	4	25%	•
Bed Days	2,523	3,344	-25%	•

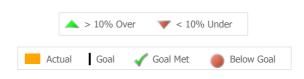
# **Data Submission Quality**



#### **Discharge Outcomes**







<sup>\*</sup> State Avg based on 73 Active Supervised Apartments Programs