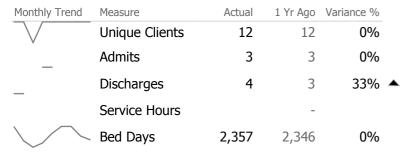

Reporting Period: July 2015 - March 2016 (Data as of Jun 15, 2016)

Provider Activity





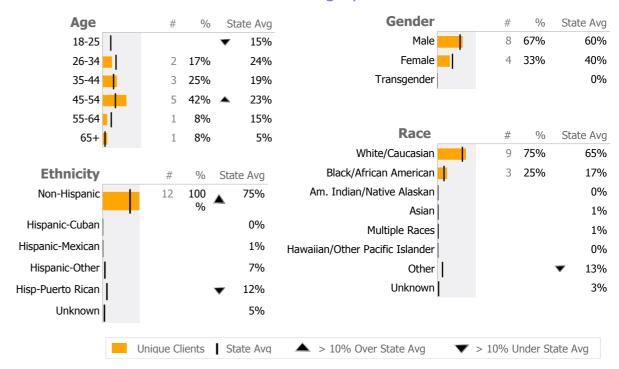
Clients by Level of Care

Program Type	Level of Care Type	#	%
Mental Healt	h		
	Pecidential Services	12	100.0%

Consumer Satisfaction Survey (Based on 8 FY15 Surveys)



Client Demographics



Martin House - Recovery for Life - 255

Martin House

Mental Health - Residential Services - Supervised Apartments

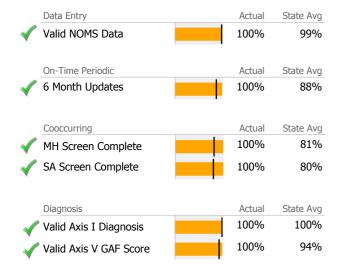
Connecticut Dept of Mental Health and Addiction Services Program Quality Dashboard

Reporting Period: July 2015 - March 2016 (Data as of Jun 15, 2016)

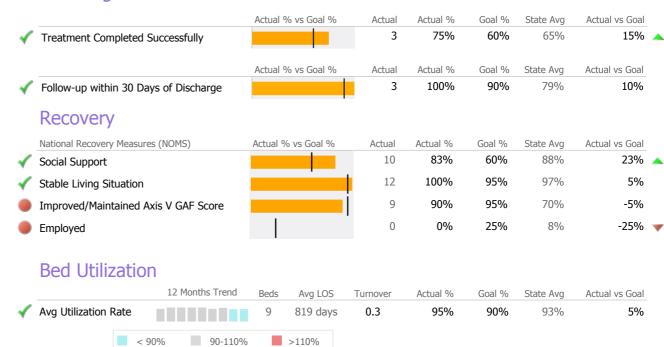
Program Activity

Measure	Actual	1 Yr Ago	Variance %	
Unique Clients	12	12	0%	
Admits	3	3	0%	
Discharges	4	3	33%	•
Bed Days	2,357	2,346	0%	

Data Submission Quality



Discharge Outcomes



Data Submitted to DMHAS by Month





^{*} State Avg based on 73 Active Supervised Apartments Programs