Kuhn Employment Opportunities Inc.

Meriden, CT

Connecticut Dept of Mental Health and Addiction Services Provider Quality Dashboard

Reporting Period: July 2015 - March 2016 (Data as of Jun 15, 2016)

Provider Activity





Clients by Level of Care

Program Type	Level of Care Type	#	%
Mental Health	l		
	Employment Services	151	100.0%

Consumer Satisfaction Survey (Base

(Based on 44 FY15 Surveys)



Client Demographics

Age		#	%	State Avg	Gender	#	%	State Avg
18-25		9	6%	15%	Male	85	56%	60%
26-34		27	18%	24%	Female 🔀	66	44%	40%
35-44		29	19%	19%	Transgender			0%
45-54		47	31%	23%				
55-64	•	37	25%	15%				
65+		2	1%	5%	Race	#	%	State Avg
					White/Caucasian	119	79%	▲ 65%
Ethnicity		#	%	State Avg	Black/African American	22	15%	17%
Non-Hispanic		142	94%	▲ 75%	Asian	4	3%	1%
Hisp-Puerto Rican	ı İ	5	3%	12%	Other	3	2%	▼ 13%
Unknown	•	4	3%	5%	Hawaiian/Other Pacific Islander	2	1%	0%
Hispanic-Cuban				0%	Am. Indian/Native Alaskan	1	1%	0%
					Multiple Races			1%
Hispanic-Mexican				1%	Unknown			3%
Hispanic-Other				7%	•			
		Unique C	lients	State Avg	▲ > 10% Over State Avg	> 10% L	Inder S	tate Avg

Supported Employment 370270

Kuhn Employment Opportunities Inc.

Mental Health - Employment Services - Employment Services

Connecticut Dept of Mental Health and Addiction Services
Program Quality Dashboard

Reporting Period: July 2015 - March 2016 (Data as of Jun 15, 2016)

Program Activity

Measure	Actual	1 Yr Ago	Variance %
Unique Clients	142	147	-3%
Admits	44	41	7%
Discharges	39	49	-20% ▼
Service Hours	1,955	3,023	-35% 🔻

Recovery

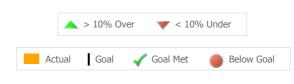
1	Clients Receiving Services		103	98%	90%	96%	8%
		Actual % vs Goal %	Actual	Actual %	Goal %	State Avg	Actual vs Goal
	Service Utilization						
	Employed		42	29%	35%	40%	-6%
	National Recovery Measures (NOMS)	Actual % vs Goal %	Actual	Actual %	Goal %	State Avg	Actual vs Goal

Data Submission Quality

Data Entry	Actual	State Avg
√ Valid NOMS Data	100%	96%
On-Time Periodic	Actual	State Avg
√ 6 Month Updates	100%	91%

Data Submitted to DMHAS by Month

Data	Jul	Aug	Sep	Oct	Nov	- /	Jan	Feb	Mar	% Months Submitted
Admissions										100%
Discharges										78%
Services										100%
	1 or m	nore Record	ds Sul	mitted	to DMHA	AS				



^{*} State Avg based on 40 Active Employment Services Programs

Voc Mentor Program 307-272

Kuhn Employment Opportunities Inc.

Mental Health - Employment Services - Employment Services

Connecticut Dept of Mental Health and Addiction Services Program Quality Dashboard

Reporting Period: July 2015 - March 2016 (Data as of Jun 15, 2016)

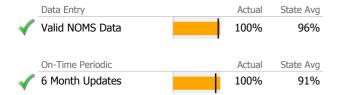
Program Activity

Measure	Actual	1 Yr Ago	Variance %
Unique Clients	13	12	8%
Admits	1	2	-50% ▼
Discharges	2	-	
Service Hours	197	198	-1%

Recovery

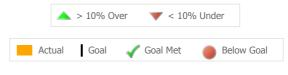


Data Submission Quality



Data Submitted to DMHAS by Month





^{*} State Avg based on 40 Active Employment Services Programs