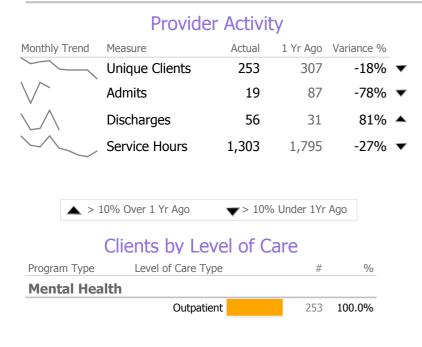
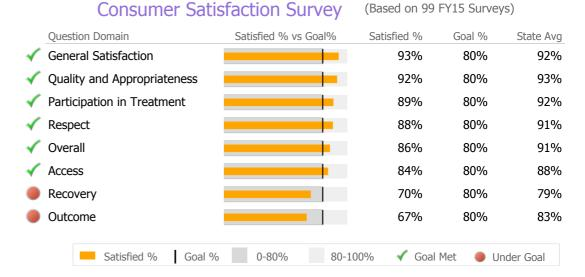
#### **Hospital of St. Raphael**

New Haven, CT

Reporting Period: July 2015 - March 2016 (Data as of Jun 15, 2016)





### **Client Demographics**

Non-Hispani Hisp-Puerto Rica

Hispanic-Cuba Hispanic-Mexica

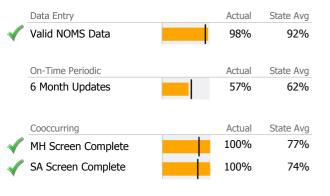
Age		#	%	State Avg	Gender		#	%	Sta	ate Avg
18-25		14	6%	15%	Female		154	61%		40%
26-34		31	12%	▼ 24%	Male		99	39%	▼	60%
35-44	Ĺ	48	19%	19%	Transgender					0%
45-54	İ.	76	30%	23%						
55-64	Ĺ	70	28%	<b>▲</b> 15%						
65+		14	6%	5%	Race		#	%	Sta	ate Avg
					White/Caucasian		112	44%	▼	65%
Ethnicity		#	%	State Avg	Black/African American		93	37%		17%
Non-Hispanic		199	79%	75%	Other		28	11%		13%
isp-Puerto Rican		27	11%	12%	Unknown		9	4%		3%
Unknown		14	6%	5%	Am. Indian/Native Alaskan		5	2%		0%
Hispanic-Other		11	4%	7%	Asian		3	1%		1%
· · ·					Multiple Races		2	1%		1%
Hispanic-Cuban		1	0%	0%	Hawaiian/Other Pacific Islander		1	0%		0%
lispanic-Mexican		1	0%	1%						
		Unique C	lients	State Avg	> 10% Over State Avg	$\mathbf{\nabla}$	> 10% U	nder S	tate A	٩vg

Reporting Period: July 2015 - March 2016 (Data as of Jun 15, 2016)

## **Program Activity**

Measure	Actual	1 Yr Ago	Variance %	
Unique Clients	253	307	-18%	▼
Admits	19	87	-78%	▼
Discharges	56	31	81%	
Service Hours	1,303	1,795	-27%	•

# Data Submission Quality





### **Discharge Outcomes**

	Actual % vs Goal %	Actual	Actual %	Goal %	State Avg	Actual vs Goa
Treatment Completed Successfully		15	27%	50%	42%	-23%
Recovery						
National Recovery Measures (NOMS)	Actual % vs Goal %	Actual	Actual %	Goal %	State Avg	Actual vs Goa
Social Support		174	69%	60%	69%	9%
Stable Living Situation	i	196	77%	95%	86%	-18%
Employed	•	20	8%	30%	21%	-22%
Improved/Maintained Axis V GAF Score	· · ·	13	5%	75%	52%	-70%
Service Utilization						
Service Utilization						
Service Ounzation	Actual % vs Goal %	Actual	Actual %	Goal %	State Avg	Actual vs Goa
Clients Receiving Services	Actual % vs Goal %	Actual 160	Actual % 81%	Goal % 90%	State Avg 84%	
	Actual % vs Goal %				5	
Clients Receiving Services	Actual % vs Goal %				5	Actual vs Goal -9% Actual vs Goal

### Data Submitted to DMHAS by Month



