Friendship Service Center

New Britain, CT

Program Type

Addiction

Mental Health

Connecticut Dept of Mental Health and Addiction Services
Provider Quality Dashboard

Reporting Period: July 2015 - March 2016 (Data as of Jun 15, 2016)

Provider Activity 1 Yr Ago Variance % Monthly Trend Measure Actual **Unique Clients** 61 41% 🔺 86 111% 🔺 38 18 Admits Discharges 29% 🔺 18 14 Service Hours **Bed Days** 27% 🔺 6,742 5,312 > 10% Over 1 Yr Ago > 10% Under 1Yr Ago Clients by Level of Care

Level of Care Type

Case Management

Residential Services

#

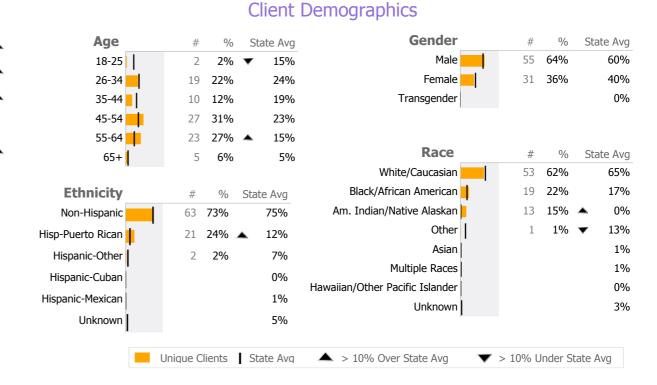
49

42

%

53.8%

46.2%



Survey Data Not Available

HAL - Home At Last

Friendship Service Center

Mental Health - Case Management - Supportive Housing - Scattered Site

Connecticut Dept of Mental Health and Addiction Services Program Quality Dashboard

Reporting Period: July 2015 - March 2016 (Data as of Jun 15, 2016)

Program Activity

Measure	Actual	1 Yr Ago	Variance %
Unique Clients	10		
Admits	10	-	
Discharges	-	-	
Service Hours	_	_	

Recovery

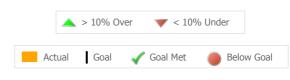
	National Recovery Measures (NOMS)	Actual % vs Goal %	Actual	Actual %	Goal %	State Avg	Actual vs Goal	
√	Stable Living Situation		10	100%	85%	80%	15%	_
	Service Utilization							
		Actual % vs Goal %	Actual	Actual %	Goal %	State Avg	Actual vs Goal	
	Clients Receiving Services		0	0%	90%	94%	N/A	

Data Submission Quality

Data Entry	Actual	State Avg
Valid NOMS Data	96%	98%
On-Time Periodic	Actual	State Avg
6 Month Updates	0%	81%

Data Submitted to DMHAS by Month

	J	ul	Aug	Sep	Oct	Nov	Dec	Jan	Feb	Mar	% Months Submitted
Admission	s										56%
Discharge	S										0%
Services											0%
	1 o	r mo	re Recor	ds Subm	nitted to	DMHAS					



^{*} State Avg based on 71 Active Supportive Housing – Scattered Site Programs

Next Steps Housing

Friendship Service Center

Mental Health - Case Management - Supportive Housing - Development

Connecticut Dept of Mental Health and Addiction Services Program Quality Dashboard

Reporting Period: July 2015 - March 2016 (Data as of Jun 15, 2016)

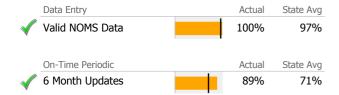
Program Activity

Measure	Actual	1 Yr Ago	Variance %	
Unique Clients	19	22	-14%	\blacksquare
Admits	-	3	-100%	•
Discharges	-	1	-100%	•
Service Hours	_	_		

Recovery

Clients Receiving Services		0	0%	90%	90%	N/A
	Actual % vs Goal %	Actual	Actual %	Goal %	State Avg	Actual vs Goa
Service Utilization						
Stable Living Situation		19	100%	85%	90%	15%
National Recovery Measures (NOMS)	Actual % vs Goal %	Actual	Actual %	Goal %	State Avg	Actual vs Goa

Data Submission Quality



Data Submitted to DMHAS by Month

		Jul	Aug	Sep	Oct	Nov	Dec	Jan	Feb	Mar	% Months Submitted
Admission	S										0%
Discharge	S										0%
Services											0%
	1	or mor	e Record	ds Subm	itted to	DMHAS					



^{*} State Avg based on 54 Active Supportive Housing – Development Programs

PATH - Outreach and Eng

Friendship Service Center

Mental Health - Case Management - Outreach & Engagement

Connecticut Dept of Mental Health and Addiction Services Program Quality Dashboard

Reporting Period: July 2015 - March 2016 (Data as of Jun 15, 2016)

Program Activity

Measure	Actual	1 Yr Ago	Variance %
Unique Clients	10		
Admits	10	-	
Discharges	1	-	

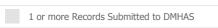
Service Engagement

Homeless Outreach	Actual % vs Goal %	Actual	Actual %	Goal %	State Avg	Actual vs Goal
at least 1 Service within 180 days		6	60%	50%	82%	10%

Data Submitted to DMHAS by Month
Jul Aug Sep Oct Nov Dec Jan Feb Mar % Months Submitted

Admissions
Discharges

11%





^{*} State Avg based on 38 Active Outreach & Engagement Programs

Shelter 603850

Friendship Service Center

Addiction - Residential Services - Shelter

Connecticut Dept of Mental Health and Addiction Services Program Quality Dashboard

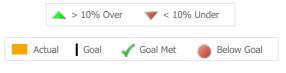
Reporting Period: July 2015 - March 2016 (Data as of Jun 15, 2016)

Program Activity

Measure	Actual	1 Yr Ago	Variance %	
Unique Clients	42	32	31%	•
Admits	18	15	20%	•
Discharges	17	13	31%	•
Bed Days	6,742	5,312	27%	•

Data Submitted to DMHAS by Month

	Jul	Aug	Sep	Oct	Nov	Dec	Jan	Feb	Mar	% Months Submitted
Admissions										56%
Discharges										56%
	1 or mo	ore Recor	ds Subr	nitted to	DMHA	S				



^{*} State Avg based on 7 Active Shelter Programs