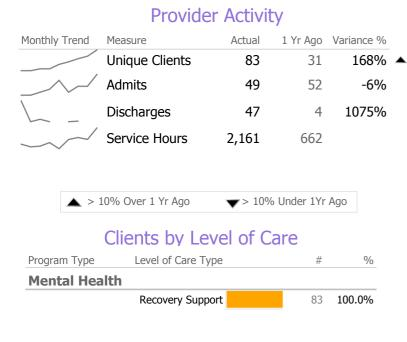
Focus on Recovery - United

Middletown, CT

Connecticut Dept of Mental Health and Addiction Services Provider Quality Dashboard

Reporting Period: July 2015 - March 2016 (Data as of Jun 15, 2016)



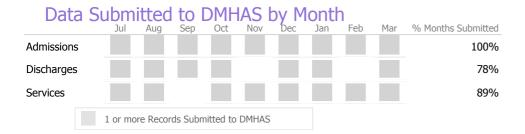
Client Demographics

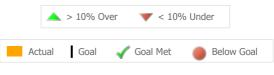
Age	#	%	State Avg	Gender	#	%	State Avg
18-25	7	8%	15%	Male	51	61%	60%
26-34	21	25%	24%	Female	32	39%	40%
35-44 📕	9	11%	19%	Transgender			0%
45-54	22	27%	23%				
55-64	20	24%	15%				
65+	4	5%	5%	Race	#	%	State Avg
				White/Caucasian	47	57%	65%
Ethnicity	#	%	State Avg	Black/African American	15	18%	17%
Non-Hispanic	55	66%	75%	Unknown 📙	13	16%	▲ 3%
Unknown	17	20%	▲ 5%	Other <mark> </mark>	6	7%	13%
Hisp-Puerto Rican	6	7%	12%	Am. Indian/Native Alaskan	1	1%	0%
Hispanic-Other	4	5%	7%	Asian	1	1%	1%
				Multiple Races			1%
Hispanic-Mexican	1	1%	1%	Hawaiian/Other Pacific Islander			0%
Hispanic-Cuban			0%				
	Unique (lients	State Avg	▲ > 10% Over State Avg ▼	> 10% L	Inder St	tate Avg

Survey Data Not Available

Program Activity

Measure	Actual	1 Yr Ago	Variance %	
Unique Clients	81	21	286%	
Admits	49	21	133%	
Discharges	13	-		
Service Hours	2,161	-		





* State Avg based on 2 Active Peer Based Mentoring Programs