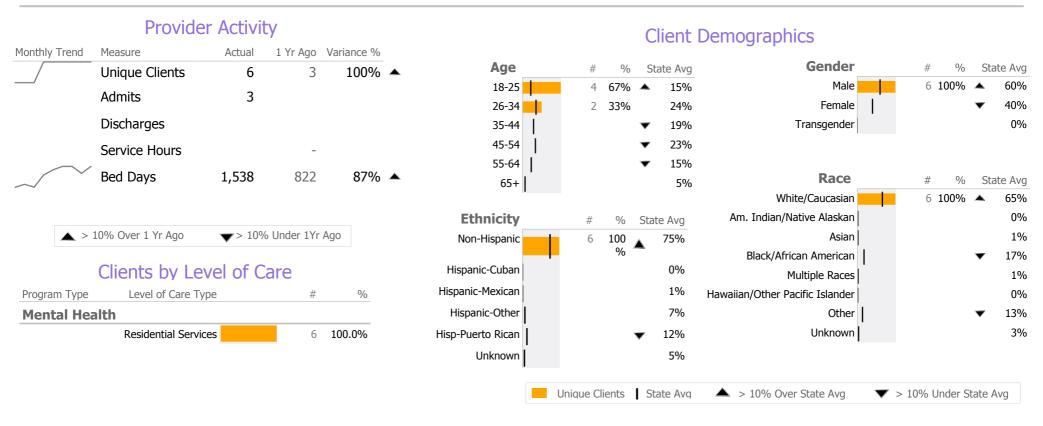
#### **FOCUS Center for Autism Inc**

Unknown, NA

Connecticut Dept of Mental Health and Addiction Services
Provider Quality Dashboard

Reporting Period: July 2015 - March 2016 (Data as of Jun 15, 2016)



Survey Data Not Available

#### **YAS Group Residence 712241**

**FOCUS Center for Autism Inc** 

Mental Health - Residential Services - Supervised Apartments

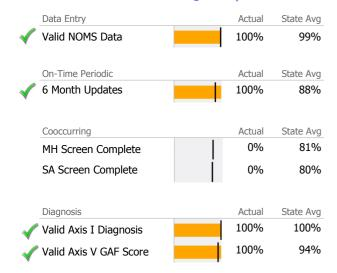
Connecticut Dept of Mental Health and Addiction Services Program Quality Dashboard

Reporting Period: July 2015 - March 2016 (Data as of Jun 15, 2016)

## **Program Activity**

Measure	Actual	1 Yr Ago	Variance %	
Unique Clients	6	3	100% 🔺	•
Admits	3	-		
Discharges	-	-		
Bed Days	1,538	822	87% 🔺	

## **Data Submission Quality**



#### **Discharge Outcomes**

< 90%

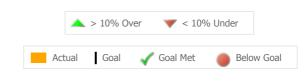
90-110%

>110%

	Actual % vs Goal %	Actual	Actual %	Goal %	State Avg	Actual vs Goal	
Treatment Completed Successfully		N/A	N/A	60%	65%	N/A	
	Actual % vs Goal %	Actual	Actual %	Goal %	State Avg	Actual vs Goal	
Follow-up within 30 Days of Discharge		N/A	N/A	90%	79%	N/A	
Recovery							
National Recovery Measures (NOMS)	Actual % vs Goal %	Actual	Actual %	Goal %	State Avg	Actual vs Goal	
Social Support		5	83%	60%	88%	23%	4
Stable Living Situation		6	100%	95%	97%	5%	
Employed		1	17%	25%	8%	-8%	
Improved/Maintained Axis V GAF Score		2	40%	95%	70%	-55%	7
Bed Utilization							
12 Months Trend	Beds Avg LOS	Turnover	Actual %	Goal %	State Avg	Actual vs Goal	
Avg Utilization Rate	5 1,290 days	0.3	112%	90%	93%	22%	4

# Data Submitted to DMHAS by Month





<sup>\*</sup> State Avg based on 73 Active Supervised Apartments Programs