Day Kimball Hospital

Putnam, CT

Connecticut Dept of Mental Health and Addiction Services Provider Quality Dashboard

Reporting Period: July 2015 - March 2016 (Data as of Jun 15, 2016)

Provider Activity





Clients by Level of Care

Program Type	Level of Care Type	#	%
Mental Health			
	Outpatient	80	100.0%

Consumer Satisfaction Survey (Based on 5 FY15 Surveys)



Client Demographics

Age		#	%	State Av	g Gender		#	%	Sta	te Avg
18-25		2	3%	▼ 15°	6 Female		59	74%	_	40%
26-34	İ	11	14%	249	% Male		21	26%	•	60%
35-44		14	18%	199	7 Transgender					0%
45-54	•	22	28%	239	6					
55-64	•	19	24%	159						
65+		12	15%	59	Race		#	%	Sta	te Avg
					White/Caucasian		71	89%	_	65%
Ethnicity		#	%	State Avg	Unknown		8	10%		3%
Non-Hispanic		65	81%	75%	Black/African American		1	1%	•	17%
Unknown		15	19%	5 %	Am. Indian/Native Alaskan					0%
Hispanic-Cuban				0%	Asian					1%
Hispanic-Mexican				1%	Multiple Races					1%
					Hawaiian/Other Pacific Islander					0%
Hispanic-Other				7%	Other	l			•	13%
Hisp-Puerto Rican				▼ 12%	,					
	l	Jnique C	lients	State Av	g 🔺 > 10% Over State Avg	V >	10% U	nder St	tate A	vg

320 Pomfret AIP 414-110

Day Kimball Hospital

Mental Health - Inpatient Services - Acute Psychiatric

Connecticut Dept of Mental Health and Addiction Services Program Quality Dashboard

Reporting Period: July 2015 - March 2016 (Data as of Jun 15, 2016)

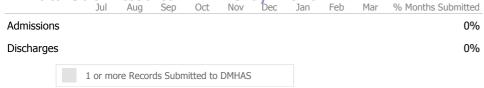
Program Activity

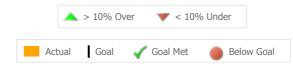
Measure	Actual	1 Yr Ago	Variance %
Unique Clients	0		
Admits	-	-	
Discharges	-	-	

Discharge Outcomes

	Actual % vs Goal %	Actual	Actual %	Goal %	State Avg	Actual vs Goal
Treatment Completed Successfully		N/A	N/A	95%	56%	N/A
	Actual % vs Goal %	Actual	Actual %	Goal %	State Avg	Actual vs Goal
No Re-admit within 30 Days of Discharge		N/A	N/A	85%	89%	N/A
	Actual % vs Goal %	Actual	Actual %	Goal %	State Avg	Actual vs Goal
Follow-up within 30 Days of Discharge		N/A	N/A	90%	57%	N/A

Data Submitted to DMHAS by Month Jul Aug Sep Oct Nov Dec Jan Feb





^{*} State Avg based on 29 Active Acute Psychiatric Programs

Pomfret St-1st Init-OP414-210X

Day Kimball Hospital

Mental Health - Outpatient - Standard Outpatient

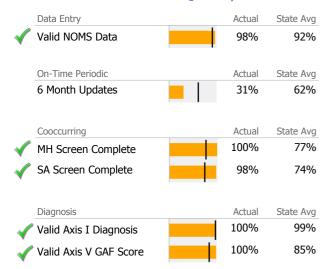
Connecticut Dept of Mental Health and Addiction Services Program Quality Dashboard

Reporting Period: July 2015 - March 2016 (Data as of Jun 15, 2016)

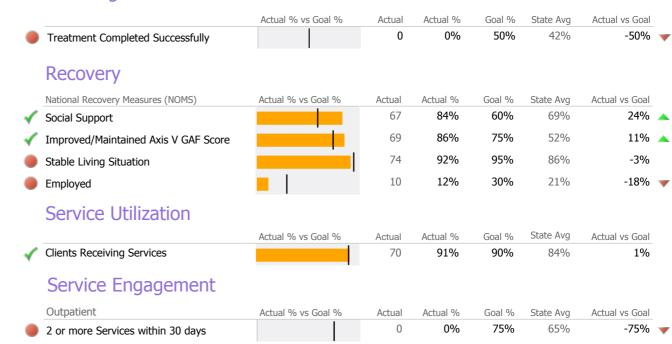
Program Activity

Measure	Actual	1 Yr Ago	Variance %	
Unique Clients	80	107	-25%	\blacksquare
Admits	-	9	-100%	•
Discharges	3	35	-91%	•
Service Hours	681	390	75%	•

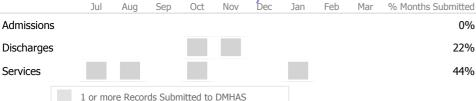
Data Submission Quality



Discharge Outcomes



Data Submitted to DMHAS by Month





^{*} State Avg based on 93 Active Standard Outpatient Programs