### **Cornell Scott-Hill Health Corporation**

New Haven, CT

Connecticut Dept of Mental Health and Addiction Services Provider Quality Dashboard

Reporting Period: July 2015 - March 2016 (Data as of Jun 15, 2016)

## **Provider Activity**





## Clients by Level of Care

Program Type	Level of Care Type	#	%
Addiction			
	Residential Services	1,058	63.5%
	Outpatient	363	21.8%
	PHP	204	12.2%
<b>Mental Health</b>			
	Social Rehabilitation	22	1.3%
	Case Management	20	1.2%

## Consumer Satisfaction Survey (E

(Based on 625 FY15 Surveys)



## **Client Demographics**

Age		#	%	State Avg	Gender	#	%	State Avg
18-25		180	12%	15%	Male Male	1,029	67%	60%
26-34		403	26%	24%	Female 📕	511	33%	40%
35-44		342	22%	19%	Transgender			0%
45-54		394	26%	23%				
55-64		201	13%	15%				
65+	ĺ	19	1%	5%	Race	#	%	State Avg
	•				White/Caucasian	976	63%	65%
<b>Ethnicity</b>		#	%	State Avg	Black/African American 📙	366	24%	17%
Non-Hispanic		1,318	86%	<b>▲</b> 75%	Other <mark> </mark>	172	11%	13%
Hisp-Puerto Rican	1 .	136	9%	12%	Unknown	11	1%	3%
Hispanic-Other	İ	71	5%	7%	Am. Indian/Native Alaskan	8	1%	0%
Unknown	! 	10	1%	5%	Multiple Races	6	0%	1%
					Asian	1	0%	1%
Hispanic-Cuban		3	0%	0%	Hawaiian/Other Pacific Islander	1	0%	0%
Hispanic-Mexican		3	0%	1%	,			
		Unique C	lients	State Avg	▲ > 10% Over State Avg	> 10% L	Jnder St	ate Avg

#### **Grant St PH 986300**

Cornell Scott-Hill Health Corporation

Addiction - PHP - Partial Hospitalization Services

Connecticut Dept of Mental Health and Addiction Services Program Quality Dashboard

Reporting Period: July 2015 - March 2016 (Data as of Jun 15, 2016)

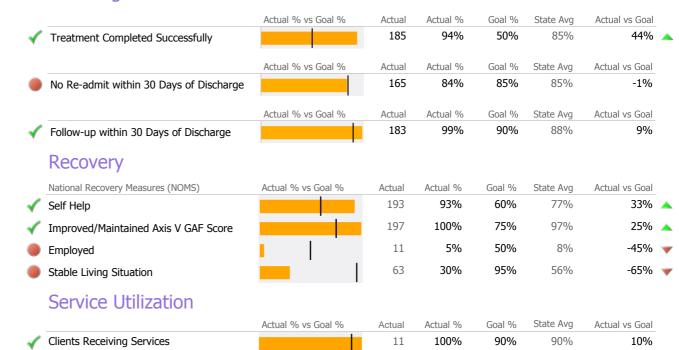
## **Program Activity**

Measure	Actual	1 Yr Ago	Variance %	
Unique Clients	204	256	-20%	•
Admits	195	254	-23%	•
Discharges	197	252	-22%	•
Service Hours	372	471	-21%	•
Social Rehab/PHP/IOP Days	1,877	2,269	-17%	•

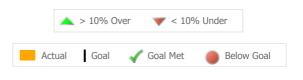
## **Data Submission Quality**

Data Entry	Actual	State Avg
Valid NOMS Data	95%	97%
√ Valid TEDS Data	100%	95%
On-Time Periodic	Actual	State Avg
6 Month Updates	N/A	0%
Cooccurring	Actual	State Avg
✓ MH Screen Complete	100%	64%
✓ SA Screen Complete	100%	64%
Diagnosis	Actual	State Avg
√ Valid Axis I Diagnosis	100%	100%
√ Valid Axis V GAF Score	100%	100%

## **Discharge Outcomes**







<sup>\*</sup> State Avg based on 13 Active Partial Hospitalization Services Programs

### **Northside Community OP 986200**

Cornell Scott-Hill Health Corporation

Addiction - Outpatient - Standard Outpatient

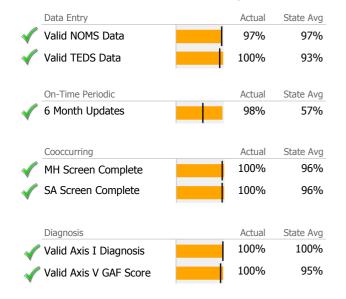
## Connecticut Dept of Mental Health and Addiction Services Program Quality Dashboard

Reporting Period: July 2015 - March 2016 (Data as of Jun 15, 2016)

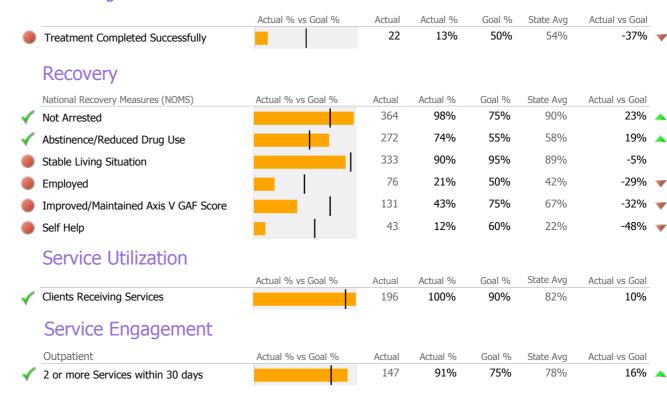
## **Program Activity**

Measure	Actual	1 Yr Ago	Variance %	
Unique Clients	363	347	5%	
Admits	164	192	-15%	•
Discharges	175	146	20%	•
Service Hours	3,181	3,524	-10%	

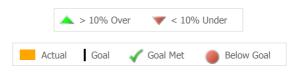
## **Data Submission Quality**



## **Discharge Outcomes**



		Jul	Aug	Sep	Oct	Nov	Dec	Jan	Feb	Mar	% Months Submitted
Admission	S										100%
Discharges	S										100%
Services											100%
		1 or mo	ore Reco	rds Subn	nitted to	DMHAS					



<sup>\*</sup> State Avg based on 115 Active Standard Outpatient Programs

### Outreach & Engage.Srvs 915-294

Cornell Scott-Hill Health Corporation

Mental Health - Case Management - Outreach & Engagement

Connecticut Dept of Mental Health and Addiction Services Program Quality Dashboard

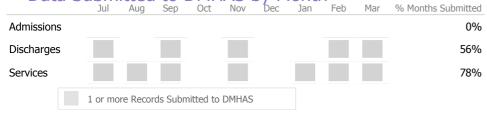
Reporting Period: July 2015 - March 2016 (Data as of Jun 15, 2016)

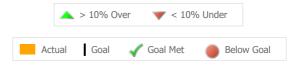
# **Program Activity**

Measure	Actual	1 Yr Ago	Variance %	
Unique Clients	20	23	-13%	•
Admits	-	8	-100%	•
Discharges	11	3	267%	•
Service Hours	226	342	-34%	•

### Service Engagement

Homeless Outreach	Actual % vs Goal %	Actual	Actual %	Goal %	State Avg	Actual vs Goal
at least 1 Service within 180 days		0	0%	50%	82%	-50%





<sup>\*</sup> State Avg based on 38 Active Outreach & Engagement Programs

### **SBIRT Education**

Cornell Scott-Hill Health Corporation

Addiction - Case Management - Outreach & Engagement

Connecticut Dept of Mental Health and Addiction Services Program Quality Dashboard

Reporting Period: July 2015 - March 2016 (Data as of Jun 15, 2016)

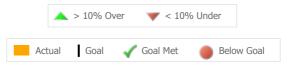
# **Program Activity**

Measure	Actual	1 Yr Ago	Variance %
Unique Clients	0		
Admits	-	-	
Discharges	-	-	
Service Hours	-	-	

Data Submitted to DMHAS by Month

	Jul	Aug	Sep	Oct	Nov	Dec	Jan	Feb	Mar	% Months Submitted
Admissions										0%
Discharges										0%
	1 or m/	oro Docor	de Subr	nitted to	DMHVC					

1 or more Records Submitted to DMHAS



<sup>\*</sup> State Avg based on 6 Active Outreach & Engagement Programs

### **SCRC HIV Counseling**

Data Entry Valid NOMS Data

Cornell Scott-Hill Health Corporation

Addiction - Outpatient - Standard Outpatient

## Connecticut Dept of Mental Health and Addiction Services Program Quality Dashboard

Reporting Period: July 2015 - March 2016 (Data as of Jun 15, 2016)

## **Program Activity**

Measure	Actual	1 Yr Ago	variance %
Unique Clients	0		
Admits	-	-	
Discharges	-	-	
Service Hours	_	-	

# **Data Submission Quality**

Valid TEDS Data	N/A	93%
On-Time Periodic	Actual	State Avg
6 Month Updates	N/A	57%
Cooccurring	Actual	State Avg
MH Screen Complete	N/A	96%
SA Screen Complete	N/A	96%

State Avg

97%

N/A

## **Discharge Outcomes**

	Actual % vs Goal %	Actual	Actual %	Goal %	State Avg	Actual vs Goal	
Treatment Completed Successfully		N/A	N/A	50%	54%	N/A	
Recovery							
National Recovery Measures (NOMS)	Actual % vs Goal %	Actual	Actual %	Goal %	State Avg	Actual vs Goal	
Abstinence/Reduced Drug Use		N/A	N/A	55%	58%	-55%	_
Employed		N/A	N/A	50%	42%	-50%	_
Improved/Maintained Axis V GAF Score		N/A	N/A	75%	67%	-75%	_
Not Arrested		N/A	N/A	75%	90%	-75%	_
Self Help		N/A	N/A	60%	22%	-60%	<b>V</b>
Stable Living Situation		N/A	N/A	95%	89%	-95%	<b>V</b>
Service Utilization							
	Actual % vs Goal %	Actual	Actual %	Goal %	State Avg	Actual vs Goal	
Clients Receiving Services		N/A	N/A	90%	82%	N/A	_

Data Submitted to DMHAS by Month
Jul Aug Sep Oct Nov Dec Jan Feb Mar % Months Submitted ▲ > 10% Over ▼ < 10% Under Admissions 0% 0% Discharges Actual Goal Below Goal 1 or more Records Submitted to DMHAS \* State Avg based on 115 Active Standard Outpatient Programs

#### SCRC Residential Detox 986600

Cornell Scott-Hill Health Corporation

Addiction - Residential Services - Medically Monitored Detox 3.7D

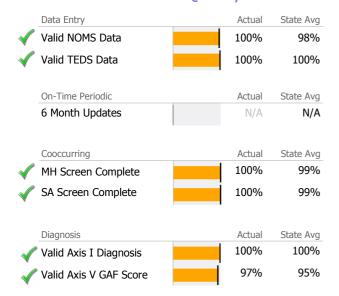
## Connecticut Dept of Mental Health and Addiction Services Program Quality Dashboard

Reporting Period: July 2015 - March 2016 (Data as of Jun 15, 2016)

## **Program Activity**

Measure	Actual	1 Yr Ago	Variance %	
Unique Clients	1,058	1,215	-13%	7
Admits	1,279	1,519	-16%	7
Discharges	1,286	1,530	-16%	7
Bed Days	4,923	5,852	-16%	_

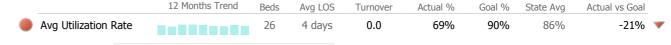
## **Data Submission Quality**



### **Discharge Outcomes**



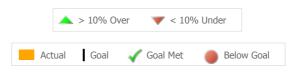
### **Bed Utilization**



>110%

90-110%

	Jul	Aug	Sep	Oct	Nov	Dec	Jan	Feb	Mar	% Months Submitted
Admissions										100%
Discharges										100%
	1 or n	nore Recor	ds Sub	mitted t	to DMHA	S				



<sup>\*</sup> State Avg based on 8 Active Medically Monitored Detox 3.7D Programs

### Village of Power 915-280

Cornell Scott-Hill Health Corporation

Mental Health - Social Rehabilitation - Social Rehabilitation

Connecticut Dept of Mental Health and Addiction Services Program Quality Dashboard

Reporting Period: July 2015 - March 2016 (Data as of Jun 15, 2016)

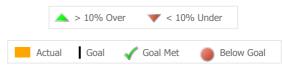
## **Program Activity**

Measure	Actual	1 Yr Ago	Variance %	
Unique Clients	22	23	-4%	
Admits	6	7	-14% 🔻	
Discharges	8	6	33% 🔺	
Service Hours	6,397	5,617	14% 🔺	
Social Rehab/PHP/IOP Days	0	0		

### **Service Utilization**



	Jul	Aug	Sep	Oct	Nov	Dec	Jan	Feb	Mar	% Months Submitted
Admissions										44%
Discharges										56%
Services										67%
	1 or mo	ore Recor	ds Subn	nitted to	DMHAS					



<sup>\*</sup> State Avg based on 39 Active Social Rehabilitation Programs