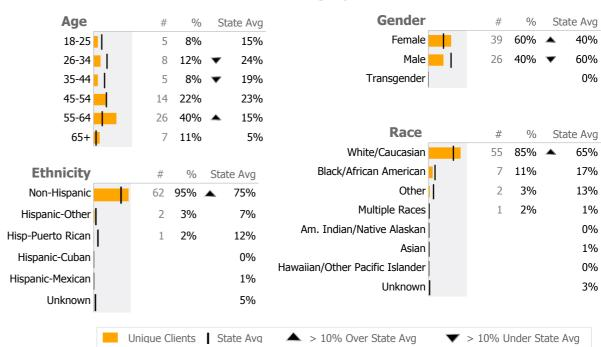
Connecticut Dept of Mental Health and Addiction Services
Provider Quality Dashboard

Reporting Period: July 2015 - March 2016 (Data as of Jun 15, 2016)

Provider Activity Monthly Trend Measure Actual 1 Yr Ago Variance % Age **Unique Clients** 65 64 2% 100% 🔺 2 Admits 1 Discharges 300% 🔺 20 5 Service Hours 3,973 4,155 -4% 1,095 1,160 -6% S.Rehab/PHP/IOP **Ethnicity** > 10% Over 1 Yr Ago > 10% Under 1Yr Ago Non-Hispanic Clients by Level of Care Program Type Level of Care Type # % Hispanic-Cuban **Mental Health** Hispanic-Mexican Social Rehabilitation 100.0%



Client Demographics

Survey Data Not Available

Artreach 212-280

Artreach Inc.

Mental Health - Social Rehabilitation - Social Rehabilitation

Connecticut Dept of Mental Health and Addiction Services Program Quality Dashboard

Reporting Period: July 2015 - March 2016 (Data as of Jun 15, 2016)


Program Activity

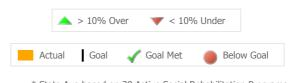
Measure	Actual	1 Yr Ago	Variance %	
Unique Clients	65	64	2%	
Admits	2	1	100%	•
Discharges	20	5	300%	•
Service Hours	3,973	4,155	-4%	
Social Rehab/PHP/IOP Days	1,095	1,160	-6%	

Service Utilization



Data Submitted to DMHAS by Month





^{*} State Avg based on 39 Active Social Rehabilitation Programs