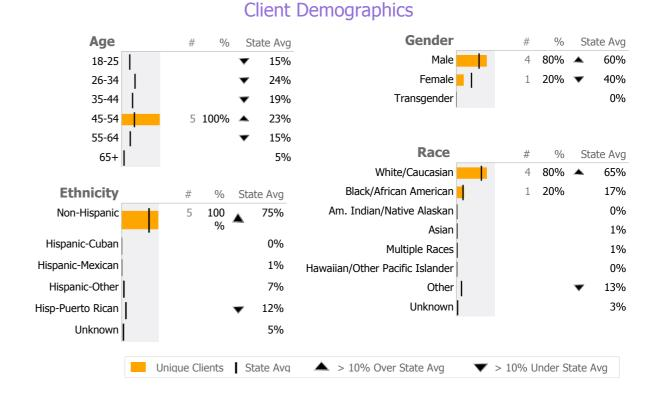
American School for the Deaf

West Hartford, CT

Connecticut Dept of Mental Health and Addiction Services Provider Quality Dashboard

Reporting Period: July 2015 - March 2016 (Data as of Jun 15, 2016)

Provider Activity Monthly Trend Measure Actual 1 Yr Ago Variance % **Unique Clients** 5 5 0% **-100%** ▼ 2 Admits Discharges Service Hours 159 200 **-20%** ▼ > 10% Over 1 Yr Ago > 10% Under 1Yr Ago Clients by Level of Care Program Type Level of Care Type % **Mental Health Employment Services** 5 100.0%



Survey Data Not Available

Supported Employment 601270

American School for the Deaf

Mental Health - Employment Services - Employment Services

Connecticut Dept of Mental Health and Addiction Services Program Quality Dashboard

Reporting Period: July 2015 - March 2016 (Data as of Jun 15, 2016)

Program Activity

Measure	Actual	1 Yr Ago	Variance %	
Unique Clients	5	5	0%	
Admits	-	2	-100%	•
Discharges	-	-		
Service Hours	159	200	-20%	•

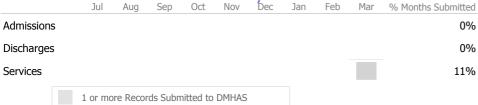
Recovery

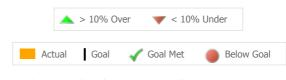
	National Recovery Measures (NOMS)	Actual % vs Goal %	Actual	Actual %	Goal %	State Avg	Actual vs Goal
1	Employed		3	60%	35%	40%	25% 🔺
	Service Utilization						
		Actual % vs Goal %	Actual	Actual %	Goal %	State Avg	Actual vs Goal
1	Clients Receiving Services		5	100%	90%	96%	10%

Data Submission Quality

Data Entry	Actual	State Avg
Valid NOMS Data	90%	96%
On-Time Periodic	Actual	State Avg
6 Month Updates	0%	91%

Data Submitted to DMHAS by Month





^{*} State Avg based on 40 Active Employment Services Programs