Supportive Environmental Living Facility Inc-SELF

Waterbury, CT

Connecticut Dept of Mental Health and Addiction Services
Provider Quality Dashboard

Reporting Period: July 2015 - September 2015 (Data as of Jan 05, 2016)

Provider Activity





Clients by Level of Care

Program Type	Level of Care Type	#	%
Mental Health			
	50	100.0%	

Consumer Satisfaction Survey (Based on 46 FY15 Surveys)



Client Demographics

Age	#	%	Stat	te Avg	Gender		#	%	State Avg
18-25			•	13%	Male		29	58%	58%
26-34	2	4%	•	22%	Female		21	42%	42%
35-44	12	24%		19%					
45-54	19	38%	•	24%					
55-64	12	24%		17%	Race		#	%	State Avg
65+	5	10%		5%	White/Caucasian		37	74%	66%
					Black/African American	ļ	12	24%	16%
Ethnicity	#	%	State	Avg	Other		1	2%	▼ 13%
Non-Hispanic	47	94%	_	75%	Am. Indian/Native Alaskan				0%
Hispanic-Other	1	2%		6%	Asian				1%
Hisp-Puerto Rican	1	2%		12%	Multiple Races				1%
Unknown	1	2%		5%	Hawaiian/Other Pacific Islander				0%
· ·	_	2 70			Unknown				3%
Hispanic-Cuban				0%					
Hispanic-Mexican				1%					
	☐ Unique Clients								

19 Fourth St.ResSup 518-260

Supportive Environmental Living Facility Inc-SELF Mental Health - Residential Services - Residential Support

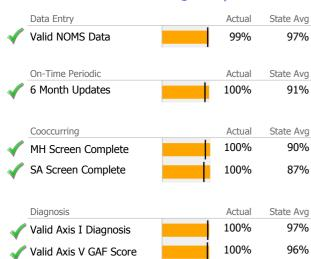
Connecticut Dept of Mental Health and Addiction Services Program Quality Dashboard

Reporting Period: July 2015 - September 2015 (Data as of Jan 05, 2016)

Program Activity

Measure	Actual	1 Yr Ago	Variance %	
Unique Clients	25	25	0%	
Admits	1	-		
Discharges	1	3	-67%	•
Service Hours	727	532	37%	•

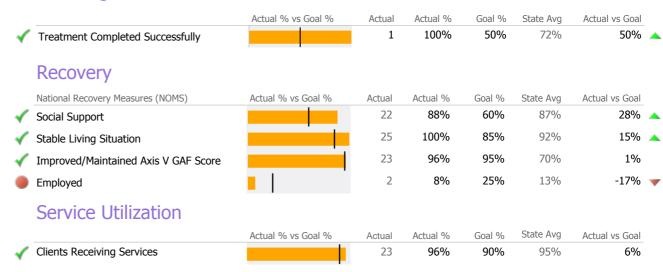
Data Submission Quality



Data Submitted to DMHAS by Month

	Jul Au	ıg Sep	% Months Submitted				
Admissions			33%				
Discharges			33%				
Services			100%				
1 or more Records Submitted to DMHAS							

Discharge Outcomes





^{*} State Avg based on 51 Active Residential Support Programs

19 Fourth St.SupRes 518-251

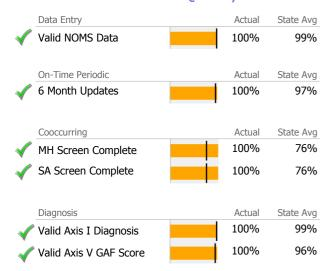
Supportive Environmental Living Facility Inc-SELF Mental Health - Residential Services - Supervised Apartments Connecticut Dept of Mental Health and Addiction Services Program Quality Dashboard

Reporting Period: July 2015 - September 2015 (Data as of Jan 05, 2016)

Program Activity

Measure	Actual	1 Yr Ago	Variance %	
Unique Clients	13	13	0%	
Admits	1	1	0%	
Discharges	1	-		
Bed Days	1,067	1,187	-10%	

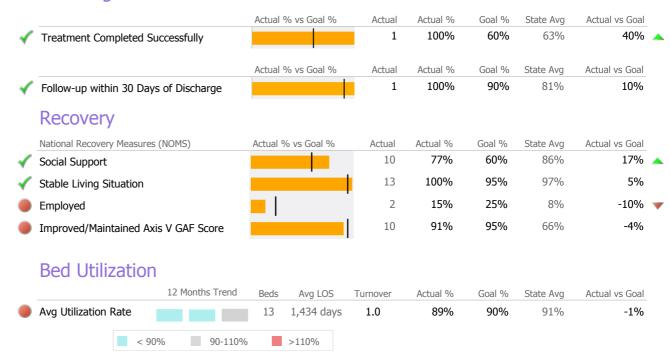
Data Submission Quality



Data Submitted to DMHAS by Month



Discharge Outcomes





^{*} State Avg based on 72 Active Supervised Apartments Programs

47 PierpontStGeriSupRes518-252

Supportive Environmental Living Facility Inc-SELF

Mental Health - Residential Services - Supervised Apartments

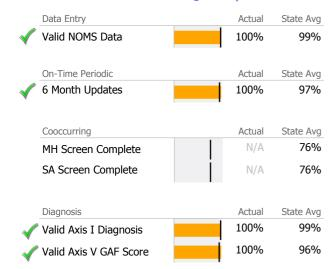
Connecticut Dept of Mental Health and Addiction Services Program Quality Dashboard

Reporting Period: July 2015 - September 2015 (Data as of Jan 05, 2016)

Program Activity

Measure	Actual	1 Yr Ago	Variance %
Unique Clients	12	12	0%
Admits	-	-	
Discharges	-	-	
Bed Days	1,104	1,104	0%

Data Submission Quality



Data Submitted to DMHAS by Month

		Jul	Aug	Sep	% Months Submitted
Admissions	5				0%
Discharges					0%
		1 or mo	re Recor	ds Subr	mitted to DMHAS

Discharge Outcomes

		Actual % vs Goal %	Actual	Actual %	Goal %	State Avg	Actual vs Goal	
	Treatment Completed Successfully		N/A	N/A	60%	63%	N/A	
		Actual % vs Goal %	Actual	Actual %	Goal %	State Avg	Actual vs Goal	
	Follow-up within 30 Days of Discharge		N/A	N/A	90%	81%	N/A	
	Recovery							
	National Recovery Measures (NOMS)	Actual % vs Goal %	Actual	Actual %	Goal %	State Avg	Actual vs Goal	
\checkmark	Social Support		10	83%	60%	86%	23%	_
√	Stable Living Situation		12	100%	95%	97%	5%	
	Improved/Maintained Axis V GAF Score		10	91%	95%	66%	-4%	
	Employed		0	0%	25%	8%	-25%	-
	Bed Utilization							
	12 Months Trend	Beds Avg LOS	Turnover	Actual %	Goal %	State Avg	Actual vs Goal	
√	Avg Utilization Rate	12 1,522 days	1.0	100%	90%	91%	10%	
	< 90% 90-110%	>110%						



^{*} State Avg based on 72 Active Supervised Apartments Programs