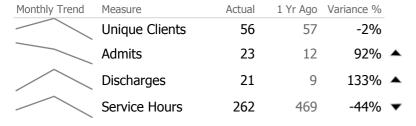
#### **Stafford Family Services**

Stafford, CT

Connecticut Dept of Mental Health and Addiction Services
Provider Quality Dashboard

Reporting Period: July 2015 - September 2015 (Data as of Jan 05, 2016)

# **Provider Activity**

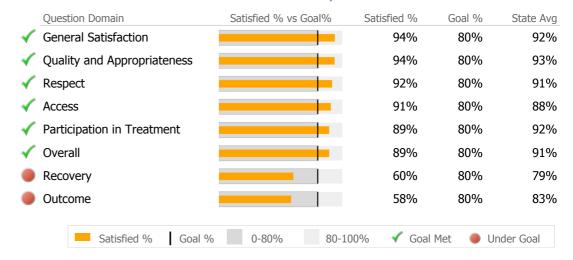




### Clients by Level of Care

Program Type	Level of Care Type	#	%
Addiction			
	Outpatient	56	100.0%

### Consumer Satisfaction Survey (Based on 65 FY15 Surveys)



## **Client Demographics**

Age	#	%	C+	ate Avg	Gender		#	%	Stat	te Avg
18-25 <mark> </mark>	9		51		Male		30	54%	Stat	58%
		16%		13%		'				
26-34	11	20%		22%	Female		26	46%		42%
35-44	10	18%		19%						
45-54	12	22%		24%						
55-64	11	20%		17%	Race		#	%	Stat	te Avg
65+	2	4%		5%	White/Caucasian		52	93%	•	66%
,					Asian		1	2%		1%
<b>Ethnicity</b>	#	%	Sta	te Avg	Black/African American		1	2%	•	16%
Non-Hispanic	55	98%	_	75%	Multiple Races		1	2%		1%
Hisp-Puerto Rican	1	2%		12%	Other		1	2%	•	13%
Hispanic-Cuban				0%	Am. Indian/Native Alaskan					0%
·					Hawaiian/Other Pacific Islander					0%
Hispanic-Mexican				1%	Unknown	i				3%
Hispanic-Other				6%	o i i i i i i i i i i i i i i i i i i i	l				370
Unknown				5%						
_	Unique C	Clients	St	ate Avg	▲ > 10% Over State Avg	▼ :	> 10% U	Inder St	tate A	vg

#### **Substance Abuse Outpt. 947200**

Stafford Family Services

Addiction - Outpatient - Standard Outpatient

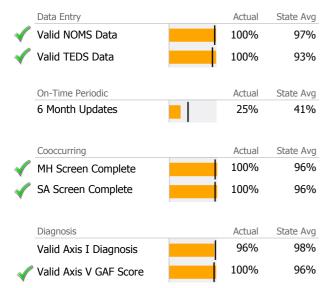
# Connecticut Dept of Mental Health and Addiction Services Program Quality Dashboard

Reporting Period: July 2015 - September 2015 (Data as of Jan 05, 2016)

# **Program Activity**

Measure	Actual	1 Yr Ago	Variance %	
Unique Clients	56	57	-2%	
Admits	23	12	92%	•
Discharges	21	9	133%	•
Service Hours	262	469	-44%	•

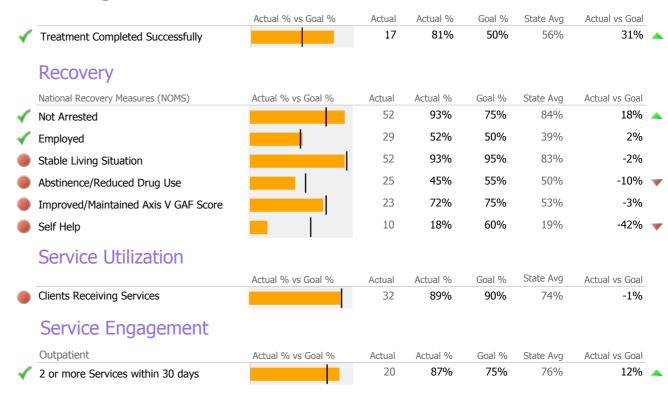
# **Data Submission Quality**



### Data Submitted to DMHAS by Month

		Jul	Aug	Sep	% Months Submitted	
Admissions					100%	
Discharges					100%	
Services					100%	
1 or more Records Submitted to DMHAS						

# **Discharge Outcomes**





<sup>\*</sup> State Avg based on 116 Active Standard Outpatient Programs