Connecticut Dept of Mental Health and Addiction Services
Provider Quality Dashboard

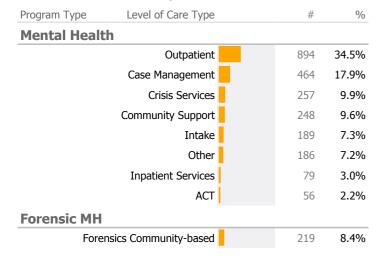
Reporting Period: July 2015 - September 2015 (Data as of Jan 05, 2016)

Provider Activity





Clients by Level of Care



Consumer Satisfaction Survey (Based on 268 FY15 Surveys)



Client Demographics

Age		# %	State Avg	Gender	#	%	State Avg
18-25	24	11%	13%	Male	1,284	56%	58%
26-34	30	7 16%	22%	Female 🔀	997	44%	42%
35-44	39	94 17%	19%				
45-54	52	28 23%	24%				
55-64	54	18 24%	17%	Race	#	%	State Avg
65+	19	97 9%	5%	White/Caucasian	863	39%	▼ 66%
•				Black/African American 📙	702	32%	1 6%
Ethnicity		# %	State Avg	Other 📙	580	26%	13 %
Non-Hispanic	1,59	1 70%	75%	Asian	20	1%	1%
Hisp-Puerto Rican	26	5 12%	12%	Unknown	20	1%	3%
Hispanic-Other	25	9 11%	6%	Multiple Races	10	0%	1%
Unknown	12	9 6%	5%	Hawaiian/Other Pacific Islander	8	0%	0%
·				Am. Indian/Native Alaskan	2	0%	0%
Hispanic-Mexican	2	6 1%	1%				
Hispanic-Cuban	1	1 0%	0%				
		Cl: I	I C	A 100/ O CL L A 3			
_	Unique	Clients	State Avg	▲ > 10% Over State Avg	▼ > 10% l	Jnder S	tate Avg

97 Middle St.Jail Div

Southwest Connecticut Mental Health System

Forensic MH - Forensics Community-based - Court Liaison-Jail Diversion

Connecticut Dept of Mental Health and Addiction Services Program Quality Dashboard

Reporting Period: July 2015 - September 2015 (Data as of Jan 05, 2016)

Program Activity

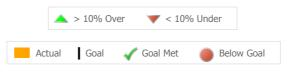
Measure	Actual	1 Yr Ago	Variance %	
Unique Clients	131	134	-2%	
Admits	76	74	3%	
Discharges	65	102	-36%	•
Service Hours	91	62	46%	•

Service Utilization

	Actual % vs Goal %	Actual	Actual %	Goal %	State Avg	Actual vs Goal
Clients Receiving Services		15	19%	90%	38%	-71% 🔻

Jail Diversion

	Actual % vs Goal %	Actual	Actual %	Goal %	State Avg	Actual vs Goal
√ Follow-up Service within 48 hours		11	50%	0%	17%	50%



^{*} State Avg based on 18 Active Court Liaison-Jail Diversion Programs

		Jul	Aug	Sep	% Months Submitted		
Admission	S				100%		
Discharge	5				100%		
Services					100%		
1 or more Records Submitted to DMHAS							

97 MIDDLE/CARE MGT

Southwest Connecticut Mental Health System

Mental Health - Case Management - Standard Case Management

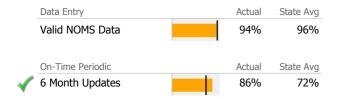
Connecticut Dept of Mental Health and Addiction Services Program Quality Dashboard

Reporting Period: July 2015 - September 2015 (Data as of Jan 05, 2016)

Program Activity

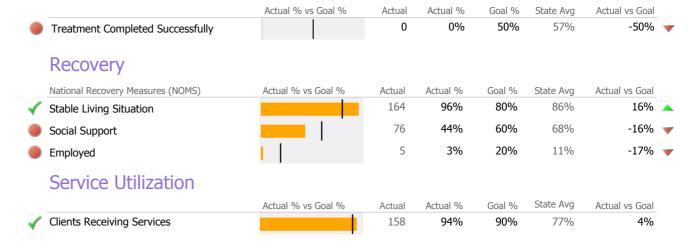
Measure	Actual	1 Yr Ago	Variance %	
Unique Clients	171	161	6%	
Admits	4	8	-50%	•
Discharges	3	5	-40%	•
Service Hours	767	285	169%	•

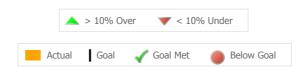
Data Submission Quality



Data Submitted to DMHAS by Month

	Jul	Aug	Sep	% Months Submitted			
Admissions				67%			
Discharges				67%			
Services				100%			
	1 or more Records Submitted to DMHAS						





^{*} State Avg based on 31 Active Standard Case Management Programs

97 Middle/Shltr Plus

Southwest Connecticut Mental Health System Mental Health - Other - Housing Assistance

Connecticut Dept of Mental Health and Addiction Services Program Quality Dashboard Reporting Period: July 2015 - September 2015 (Data as of Jan 05, 2016)

Program Activity

Measure	Actual	1 Yr Ago	Variance %	
Unique Clients	112	396	-72%	•
Admits	112	-		
Discharges	1	-		

Data Submitted to DMHAS by Month Submitted Month Submitted





^{*} State Avg based on 1 Active Housing Assistance Programs

97 MiddleSt.ForensCM

Southwest Connecticut Mental Health System

Mental Health - Case Management - Standard Case Management

Connecticut Dept of Mental Health and Addiction Services Program Quality Dashboard

Reporting Period: July 2015 - September 2015 (Data as of Jan 05, 2016)

Program Activity


Measure	Actual	1 Yr Ago	Variance %	
Unique Clients	2	64	-97%	•
Admits	-	11	-100%	•
Discharges	2	12	-83%	•
Service Hours	2	353	-99%	•

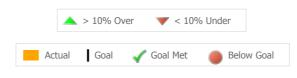
Data Submission Quality

Data Entry	 Actual	State Avg
Valid NOMS Data	95%	96%
On-Time Periodic	Actual	State Avg
6 Month Updates	N/A	72%

Data Submitted to DMHAS by Month

Jui	Aug	1	% Months Submitted
			0%
			33%
			33%
1 or mo	re Recor	rds Subr	nitted to DMHAS
	1 or mo	1 or more Recoil	1 or more Records Subr





^{*} State Avg based on 31 Active Standard Case Management Programs

ACT Middle Street Program 128B

Southwest Connecticut Mental Health System

Mental Health - ACT - Assertive Community Treatment

Connecticut Dept of Mental Health and Addiction Services Program Quality Dashboard

Reporting Period: July 2015 - September 2015 (Data as of Jan 05, 2016)

Program Activity

Measure	Actual	1 Yr Ago	Variance %	
Unique Clients	56	27	107%	•
Admits	1	5	-80%	•
Discharges	6	1	500%	•
Service Hours	965	284		

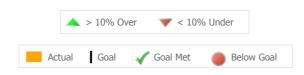
Data Submission Quality

Data Entry	Actual	State Avg
Valid NOMS Data	88%	97%
On-Time Periodic	Actual	State Avg
6 Month Updates	87%	77%
Cooccurring	Actual	State Avg
MH Screen Complete	50%	79%
SA Screen Complete	50%	74%
Diagnosis	Actual	State Avg
√ Valid Axis I Diagnosis	98%	92%
√ Valid Axis V GAF Score	93%	85%

Data Submitted to DMHAS by Month

Data	Jul	Aug	Sep	% Months Submitted				
Admissions				33%				
Discharges				67%				
Services				100%				
1 or more Records Submitted to DMHAS								

		Actual % vs Goal %	Actual	Actual %	Goal %	State Avg	Actual vs Goal	
	Treatment Completed Successfully		3	50%	65%	43%	-15%	_
		Actual % vs Goal %	Actual	Actual %	Goal %	State Avg	Actual vs Goal	
	No Re-admit within 30 Days of Discharge		5	83%	85%	93%	-2%	
		Actual % vs Goal %	Actual	Actual %	Goal %	State Avg	Actual vs Goal	
	Follow-up within 30 Days of Discharge		0	0%	90%	32%	-90%	•
	Recovery							
	National Recovery Measures (NOMS)	Actual % vs Goal %	Actual	Actual %	Goal %	State Avg	Actual vs Goal	
\checkmark	Stable Living Situation		41	73%	60%	88%	13%	_
√	Social Support		38	68%	60%	73%	8%	
	Employed		0	0%	15%	7%	-15%	_
	Improved/Maintained Axis V GAF Score		26	58%	85%	46%	-27%	_
	Service Utilization							
		Actual % vs Goal %	Actual	Actual %	Goal %	State Avg	Actual vs Goal	
\checkmark	Clients Receiving Services		50	100%	90%	97%	10%	



^{*} State Avg based on 10 Active Assertive Community Treatment Programs

BHH ADULT NAE

Data Entry

Southwest Connecticut Mental Health System Mental Health - Outpatient - Standard Outpatient

Connecticut Dept of Mental Health and Addiction Services Program Quality Dashboard

Reporting Period: July 2015 - September 2015 (Data as of Jan 05, 2016)

Program Activity

Measure	Actual	1 Yr Ago	Variance %
Unique Clients	0		
Admits	-	-	
Discharges	-	-	
Service Hours	_	_	

Data Submission Quality

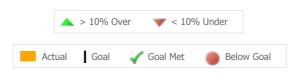
Valid NOMS Data		N/A	95%
On-Time Periodic		Actual	State Avg
6 Month Updates		N/A	67%
Cooccurring		Actual	State Avg
MH Screen Complete		N/A	78%
SA Screen Complete	i	N/A	76%

State Avg

Data Submitted to DMHAS by Month

	Jul	Aug	Sep	% Months Submitted
Admissions				0%
Discharges				0%
	1 or m	ore Recoi	rds Subr	nitted to DMHAS

	Actual % vs Goal %	Actual	Actual %	Goal %	State Avg	Actual vs Goal	
Treatment Completed Successfully		N/A	N/A	50%	38%	N/A	
Recovery							
National Recovery Measures (NOMS)	Actual % vs Goal %	Actual	Actual %	Goal %	State Avg	Actual vs Goal	
Employed		N/A	N/A	30%	19%	-30%	_
Improved/Maintained Axis V GAF Score		N/A	N/A	75%	48%	-75%	V
Social Support	'	N/A	N/A	60%	65%	-60%	_
Stable Living Situation	· 1	N/A	N/A	95%	83%	-95%	V
Service Utilization							
	Actual % vs Goal %	Actual	Actual %	Goal %	State Avg	Actual vs Goal	
Clients Receiving Services		N/A	N/A	90%	71%	N/A	_



^{*} State Avg based on 93 Active Standard Outpatient Programs

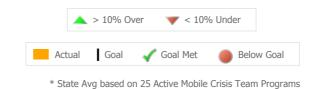
Program Activity

Measure	Actual	1 Yr Ago	Variance %	
Unique Clients	174	104	67%	•
Admits	198	110	80%	•
Discharges	199	111	79%	•

Crisis

	Actual % vs Goal %	Actual	Actual %	Goal %	State Avg	Actual vs Goal	
Evaluation within 1.5 hours of Request		0	0%	75%	65%	-75%	_
Community Location Evaluation		96	98%	80%	56%	18%	_
Follow-up Service within 48 hours		0	0%	90%	49%	-90%	_





BPT Ctrl AIP PICU 1

Southwest Connecticut Mental Health System Mental Health - Inpatient Services - Acute Psychiatric

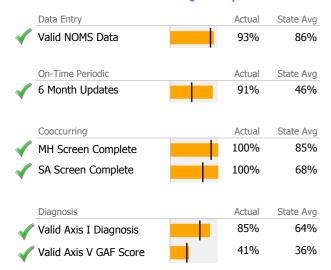
Connecticut Dept of Mental Health and Addiction Services Program Quality Dashboard

Reporting Period: July 2015 - September 2015 (Data as of Jan 05, 2016)

Program Activity

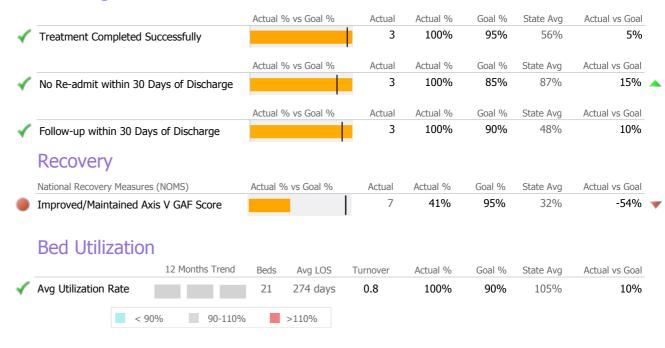
Measure	Actual	1 Yr Ago	Variance %
Unique Clients	27	29	-7%
Admits	6	8	-25% 🔻
Discharges	3	4	-25% 🔻
Transfers - In	1	-	
Transfers - Out	3	4	-25% 🔻
Bed Days	1,928	1,911	1%

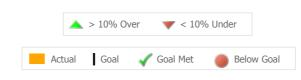
Data Submission Quality



Data Submitted to DMHAS by Month







^{*} State Avg based on 29 Active Acute Psychiatric Programs

Bpt Ctrl AIP PICU 2

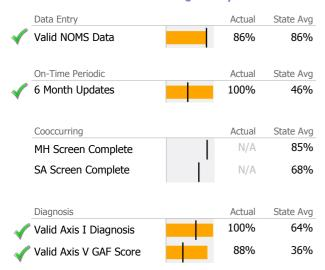
Southwest Connecticut Mental Health System Mental Health - Inpatient Services - Acute Psychiatric Connecticut Dept of Mental Health and Addiction Services Program Quality Dashboard

Reporting Period: July 2015 - September 2015 (Data as of Jan 05, 2016)

Program Activity

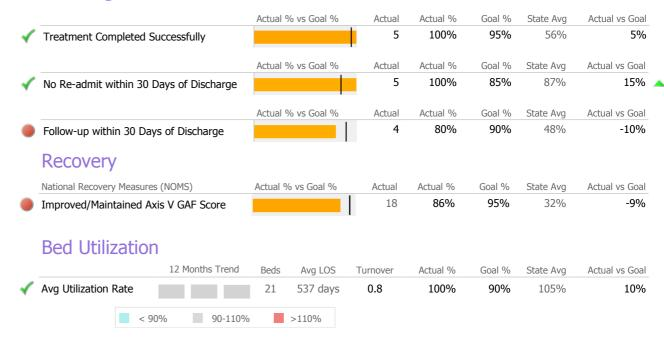
Measure	Actual	1 Yr Ago	Variance %	
Unique Clients	26	25	4%	
Admits	-	-		
Discharges	5	4	25%	•
Transfers - In	5	5	0%	
Bed Days	1,928	1,929	0%	

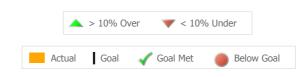
Data Submission Quality



Data Submitted to DMHAS by Month





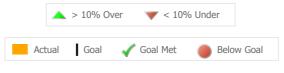


^{*} State Avg based on 29 Active Acute Psychiatric Programs

Program Activity

Measure	Actual	1 Yr Ago	Variance %	
Unique Clients	32	35	-9%	
Admits	13	20	-35%	•
Discharges	10	16	-38%	•
Service Hours	122	124	-2%	

	Jul	Aug	Sep	% Months Submitted		
Admissions				100%		
Discharges				100%		
Services				100%		
	1 or mo	1 or more Records Submitted to DMHAS				




^{*} State Avg based on 14 Active Other Programs

Program Activity

Measure	Actual	1 Yr Ago	Variance %	
Unique Clients	84	81	4%	
Admits	8	11	-27%	•
Discharges	9	6	50%	•
Service Hours	3,379	2,780	22%	•

Data Submission Quality



Data Submitted to DMHAS by Month

Data	Jul	Aug	Sep	% Months Submitted	IL		
Admissions				100%			
Discharges				100%			
Services				100%			
1 or more Records Submitted to DMHAS							





^{*} State Avg based on 93 Active Standard Outpatient Programs


Bridgeport Diagnosis and Evaluation CTR

Southwest Connecticut Mental Health System Mental Health - Intake - Central Intake Connecticut Dept of Mental Health and Addiction Services
Program Quality Dashboard
Reporting Period: July 2015 - September 2015 (Data as of Jan 05, 2016)

Program Activity

Measure	Actual	1 Yr Ago	Variance %	
Unique Clients	144	256	-44%	•
Admits	84	96	-13%	•
Discharges	84	123	-32%	•
Service Hours	609	386	58%	•

	Jul	Aug	Sep	% Months Submitted			
Admissions				100%			
Discharges				100%			
Services				100%			
	1 or mo	1 or more Records Submitted to DMHAS					



^{*} State Avg based on 10 Active Central Intake Programs

Bridgeport Liaison Program

Southwest Connecticut Mental Health System

Mental Health - Other - Other Rep

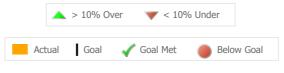
Connecticut Dept of Mental Health and Addiction Services Program Quality Dashboard

Reporting Period: July 2015 - September 2015 (Data as of Jan 05, 2016)

Program Activity

Measure	Actual	1 Yr Ago	Variance %	
Unique Clients	12	1	1100%	•
Admits	5	1	400%	•
Discharges	2	1	100%	•
Service Hours	60	_		

		Jul	Aug	Sep	% Months Submitted	
Admissions					100%	
Discharges					67%	
Services					100%	
	1 or more Records Submitted to DMHAS					



^{*} State Avg based on 14 Active Other Programs

Care Management Srvs

Southwest Connecticut Mental Health System

Mental Health - Case Management - Standard Case Management

Connecticut Dept of Mental Health and Addiction Services Program Quality Dashboard

Reporting Period: July 2015 - September 2015 (Data as of Jan 05, 2016)

Program Activity

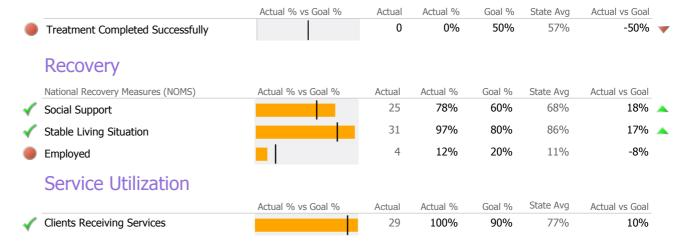
Measure	Actual	1 Yr Ago	Variance %	
Unique Clients	32	32	0%	
Admits	3	1	200%	•
Discharges	3	2	50%	•
Service Hours	461	243	90%	•

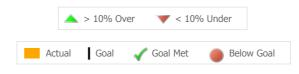
Data Submission Quality

Data Entry	Actual	State Avg
Valid NOMS Data	88%	96%
On-Time Periodic	Actual	State Avg
6 Month Updates	100%	72%

Data Submitted to DMHAS by Month

		Jul	Aug	Sep	% Months Submitted		
Admissions	_				67%		
Discharges					67%		
Services					100%		
	1	1 or more Records Submitted to DMHAS					





^{*} State Avg based on 31 Active Standard Case Management Programs

Clinical Services Unit

Southwest Connecticut Mental Health System Mental Health - Outpatient - Standard Outpatient

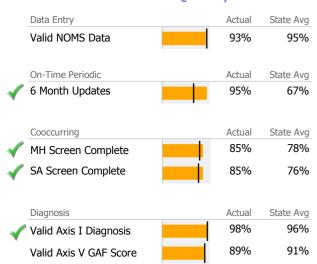
Connecticut Dept of Mental Health and Addiction Services Program Quality Dashboard

Reporting Period: July 2015 - September 2015 (Data as of Jan 05, 2016)

Program Activity

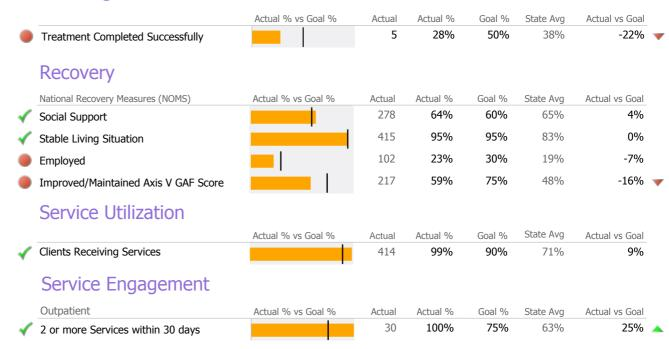
Measure	Actual	1 Yr Ago	Variance %	
Unique Clients	435	412	6%	
Admits	30	26	15%	•
Discharges	18	37	-51%	•
Service Hours	4,530	1,531	196%	•

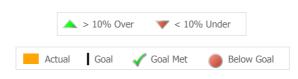
Data Submission Quality



Data Submitted to DMHAS by Month

	Jul	Aug	Sep	% Months Submitted			
Admissions				100%			
Discharges				100%			
Services				100%			
1 or more Records Submitted to DMHAS							





^{*} State Avg based on 93 Active Standard Outpatient Programs

CO-OCCURRING TREATMENT UNIT

Southwest Connecticut Mental Health System

Mental Health - Inpatient Services - Acute Psychiatric


Connecticut Dept of Mental Health and Addiction Services Program Quality Dashboard

Reporting Period: July 2015 - September 2015 (Data as of Jan 05, 2016)

Program Activity

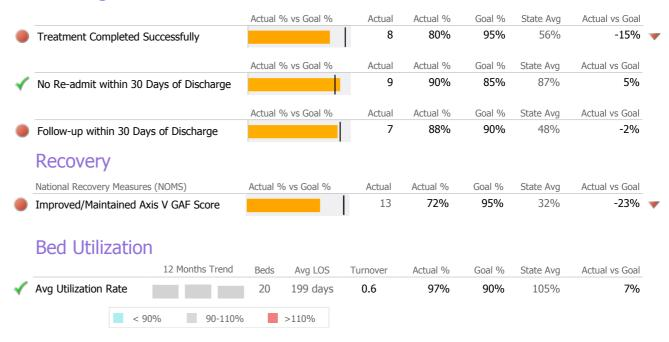
Measure	Actual	1 Yr Ago	Variance %	
Unique Clients	32	26	23%	•
Admits	12	7	71%	•
Discharges	10	6	67%	•
Transfers - Out	3	1	200%	•
Bed Days	1,779	1,825	-3%	

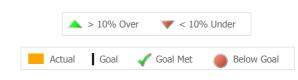
Data Submission Quality



Data Submitted to DMHAS by Month

		Jul	Aug	Sep	% Months Submitted
Admissions	5				100%
Discharges	5				100%
		1 or mo	re Recor	ds Subn	nitted to DMHAS





^{*} State Avg based on 29 Active Acute Psychiatric Programs

CORP Post-Release

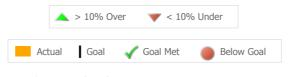
Southwest Connecticut Mental Health System Forensic MH - Forensics Community-based - Re-entry Programs Connecticut Dept of Mental Health and Addiction Services Program Quality Dashboard

Reporting Period: July 2015 - September 2015 (Data as of Jan 05, 2016)

Program Activity

Measure	Actual	1 Yr Ago	Variance %
Unique Clients	0		
Admits	-	-	
Discharges	-	-	
Service Hours	-	-	

Admissions 0% Discharges 0%		Jul	Aug	Sep	% Months Submitted
	Admissions				0%
1 or mara Pacarda Submitted to DMHAS	Discharges				0%
		1 or mo	ro Docor	de Subr	mitted to DMHAS



^{*} State Avg based on 2 Active Re-entry Programs Programs

Crisis Outreach

Southwest Connecticut Mental Health System Mental Health - Crisis Services - Mobile Crisis Team Connecticut Dept of Mental Health and Addiction Services Program Quality Dashboard

Reporting Period: July 2015 - September 2015 (Data as of Jan 05, 2016)

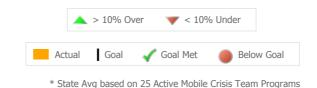
Program Activity

Measure	Actual	1 Yr Ago	Variance %	
Unique Clients	15	13	15%	•
Admits	16	10	60%	•
Discharges	13	12	8%	

Crisis







Program Activity

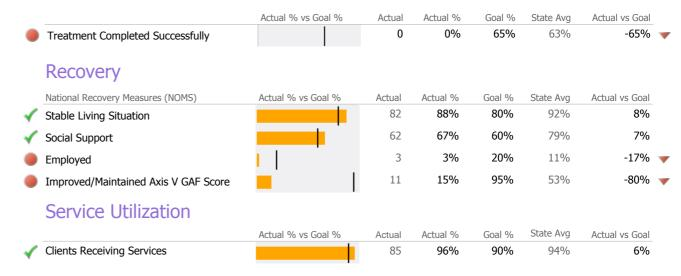
Measure	Actual	1 Yr Ago	Variance %	
Unique Clients	92	101	-9%	
Admits	8	5	60%	•
Discharges	4	17	-76%	•
Service Hours	975	608	60%	•

Data Submission Quality

Data Entry		Actual	State Avg
Valid NOMS Data		88%	97%
On-Time Periodic		Actual	State Avg
6 Month Updates		89%	92%
Cooccurring		Actual	State Avg
✓ MH Screen Complet	:e	100%	83%
✓ SA Screen Complete	e i	100%	82%
•			
Diagnosis		Actual	State Avg
Valid Axis I Diagnos	sis	95%	96%
Valid Axis V GAF Sc	ore	86%	92%

Data Submitted to DMHAS by Month

Data	Jul	Aug	Sep	% Months Submitted	10110	
Admissions				100%		
Discharges				67%		
Services				100%		
1 or more Records Submitted to DMHAS						





^{*} State Avg based on 40 Active CSP Programs

Program Activity

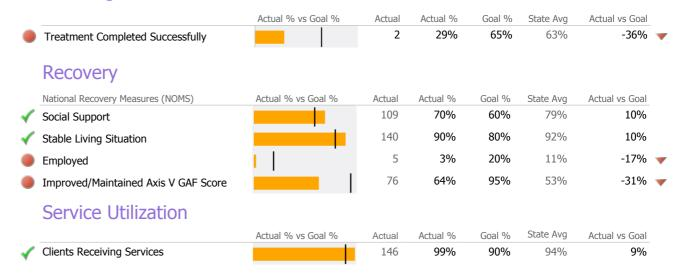
Measure	Actual	1 Yr Ago	Variance %	
Unique Clients	155	135	15%	•
Admits	22	18	22%	•
Discharges	7	15	-53%	•
Service Hours	4,862	1,152		

Data Submission Quality

Data Entry	Actual	State Avg
Valid NOMS Data	94%	97%
On-Time Periodic	Actual	State Avg
6 Month Updates	87%	92%
Cooccurring	Actual	State Avg
✓ MH Screen Complete	90%	83%
SA Screen Complete	95%	82%
Diagnosis	Actual	State Avg
√ Valid Axis I Diagnosis	97%	96%
√ Valid Axis V GAF Score	96%	92%

Data Submitted to DMHAS by Month

Data	Jul	Aug	Sep	% Months Submitted	10116
Admissions				100%	
Discharges				67%	
Services				100%	
	1 or m	nore Record	ds Sub	omitted to DMHAS	





^{*} State Avg based on 40 Active CSP Programs

FSD - Clinical Services Unit 1

Southwest Connecticut Mental Health System Mental Health - Outpatient - Standard Outpatient

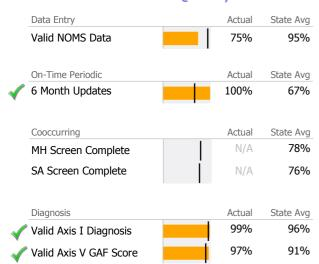
Connecticut Dept of Mental Health and Addiction Services Program Quality Dashboard

Reporting Period: July 2015 - September 2015 (Data as of Jan 05, 2016)

Program Activity

Measure	Actual	1 Yr Ago	Variance %	
Unique Clients	147	244	-40%	\blacksquare
Admits	2	30	-93%	•
Discharges	13	34	-62%	•
Service Hours	925	743	24%	•

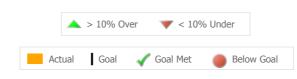
Data Submission Quality



Data Submitted to DMHAS by Month

	Jul Aug	Sep	% Months Submitted	IL
Admissions			33%	
Discharges			100%	
Services			100%	
	1 or more Record	s Sub	mitted to DMHAS	





^{*} State Avg based on 93 Active Standard Outpatient Programs

FSD - Clinical Services Unit 2

Southwest Connecticut Mental Health System

Mental Health - Case Management - Standard C

Mental Health - Case Management - Standard Case Management

Connecticut Dept of Mental Health and Addiction Services Program Quality Dashboard

Reporting Period: July 2015 - September 2015 (Data as of Jan 05, 2016)

Program Activity

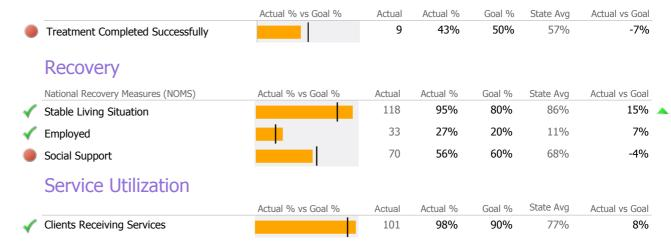
Measure	Actual	1 Yr Ago	Variance %
Unique Clients	124		
Admits	21	-	
Discharges	21	-	
Service Hours	617	_	

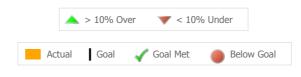
Data Submission Quality

Data Entry	Actual	State Avg
Valid NOMS Data	90%	96%
On-Time Periodic	Actual	State Avg
6 Month Updates	97%	72%

Data Submitted to DMHAS by Month

	Jul	Aug	Sep	% Months Submitted
Admissions				100%
Discharges				100%
Services				100%
	1 or mo	re Recor	ds Subr	mitted to DMHAS





^{*} State Avg based on 31 Active Standard Case Management Programs

FSD Jail Div

Southwest Connecticut Mental Health System

Forensic MH - Forensics Community-based - Court Liaison-Jail Diversion

Connecticut Dept of Mental Health and Addiction Services Program Quality Dashboard

Reporting Period: July 2015 - September 2015 (Data as of Jan 05, 2016)

Program Activity

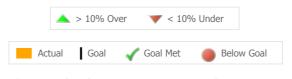
Measure	Actual	1 Yr Ago	Variance %
Unique Clients	89	86	3%
Admits	55	43	28% 🔺
Discharges	59	38	55% 🔺
Service Hours	160	153	4%

Service Utilization




Jail Diversion

	Actual % vs Goal %	Actual	Actual %	Goal %	State Avg	Actual vs Goal	
√ Follow-up Service within 48 hours		16	84%	0%	17%	84%	_



^{*} State Avg based on 18 Active Court Liaison-Jail Diversion Programs

Data Submitted to DMHAS by Month Submitted William Sep % Months Submitted

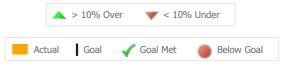


Program Activity

Measure	Actual	1 Yr Ago	Variance %	
Unique Clients	19	4	375%	•
Admits	2	-		
Discharges	4	-		
Service Hours	171	21		

Data Submitted to DMHAS by Month Jul Aug Sep Month Months Submitted





^{*} State Avg based on 14 Active Other Programs

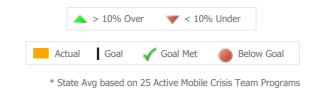
Program Activity

Measure	Actual	1 Yr Ago	Variance %	
Unique Clients	70	105	-33%	•
Admits	67	107	-37%	•
Discharges	64	104	-38%	•

Crisis

	Actual % vs Goal %	Actual	Actual %	Goal %	State Avg	Actual vs Goal	
Evaluation within 1.5 hours of Request		42	64%	75%	65%	-11%	_
Community Location Evaluation		62	94%	80%	56%	14%	_
Follow-up Service within 48 hours		8	80%	90%	49%	-10%	





FSD Norwalk Res Tran


Southwest Connecticut Mental Health System Mental Health - Other - Other Connecticut Dept of Mental Health and Addiction Services Program Quality Dashboard

Reporting Period: July 2015 - September 2015 (Data as of Jan 05, 2016)

Program Activity

Measure	Actual	1 Yr Ago	Variance %	
Unique Clients	12	11	9%	
Admits	7	4	75%	•
Discharges	4	3	33%	•
Service Hours	7	7	6%	



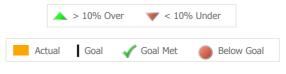


^{*} State Avg based on 14 Active Other Programs

Program Activity

Measure	Actual	1 Yr Ago	Variance %	
Unique Clients	1	112	-99%	•
Admits	-	-		
Discharges	1	1	0%	
Service Hours	_	_		

	Jui	Aug	Sep	% Months Submitted
Admissions				0%
Discharges				33%
Services				0%
	1 or mo	re Recoi	rds Subr	nitted to DMHAS



^{*} State Avg based on 14 Active Other Programs

FSD Triage Program

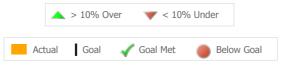
Southwest Connecticut Mental Health System Mental Health - Intake - Central Intake Connecticut Dept of Mental Health and Addiction Services Program Quality Dashboard

Reporting Period: July 2015 - September 2015 (Data as of Jan 05, 2016)

Program Activity

Measure	Actual	1 Yr Ago	Variance %
Unique Clients	36		
Admits	34	-	
Discharges	34	-	
Service Hours	161	-	

		lul	Aug	Sep	% Months Submitted		
Admissions					100%		
Discharges					100%		
Services					100%		
	1 0	1 or more Records Submitted to DMHAS					



^{*} State Avg based on 10 Active Central Intake Programs

FSD Young Adult Service Program

Southwest Connecticut Mental Health System

Mental Health - Outpatient - Standard Outpatient

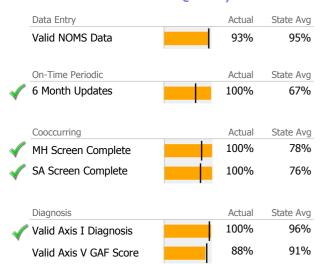
Connecticut Dept of Mental Health and Addiction Services Program Quality Dashboard

Reporting Period: July 2015 - September 2015 (Data as of Jan 05, 2016)


Program Activity

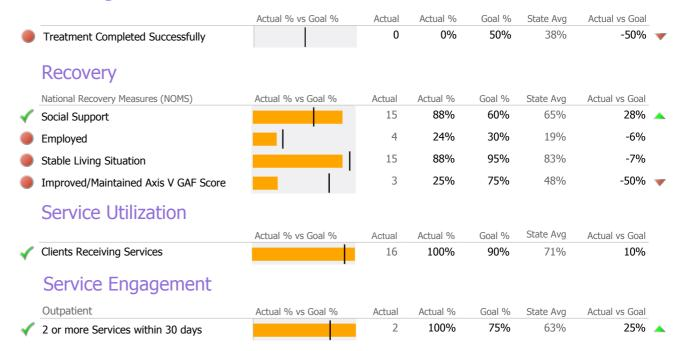
Measure	Actual	1 Yr Ago	Variance %	
Unique Clients	17	20	-15%	\blacksquare
Admits	2	1	100%	•
Discharges	1	1	0%	
Service Hours	293	263	11%	•

Data Submission Quality



Data Submitted to DMHAS by Month







^{*} State Avg based on 93 Active Standard Outpatient Programs

Southwest Connecticut Mental Health System

Mental Health - Crisis Services - Mobile Crisis Team

Connecticut Dept of Mental Health and Addiction Services Program Quality Dashboard

Reporting Period: July 2015 - September 2015 (Data as of Jan 05, 2016)

Program Activity

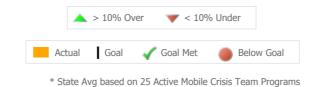
Measure	Actual	1 Yr Ago	Variance %	
Unique Clients	1	3	-67%	•
Admits	-	2	-100%	•
Discharges	-	2	-100%	•

Crisis

	Actual % vs Goal %	Actual	Actual %	Goal %	State Avg	Actual vs Goal	
Evaluation within 1.5 hours of Request		0	0%	75%	65%	-75%	V
Community Location Evaluation		0	0%	80%	56%	-80%	V
Follow-up Service within 48 hours		0	0%	90%	49%	-90%	_

Data Submitted to DMHAS by Month Jul Aug Sep % Months Submitted Admissions Discharges 0%

1 or more Records Submitted to DMHAS



Immediate Service Ctr

Southwest Connecticut Mental Health System Mental Health - Intake - Central Intake Connecticut Dept of Mental Health and Addiction Services Program Quality Dashboard

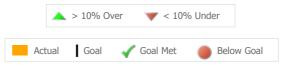
Reporting Period: July 2015 - September 2015 (Data as of Jan 05, 2016)

Program Activity

Measure	Actual	1 Yr Ago	Variance %	
Unique Clients	5	145	-97%	\blacksquare
Admits	-	70	-100%	•
Discharges	3	65	-95%	•
Service Hours	-	348	-100%	•

Data Submitted to DMHAS by Month Submitted Month Submitted





^{*} State Avg based on 10 Active Central Intake Programs

Main Access CM

Southwest Connecticut Mental Health System Mental Health - Case Management - Standard Case Management Connecticut Dept of Mental Health and Addiction Services Program Quality Dashboard

Reporting Period: July 2015 - September 2015 (Data as of Jan 05, 2016)

Program Activity

Measure	Actual	1 Yr Ago	Variance %	
Unique Clients	0	43		•
Admits	-	-		
Discharges	-	21	-100%	•
Service Hours	_	102	-100%	•

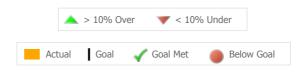
Data Submission Quality

Data Entry	Actual	State Avg
Valid NOMS Data	N/A	96%
On-Time Periodic	Actual	State Avg
6 Month Updates	N/A	72%

Data Submitted to DMHAS by Month

	Jui	Aug	Sep	% Months Submitted
Admissions				0%
Discharges				0%
	1 or mo	ro Docor	de Cubr	nitted to DMHAS
	1 01 1110	ie Recoi	us Subi	IIILLEU LO DIVITAS

	Actual % vs Goal %	Actual	Actual %	Goal %	State Avg	Actual vs Goal	
Treatment Completed Successfully		N/A	N/A	50%	57%	N/A	
Recovery							
National Recovery Measures (NOMS)	Actual % vs Goal %	Actual	Actual %	Goal %	State Avg	Actual vs Goal	
Employed		N/A	N/A	20%	11%	-20%	_
Social Support		N/A	N/A	60%	68%	-60%	_
Stable Living Situation		N/A	N/A	80%	86%	-80%	_
Service Utilization							
	Actual % vs Goal %	Actual	Actual %	Goal %	State Avg	Actual vs Goal	
Clients Receiving Services		N/A	N/A	90%	77%	N/A	_

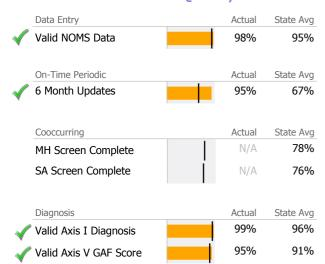


^{*} State Avg based on 31 Active Standard Case Management Programs

Program Activity

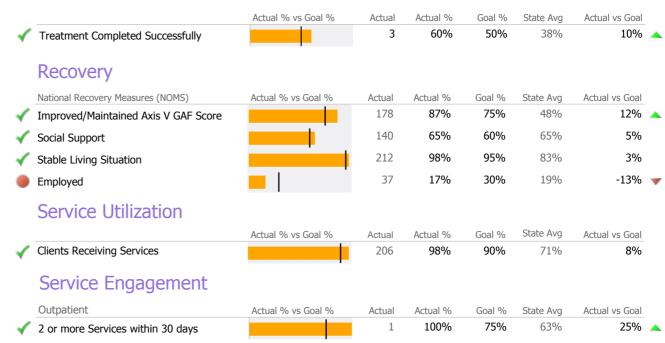
Measure	Actual	1 Yr Ago	Variance %	
Unique Clients	215	231	-7%	
Admits	1	1	0%	
Discharges	5	7	-29%	•
Service Hours	465	368	26%	•

Data Submission Quality



Data Submitted to DMHAS by Month







^{*} State Avg based on 93 Active Standard Outpatient Programs

New SWMHS Preadmit


Southwest Connecticut Mental Health System Mental Health - Intake - Central Intake Connecticut Dept of Mental Health and Addiction Services Program Quality Dashboard

Reporting Period: July 2015 - September 2015 (Data as of Jan 05, 2016)

Program Activity

Measure	Actual	1 Yr Ago	Variance %	
Unique Clients	0	9		•
Admits	-	9	-100%	•
Discharges	-	8	-100%	•
Service Hours	-	3	-100%	•

	Jul	Aug	Sep	% Months Submitted	
Admissions				0%	
Discharges				0%	
	1 or more Records Submitted to DMHAS				



^{*} State Avg based on 10 Active Central Intake Programs

The Clinic

Southwest Connecticut Mental Health System

Mental Health - Case Management - Standard Case Management

Connecticut Dept of Mental Health and Addiction Services Program Quality Dashboard

Reporting Period: July 2015 - September 2015 (Data as of Jan 05, 2016)

Program Activity

Measure	Actual	1 Yr Ago	Variance %	
Unique Clients	136	162	-16%	•
Admits	3	11	-73%	•
Discharges	3	10	-70%	•
Service Hours	425	309	38%	•

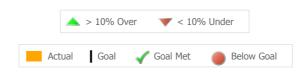
Data Submission Quality

Data Entry	Actual	State Avg
Valid NOMS Data	93%	96%
On-Time Periodic	Actual	State Avg
6 Month Updates	100%	72%

Data Submitted to DMHAS by Month







^{*} State Avg based on 31 Active Standard Case Management Programs