Office of Forensic Evaluation

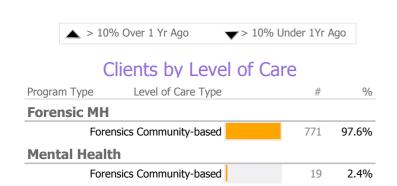
Middletown, CT

Connecticut Dept of Mental Health and Addiction Services
Provider Quality Dashboard

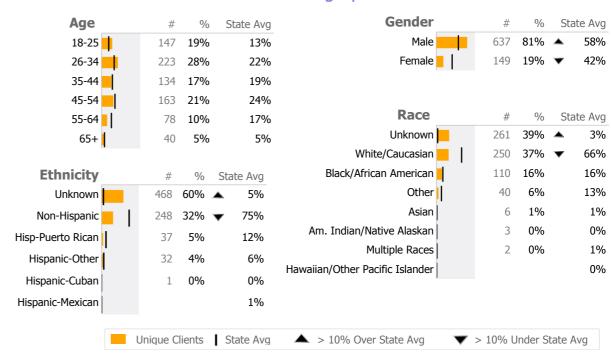
Reporting Period: July 2015 - September 2015 (Data as of Jan 05, 2016)

Provider Activity

Monthly Trend	Measure	Actual	1 Yr Ago	Variance %
	Unique Clients	786	748	5%
	Admits	283	259	9%
	Discharges	223	228	-2%
	Service Hours		-	



Client Demographics



Survey Data Not Available

OFE - Bridgeport

Office of Forensic Evaluation

Forensic MH - Forensics Community-based - Office of Forensic Evaluation

Connecticut Dept of Mental Health and Addiction Services Program Quality Dashboard

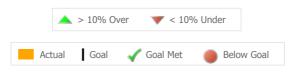
Reporting Period: July 2015 - September 2015 (Data as of Jan 05, 2016)

Program Activity

Measure	Actual	1 Yr Ago	Variance %	
Unique Clients	117	106	10%	•
Admits	71	73	-3%	
Discharges	47	58	-19%	•

Data Submitted to DMHAS by Month

	Jul Aug	Sep % Mont	hs Submitted
Admissions			100%
Discharges			100%
	1 or more Record	ds Submitted to D	DMHAS



^{*} State Avg based on 7 Active Office of Forensic Evaluation Programs

OFE - Bridgeport2

Office of Forensic Evaluation

Mental Health - Forensics Community-based - Office of Forensic Evaluation

Connecticut Dept of Mental Health and Addiction Services Program Quality Dashboard

Reporting Period: July 2015 - September 2015 (Data as of Jan 05, 2016)

Program Activity

Measure	Actual	1 Yr Ago	Variance %	
Unique Clients	0	1		•
Admits	-	1	-100%	•
Discharges	_	1	-100%	•





^{*} State Avg based on 0 Active Office of Forensic Evaluation Programs

OFE - Bridgeport3

Office of Forensic Evaluation

Mental Health - Forensics Community-based - Office of Forensic Evaluation

Connecticut Dept of Mental Health and Addiction Services Program Quality Dashboard

Reporting Period: July 2015 - September 2015 (Data as of Jan 05, 2016)

Program Activity

Measure	Actual	1 Yr Ago	Variance %
Unique Clients	0		
Admits	-	-	
Discharges	-	-	





^{*} State Avg based on 0 Active Office of Forensic Evaluation Programs

OFE - Central Ops

Office of Forensic Evaluation

Forensic MH - Forensics Community-based - Office of Forensic Evaluation

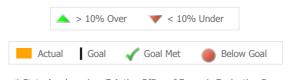
Connecticut Dept of Mental Health and Addiction Services Program Quality Dashboard

Reporting Period: July 2015 - September 2015 (Data as of Jan 05, 2016)

Program Activity

Measure	Actual	1 Yr Ago	Variance %	
Unique Clients	2	3	-33%	•
Admits	-	1	-100%	•
Discharges	_	1	-100%	•





^{*} State Avg based on 7 Active Office of Forensic Evaluation Programs

OFE - Central Ops 3

Office of Forensic Evaluation

Mental Health - Forensics Community-based - Office of Forensic Evaluation

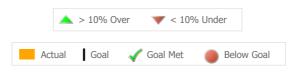
Connecticut Dept of Mental Health and Addiction Services Program Quality Dashboard

Reporting Period: July 2015 - September 2015 (Data as of Jan 05, 2016)

Program Activity

Measure	Actual	1 Yr Ago	Variance %
Unique Clients	0		
Admits	-	-	
Discharges	-	-	





^{*} State Avg based on 0 Active Office of Forensic Evaluation Programs

OFE - Central Ops2

Office of Forensic Evaluation

Mental Health - Forensics Community-based - Office of Forensic Evaluation

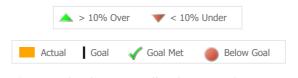
Connecticut Dept of Mental Health and Addiction Services Program Quality Dashboard

Reporting Period: July 2015 - September 2015 (Data as of Jan 05, 2016)

Program Activity

Measure	Actual	1 Yr Ago	Variance %
Unique Clients	0		
Admits	-	-	
Discharges	-	-	





^{*} State Avg based on 0 Active Office of Forensic Evaluation Programs

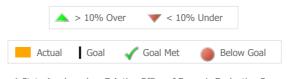
Office of Forensic Evaluation

Reporting Period: July 2015 - September 2015 (Data as of Jan 05, 2016)

Program Activity

Measure	Actual	1 Yr Ago	Variance %	
Unique Clients	197	178	11%	•
Admits	96	75	28%	•
Discharges	78	62	26%	•





^{*} State Avg based on 7 Active Office of Forensic Evaluation Programs

OFE - Hartford2

Office of Forensic Evaluation

Mental Health - Forensics Community-based - Office of Forensic Evaluation

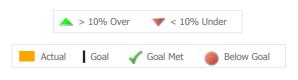
Connecticut Dept of Mental Health and Addiction Services Program Quality Dashboard

Reporting Period: July 2015 - September 2015 (Data as of Jan 05, 2016)

Program Activity

Measure	Actual	1 Yr Ago	Variance %	
Unique Clients	16	2	700%	•
Admits	11	2	450%	•
Discharges	7	2	250%	•





^{*} State Avg based on 0 Active Office of Forensic Evaluation Programs

OFE - Hartford3

Office of Forensic Evaluation

Mental Health - Forensics Community-based - Office of Forensic Evaluation

Connecticut Dept of Mental Health and Addiction Services Program Quality Dashboard


Reporting Period: July 2015 - September 2015 (Data as of Jan 05, 2016)

Program Activity

Measure	Actual	1 Yr Ago	Variance %
Unique Clients	2		
Admits	2	-	
Discharges	1	-	

Data Submitted to DMHAS by Month Jul Aug Sep Month Months Submitted






^{*} State Avg based on 0 Active Office of Forensic Evaluation Programs

Reporting Period: July 2015 - September 2015 (Data as of Jan 05, 2016)

Program Activity

Measure	Actual	1 Yr Ago	Variance %	
Unique Clients	416	419	-1%	
Admits	52	62	-16%	•
Discharges	46	58	-21%	•





^{*} State Avg based on 7 Active Office of Forensic Evaluation Programs

OFE - New Haven2

Office of Forensic Evaluation

Mental Health - Forensics Community-based - Office of Forensic Evaluation

Connecticut Dept of Mental Health and Addiction Services Program Quality Dashboard

Reporting Period: July 2015 - September 2015 (Data as of Jan 05, 2016)

Program Activity

Measure	Actual	1 Yr Ago	Variance %
Unique Clients	1		
Admits	1	-	
Discharges	1	-	





^{*} State Avg based on 0 Active Office of Forensic Evaluation Programs

OFE - New Haven3

Office of Forensic Evaluation

Mental Health - Forensics Community-based - Office of Forensic Evaluation

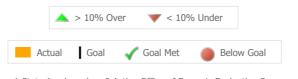
Connecticut Dept of Mental Health and Addiction Services Program Quality Dashboard

Reporting Period: July 2015 - September 2015 (Data as of Jan 05, 2016)

Program Activity

Measure	Actual	1 Yr Ago	Variance %
Unique Clients	0		
Admits	-	-	
Discharges	-	-	





^{*} State Avg based on 0 Active Office of Forensic Evaluation Programs

Forensic MH - Forensics Community-based - Office of Forensic Evaluation

Connecticut Dept of Mental Health and Addiction Services Program Quality Dashboard

Reporting Period: July 2015 - September 2015 (Data as of Jan 05, 2016)

Program Activity

Measure	Actual	1 Yr Ago	Variance %	
Unique Clients	67	67	0%	
Admits	50	44	14%	•
Discharges	43	46	-7%	





^{*} State Avg based on 7 Active Office of Forensic Evaluation Programs

OFE - Norwich 2

Office of Forensic Evaluation

Mental Health - Forensics Community-based - Office of Forensic Evaluation


Connecticut Dept of Mental Health and Addiction Services Program Quality Dashboard

Reporting Period: July 2015 - September 2015 (Data as of Jan 05, 2016)

Program Activity

Measure	Actual	1 Yr Ago	Variance %	
Unique Clients	0	1		•
Admits	-	1	-100%	•
Discharges	_	_		





^{*} State Avg based on 0 Active Office of Forensic Evaluation Programs

OFE - Norwich 3

Office of Forensic Evaluation

Mental Health - Forensics Community-based - Office of Forensic Evaluation

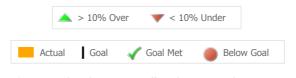
Connecticut Dept of Mental Health and Addiction Services Program Quality Dashboard

Reporting Period: July 2015 - September 2015 (Data as of Jan 05, 2016)

Program Activity

Measure	Actual	1 Yr Ago	Variance %
Unique Clients	0		
Admits	-	-	
Discharges	-	-	





^{*} State Avg based on 0 Active Office of Forensic Evaluation Programs