
### **Human Resource Development Agency**

Naugatuck, CT

Connecticut Dept of Mental Health and Addiction Services Provider Quality Dashboard

Reporting Period: July 2015 - September 2015 (Data as of Jan 05, 2016)



Survey Data Not Available

#### **Discovery Drop In Ctr 511-280**

Human Resource Development Agency

Mental Health - Social Rehabilitation - Social Rehabilitation

Connecticut Dept of Mental Health and Addiction Services Program Quality Dashboard

Reporting Period: July 2015 - September 2015 (Data as of Jan 05, 2016)

# **Program Activity**

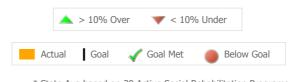
Measure	Actual	1 Yr Ago	Variance %	
Unique Clients	249	231	8%	
Admits	4	7	-43%	•
Discharges	-	1	-100%	•
Service Hours	-	-		
Social Rehab/PHP/IOP Days	2,340	2,282	3%	

#### Service Utilization



### Data Submitted to DMHAS by Month

	Jul Aug	Sep % Months Submitted	10110
Admissions		100%	
Discharges		0%	
Services		100%	
	1 or more Reco	ords Submitted to DMHAS	



<sup>\*</sup> State Avg based on 39 Active Social Rehabilitation Programs

#### **SOAR 511-271**

Human Resource Development Agency

Mental Health - Social Rehabilitation - Social Rehabilitation

Connecticut Dept of Mental Health and Addiction Services Program Quality Dashboard

Reporting Period: July 2015 - September 2015 (Data as of Jan 05, 2016)

# **Program Activity**

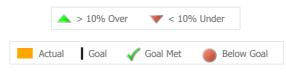
Measure	Actual	1 Yr Ago	Variance %	
Unique Clients	15	22	-32%	•
Admits	1	12	-92%	•
Discharges	5	8	-38%	•
Service Hours	82	189	-57%	•
Social Rehab/PHP/IOP Days	0	0		

# Service Utilization



# Data Submitted to DMHAS by Month

	Jul	Aug	Sep	% Months Submitted
Admissions	5			33%
Discharges	;			33%
Services				0%
	1 or n	nore Reco	rds Subr	mitted to DMHAS



<sup>\*</sup> State Avg based on 39 Active Social Rehabilitation Programs