Hospital of St. Raphael

New Haven, CT

Connecticut Dept of Mental Health and Addiction Services
Provider Quality Dashboard

Reporting Period: July 2015 - September 2015 (Data as of Jan 05, 2016)

Provider Activity

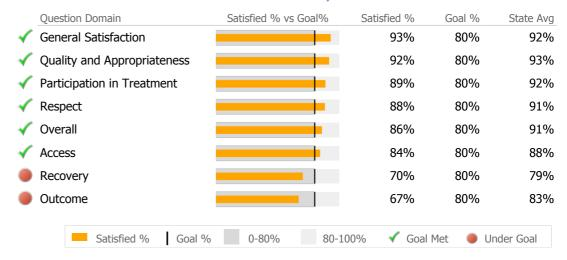




Clients by Level of Care

Program Type	Level of Care Type	#	%
Mental Health			
	Outpatient	249	100.0%

Consumer Satisfaction Survey (Based on 99 FY15 Surveys)



Client Demographics

Age	#	%	State Avg	Gender	#	%	State Avg
18-25	14	6%	13%	Female Female	151	61%	42 %
26-34	31	12%	22%	Male	98	39%	▼ 58%
35-44	46	18%	19%				
45-54	73	29%	24%				
55-64	71	29%	17 %	Race	#	%	State Avg
65+	14	6%	5%	White/Caucasian	110	44%	▼ 66%
,				Black/African American	90	36%	1 6%
Ethnicity	#	%	State Avg	Other I	28	11%	13%
Non-Hispanic	194	78%	75%	Unknown	10	4%	3%
Hisp-Puerto Rican	28	11%	12%	Am. Indian/Native Alaskan	5	2%	0%
Unknown	14	6%	5%	Asian	3	1%	1%
Hispanic-Other	11	4%	6%	Multiple Races	2	1%	1%
				Hawaiian/Other Pacific Islander	1	0%	0%
Hispanic-Cuban	1	0%	0%				
Hispanic-Mexican	1	0%	1%				
Unique Clients State Ava > 10% Over State Ava > 10% Under State Ava							

Adult OP Psych Services 909210

Hospital of St. Raphael

Mental Health - Outpatient - Standard Outpatient

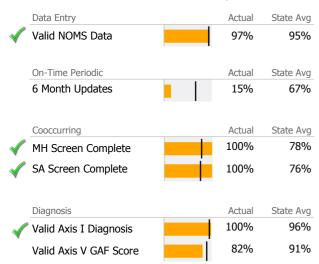
Connecticut Dept of Mental Health and Addiction Services Program Quality Dashboard

Reporting Period: July 2015 - September 2015 (Data as of Jan 05, 2016)

Program Activity

Measure	Actual	1 Yr Ago	Variance %
Unique Clients	249	246	1%
Admits	14	25	-44% ▼
Discharges	14	6	133% 🔺
Service Hours	525	568	-7%

Data Submission Quality

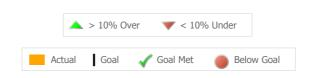


Data Submitted to DMHAS by Month

		Jul	Aug	Sep	% Months Submitted	_
Admissions					100%	
Discharges					67%	
Services					67%	
	1 or more Records Submitted to DMHAS					

Discharge Outcomes





^{*} State Avg based on 93 Active Standard Outpatient Programs