Reporting Period: July 2015 - September 2015 (Data as of Jan 05, 2016)

Provider Activity





Clients by Level of Care

Program Type	Level of Care Type	#	%
Mental Heal	th		
	Social Rehabilitation	567	80.0%
	Case Management	77	10.9%
Addiction			
	Outpatient	51	7.2%
	IOP	14	2.0%

Consumer Satisfaction Survey (Based on

(Based on 184 FY15 Surveys)



Client Demographics

Age		#	%	State Avg	Gender	#	%	State Avg
18-25		48	7%	13%	Male	420	63%	58%
26-34		110	17%	22%	Female	242	37%	42%
35-44		121	19%	19%				
45-54		217	33%	24%				
55-64	ĺ	124	19%	17%	Race	#	%	State Avg
65+	•	30	5%	5%	Black/African American	280	42%	1 6%
					White/Caucasian	203	31%	▼ 66%
Ethnicity		#	%	State Avg	Other	116	17%	13%
Non-Hispanic		443	67%	75%	Unknown	46	7%	3%
Hispanic-Other		76	11%	6%	Multiple Races	12	2%	1%
Hisp-Puerto Rican		76	11%	12%	Am. Indian/Native Alaskan	5	1%	0%
Unknown	l	54	8%	5%	Asian	3	0%	1%
, ·					Hawaiian/Other Pacific Islander			0%
Hispanic-Mexican		10	2%	1%				
Hispanic-Cuban		6	1%	0%				
		Unique C	lients	State Avg	▲ > 10% Over State Avg	′ > 10% L	Inder S	tate Avg

Early Intervention 291

Family and Childrens Agency Inc Addiction - Outpatient - Standard Outpatient

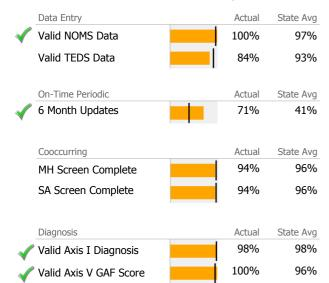
Program Quality Dashboard Reporting Period: July 2015 - September 2015 (Data as of Jan 05, 2016)

Connecticut Dept of Mental Health and Addiction Services

Program Activity

Measure	Actual	1 Yr Ago	Variance %	
Unique Clients	51	37	38%	•
Admits	19	12	58%	•
Discharges	18	16	13%	•
Service Hours	459	368	25%	•

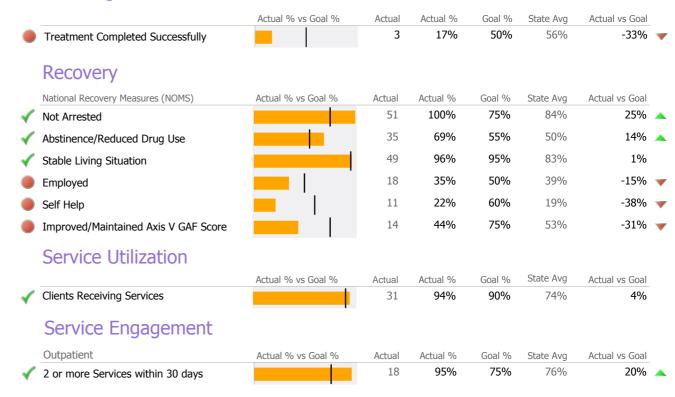
Data Submission Quality



Data Submitted to DMHAS by Month

	Jul	Aug	Sep	% Months Submitted
Admissions				100%
Discharges				100%
Services				100%
	1 or mo	re Record	ls Sub	omitted to DMHAS

Discharge Outcomes





^{*} State Avg based on 116 Active Standard Outpatient Programs

Hmls Outrch/CM 105294

Family and Childrens Agency Inc

Mental Health - Case Management - Outreach & Engagement

Connecticut Dept of Mental Health and Addiction Services Program Quality Dashboard

Reporting Period: July 2015 - September 2015 (Data as of Jan 05, 2016)

Program Activity

Measure	Actual	1 Yr Ago	Variance %	
Unique Clients	65	84	-23%	\blacksquare
Admits	5	9	-44%	•
Discharges	2	5	-60%	•
Service Hours	57	122	-54%	•

Service Engagement



Data Submitted to DMHAS by Month

	Jul	Aug	Sep	% Months Submitted
Admissions				100%
Discharges				67%
Services				100%
	1 or mo	ore Recor	ds Subr	mitted to DMHAS



^{*} State Avg based on 38 Active Outreach & Engagement Programs

Next Step Supportive Hsg105551

Family and Childrens Agency Inc

Mental Health - Case Management - Supportive Housing - Scattered Site

Connecticut Dept of Mental Health and Addiction Services Program Quality Dashboard

Reporting Period: July 2015 - September 2015 (Data as of Jan 05, 2016)

Program Activity

Measure	Actual	1 Yr Ago	Variance %	
Unique Clients	12	10	20%	•
Admits	-	-		
Discharges	1	-		
Service Hours	44	53	-17%	•

Recovery

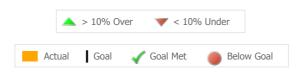
National Recovery Measures (NOMS)	Actual % vs Goal %	Actual	Actual %	Goal %	State Avg	Actual vs Goal
Stable Living Situation		11	92%	85%	82%	7%
Service Utilization						
	Actual % vs Goal %	Actual	Actual %	Goal %	State Avg	Actual vs Goal
Clients Receiving Services		11	100%	90%	86%	10%

Data Submission Quality

Data Entry	Actual	State Avg
√ Valid NOMS Data	100%	97%
On-Time Periodic	Actual	State Avg
6 Month Updates	91%	80%

Data Submitted to DMHAS by Month

	Jul	Aug	Sep	% Months Submitted
Admissions				0%
Discharges				33%
Services				67%
	1 or more Records Submitted to DMHAS			

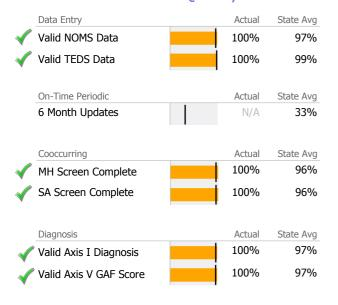


^{*} State Avg based on 70 Active Supportive Housing – Scattered Site Programs

Program Activity

Measure	Actual	1 Yr Ago	Variance %	
Unique Clients	14	20	-30%	\blacksquare
Admits	10	11	-9%	
Discharges	5	12	-58%	•
Service Hours	144	139	3%	
Social Rehab/PHP/IOP Days	166	162	2%	

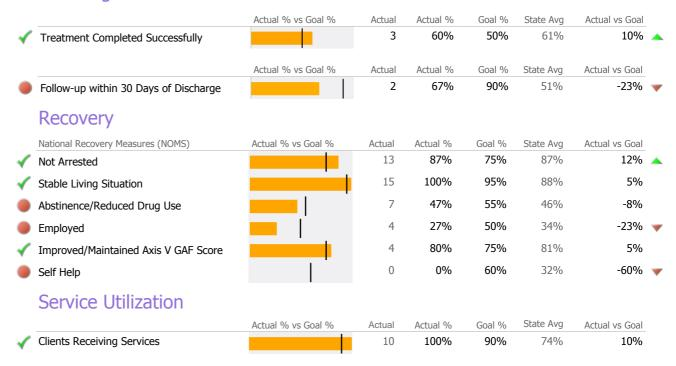
Data Submission Quality



Data Submitted to DMHAS by Month

		Jul	Aug	Sep	% Months Submitted
Admissions					100%
Discharges					100%
Services					100%
	1	or mo	ore Recor	ds Sub	mitted to DMHAS

Discharge Outcomes





^{*} State Avg based on 50 Active Standard IOP Programs

Social Rehab 105-284

Family and Childrens Agency Inc

Mental Health - Social Rehabilitation - Social Rehabilitation

Connecticut Dept of Mental Health and Addiction Services Program Quality Dashboard

Reporting Period: July 2015 - September 2015 (Data as of Jan 05, 2016)

Program Activity

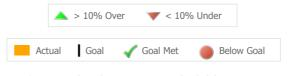
Measure	Actual	1 Yr Ago	Variance %	
Unique Clients	567	447	27%	•
Admits	25	33	-24%	•
Discharges	-	-		
Service Hours	-	-		
Social Rehab/PHP/IOP Days	877	1,975	-56%	•

Service Utilization



Data Submitted to DMHAS by Month

		Jul	Aug	Sep	% Months Submitted
Admission	S				100%
Discharges	5				0%
Services					33%
	1 or more Records Submitted to DMHAS				



^{*} State Avg based on 39 Active Social Rehabilitation Programs