Advanced Behavioral Health

Middletown, CT

Connecticut Dept of Mental Health and Addiction Services
Provider Quality Dashboard

Reporting Period: July 2015 - September 2015 (Data as of Jan 05, 2016)

Provider Activity





Clients by Level of Care

Program Type	Level of Care Type	#	%	
Addiction				
	Case Management		1,126	85.2%
	Other		196	14.8%

Consumer Satisfaction Survey (Based on 142 FY15 Surveys)



Client Demographics

Age	#	%	State Avg	Gender	#	%	State Avg	
18-25	136	10%	13%	Male	794	60%	58%	
26-34	416	32%	22%	Female	526	40%	42%	
35-44	305	23%	19%					
45-54	348	26%	24%					
55-64	112	8%	17%	Race	#	%	State Avg	
65+	3	0%	5%	White/Caucasian	1,035	78%	▲ 66%	
				Black/African American	195	15%	16%	
Ethnicity	#	%	State Avg	Multiple Races	37	3%	1%	
Non-Hispanic	1,097	83%	75%	Unknown	34	3%	3%	
Hispanic-Other	152	12%	6%	Other	10	1%	▼ 13%	
Unknown	39	3%	5%	Am. Indian/Native Alaskan	5	0%	0%	
Hisp-Puerto Rican	29	2%	12%	Hawaiian/Other Pacific Islander	3	0%	0%	
				Asian	1	0%	1%	
Hispanic-Cuban	2	0%	0%					
Hispanic-Mexican	1	0%	1%					
_	Unique Clients							

Connecticut Dept of Mental Health and Addiction Services Program Quality Dashboard

Reporting Period: July 2015 - September 2015 (Data as of Jan 05, 2016)

Program Activity

Measure	Actual	1 Yr Ago	Variance %	
Unique Clients	468	388	21%	•
Admits	193	146	32%	•
Discharges	184	146	26%	•
Service Hours	3,917	3,095	27%	•

Data Submission Quality

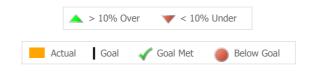


Data Submitted to DMHAS by Month

		Jul	Aug	Sep	% Months Submitted			
Admissions	5				100%			
Discharges					100%			
Services					100%			
	1	1 or more Records Submitted to DMHAS						

Discharge Outcomes

		Actual % vs Goal %	Actual	Actual %	Goal %	State Avg	Actual vs Goal	
	Treatment Completed Successfully		78	42%	50%	44%	-8%	
	Recovery							
	National Recovery Measures (NOMS)	Actual % vs Goal %	Actual	Actual %	Goal %	State Avg	Actual vs Goal	
1	Self Help		413	88%	60%	73%	28%	_
1	Stable Living Situation		391	83%	80%	81%	3%	
1	Employed		106	23%	20%	17%	3%	
	Service Utilization							
		Actual % vs Goal %	Actual	Actual %	Goal %	State Avg	Actual vs Goal	
1	Clients Receiving Services		277	94%	90%	76%	4%	



^{*} State Avg based on 17 Active Standard Case Management Programs

GAInten.Case Mgmt780725

Advanced Behavioral Health

Addiction - Case Management - Intensive Case Management

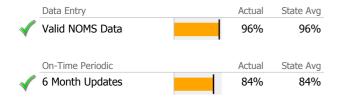
Connecticut Dept of Mental Health and Addiction Services Program Quality Dashboard

Reporting Period: July 2015 - September 2015 (Data as of Jan 05, 2016)

Program Activity

Measure	Actual	1 Yr Ago	Variance %
Unique Clients	668	721	-7%
Admits	283	313	-10%
Discharges	263	292	-10%
Service Hours	7,443	8,043	-7%

Data Submission Quality

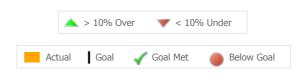


Data Submitted to DMHAS by Month

		Jul	Aug	Sep	% Months Submitted			
Admissions	6				100%			
Discharges					100%			
Services					100%			
		1 or more Records Submitted to DMHAS						

Recovery





^{*} State Avg based on 1 Active Intensive Case Management Programs

Womens Recovery Spec 780733

Advanced Behavioral Health

Addiction - Other - Conversion


Connecticut Dept of Mental Health and Addiction Services Program Quality Dashboard

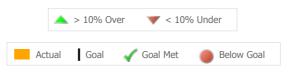
Reporting Period: July 2015 - September 2015 (Data as of Jan 05, 2016)

Program Activity

Measure	Actual	1 Yr Ago	Variance %	
Unique Clients	196	248	-21%	•
Admits	54	66	-18%	•
Discharges	53	60	-12%	•

Data Submitted to DMHAS by Month Submitted Month Submitted





^{*} State Avg based on 2 Active Conversion Programs