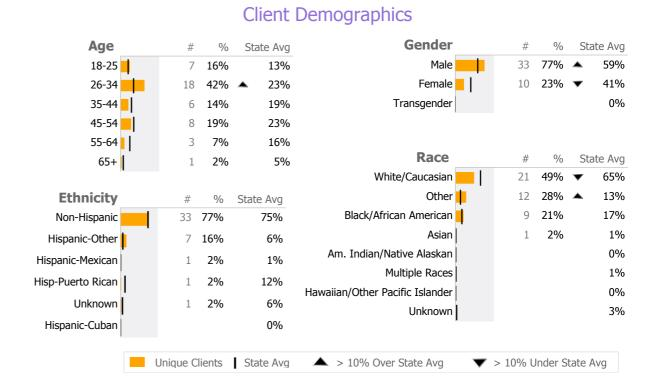
Reporting Period: July 2015 - December 2015 (Data as of Mar 22, 2016)

Provider Activity 1 Yr Ago Variance % Monthly Trend Measure Actual **Unique Clients** 43 34 26% Admits 45 30 50% 🔺 39% 🔺 Discharges 43 31 Service Hours **Bed Days** 428 118% 196 > 10% Under 1Yr Ago > 10% Over 1 Yr Ago Clients by Level of Care Program Type Level of Care Type % **Mental Health**

Inpatient Services

43 100.0%



Survey Data Not Available

W. Broad St. Acute IP 121-111

Stamford Hospital

Mental Health - Inpatient Services - Acute Psychiatric

Connecticut Dept of Mental Health and Addiction Services Program Quality Dashboard

Reporting Period: July 2015 - December 2015 (Data as of Mar 22, 2016)

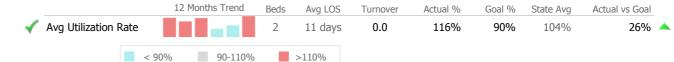
Program Activity

Measure	Actual	1 Yr Ago	Variance %	
Unique Clients	43	34	26%	•
Admits	45	30	50%	•
Discharges	43	31	39%	•
Bed Days	428	196	118%	•

Discharge Outcomes

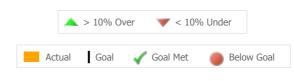


Bed Utilization



Data Submitted to DMHAS by Month

	Jul	Aug	Sep	Oct	Nov	Dec	% Months Submitted
Admissions							100%
Discharges							100%



^{*} State Avg based on 29 Active Acute Psychiatric Programs