Stafford Family Services

Stafford, CT

Connecticut Dept of Mental Health and Addiction Services
Provider Quality Dashboard

Reporting Period: July 2015 - December 2015 (Data as of Mar 22, 2016)

Provider Activity

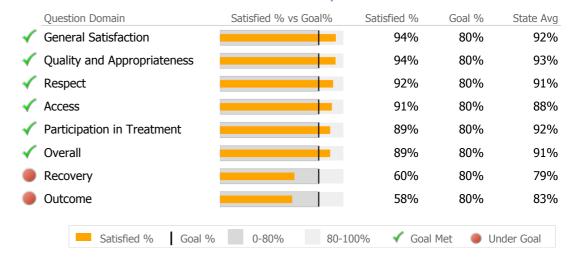




Clients by Level of Care



Consumer Satisfaction Survey (Based on 65 FY15 Surveys)



Client Demographics

Age	#	%	State Avg	Gender		#	%	State Avg
18-25	11			Male		38	55%	59%
26-34	15	22%	23%	Female	–	31	45%	41%
35-44	15	22%	19%	Transgender				0%
45-54	13	19%	23%					
55-64	11	16%	16%					
65+	3	4%	5%	Race		#	%	State Avg
				White/Caucasian		64	93%	▲ 65%
Ethnicity	#	%	State Avg	Asian		2	3%	1%
Non-Hispanic	68	99%	▲ 75%	Black/African American		1	1%	▼ 17%
Hisp-Puerto Rican	1	1%	12 %	Multiple Races		1	1%	1%
Hispanic-Cuban			0%	Other		1	1%	▼ 13%
Hispanic-Mexican			1%	Am. Indian/Native Alaskan				0%
				Hawaiian/Other Pacific Islander				0%
Hispanic-Other			6%	Unknown				3%
Unknown			6%	'				
_	Unique (Clients	State Avg	▲ > 10% Over State Avg	▼ :	> 10% U	nder S	tate Avg

Substance Abuse Outpt. 947200

Stafford Family Services

Addiction - Outpatient - Standard Outpatient

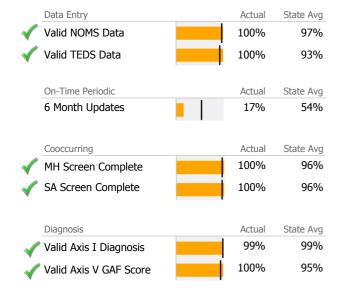
Connecticut Dept of Mental Health and Addiction Services Program Quality Dashboard

Reporting Period: July 2015 - December 2015 (Data as of Mar 22, 2016)

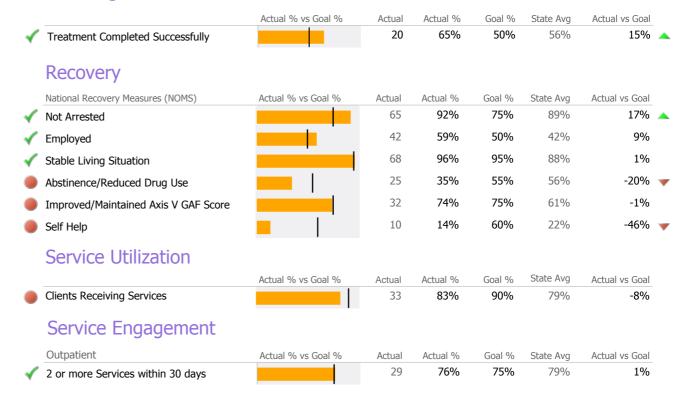
Program Activity

Measure	Actual	1 Yr Ago	Variance %	
Unique Clients	69	68	1%	
Admits	38	24	58%	•
Discharges	31	24	29%	•
Service Hours	428	853	-50%	•


Data Submission Quality

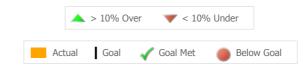


Discharge Outcomes









^{*} State Avg based on 116 Active Standard Outpatient Programs