#### **Shelter for the Homeless Inc.**

Stamford, CT

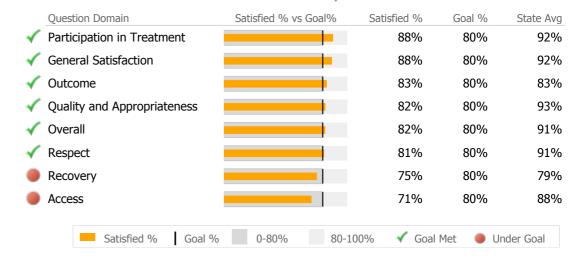
Connecticut Dept of Mental Health and Addiction Services
Provider Quality Dashboard

Reporting Period: July 2015 - December 2015 (Data as of Mar 22, 2016)

# **Provider Activity**



## Consumer Satisfaction Survey (Based on 89 FY15 Surveys)



# **Client Demographics**

Age	#	%	State Avg	Gender	#	%	State Avg
18-25	14	4%	13%	Male	332	99%	<b>▲</b> 59%
26-34	58	17%	23%	Female	3	1%	<b>▼</b> 41%
35-44	74	22%	19%	Transgender			0%
45-54	110	33%	23%				
55-64	69	21%	16%				
65+	10	3%	5%	Race	#	%	State Avg
				Black/African American	122	36%	<b>17%</b>
<b>Ethnicity</b>	#	%	State Avg	White/Caucasian	110	33%	<b>▼</b> 65%
Non-Hispanic	204	61%	<b>▼</b> 75%	Other 📙	96	29%	<b>13%</b>
Hispanic-Other	85	25%	<b>6</b> %	Asian	4	1%	1%
Hisp-Puerto Rican	30	9%	12%	Am. Indian/Native Alaskan	3	1%	0%
Hispanic-Mexican	13	4%	1%	Multiple Races			1%
•				Hawaiian/Other Pacific Islander			0%
Hispanic-Cuban	2	1%	0%	Unknown			3%
Unknown	1	0%	6%				
_	Unique C	lients	State Avg	▲ > 10% Over State Avg	▼ > 10% U	Inder S	tate Avg

### 597 S.Pacific St SocRe 118-284

Shelter for the Homeless Inc.

Mental Health - Social Rehabilitation - Social Rehabilitation

Connecticut Dept of Mental Health and Addiction Services Program Quality Dashboard

Goal % State Avg

Actual vs Goal

Reporting Period: July 2015 - December 2015 (Data as of Mar 22, 2016)

# **Program Activity**

Measure	Actual	1 Yr Ago	Variance %
Unique Clients	335	335	0%
Admits	-	-	
Discharges	-	-	
Service Hours	-	-	
Social Rehab/PHP/IOP Days	0	0	

### Service Utilization

	Actual 70 VS Goal 70	Actual	Actual 70	Guai 70	State 7 tvg	Actual vs Goal	
Clients Receiving Services		0	0%	90%	64%	N/A	V

# Data Submitted to DMHAS by Month Sep Oct Nov Dec % Months Submitted

Admissions

Discharges

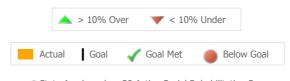
Services

Oct Nov Dec % Months Submitted

When the Submitted

Now Dec % Months Submitted

1 or more Records Submitted to DMHAS



\* State Avg based on 39 Active Social Rehabilitation Programs

## **Rapid Re-Housing Program - 250**

Shelter for the Homeless Inc.

Mental Health - Case Management - Supportive Housing - Scattered Site

Connecticut Dept of Mental Health and Addiction Services Program Quality Dashboard

Reporting Period: July 2015 - December 2015 (Data as of Mar 22, 2016)

# **Program Activity**

Measure	Actual	1 Yr Ago	Variance %
Unique Clients	0		
Admits	-	-	
Discharges	-	-	
Service Hours	_	_	

# Recovery

National Recovery Measures (NOMS)	Actual % vs Goal %	Actual	Actual %	Goal %	State Avg	Actual vs Goal	
Stable Living Situation		N/A	N/A	85%	80%	-85%	_
Comica Utilization							

### Service Utilization

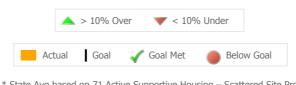
	Actual % vs Goal %	Actual	Actual %	Goal %	State Avg	Actual vs Goal
Clients Receiving Services		N/A	N/A	90%	88%	N/A

# **Data Submission Quality**

Data Entry	Actual	State Avg
Valid NOMS Data	N/A	97%
On-Time Periodic	Actual	State Avg
6 Month Updates	N/A	81%

# Data Submitted to DMHAS by Month

		Jul	Aug	Sep	Oct	Nov	% Months Submitted
Admissions	5						0%
Discharges	6						0%
		1 or mo	re Record	ls Submi	tted to I	OMHAS	



<sup>\*</sup> State Avg based on 71 Active Supportive Housing – Scattered Site Programs