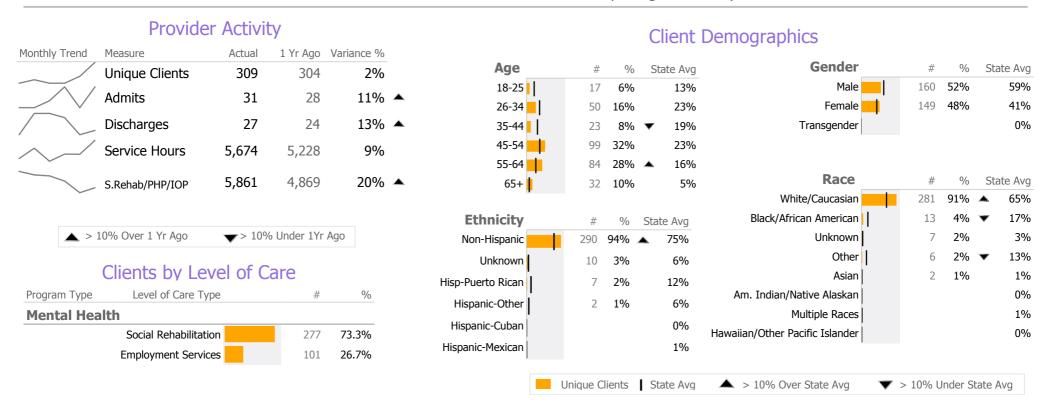
Reporting Period: July 2015 - December 2015 (Data as of Mar 22, 2016)



Survey Data Not Available

810 Main St. Soc Re 504-281

Prime Time House Inc.

Mental Health - Social Rehabilitation - Social Rehabilitation

Connecticut Dept of Mental Health and Addiction Services Program Quality Dashboard

Reporting Period: July 2015 - December 2015 (Data as of Mar 22, 2016)

Program Activity

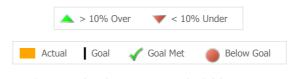
Measure	Actual	1 Yr Ago	Variance %
Unique Clients	268	258	4%
Admits	23	15	53% 🔺
Discharges	12	10	20% 🔺
Service Hours	987	987	0%
Social Rehab/PHP/IOP Days	5,861	4,869	20% 🛕

Service Utilization



Data Submitted to DMHAS by Month

	Jul	Aug	Sep	Oct	Nov	Dec	% Months Submitted
Admissions							100%
Discharges							83%
Services							100%
1 or more Records Submitted to DMHAS							



^{*} State Avg based on 39 Active Social Rehabilitation Programs

810 Main St. Voc Re 504-270

Prime Time House Inc.

Mental Health - Employment Services - Employment Services

Connecticut Dept of Mental Health and Addiction Services Program Quality Dashboard

Reporting Period: July 2015 - December 2015 (Data as of Mar 22, 2016)

Program Activity

Measure	Actual	1 Yr Ago	Variance %	
Unique Clients	101	105	-4%	
Admits	8	13	-38%	•
Discharges	15	14	7%	
Service Hours	4,687	4,240	11%	•

Recovery

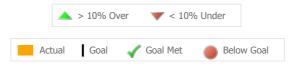
	National Recovery Measures (NOMS)	Actual % vs Goal %	Actual	Actual %	Goal %	State Avg	Actual vs Goal	
1	Employed		66	65%	35%	43%	30%	^
	Service Utilization							
		Actual % vs Goal %	Actual	Actual %	Goal %	State Avg	Actual vs Goal	
	Clients Receiving Services		85	99%	90%	95%	9%	

Data Submission Quality

Data Entry	Actual	State Avg
Valid NOMS Data	95%	96%
On-Time Periodic	Actual	State Avg
6 Month Updates	100%	91%

Data Submitted to DMHAS by Month

	Jul	Aug	Sep	Oct	Nov	Dec	% Months Submitted
Admissions							83%
Discharges							83%
Services							83%
	1 or mo	re Record	s Submit	ted to [OMHAS		



^{*} State Avg based on 40 Active Employment Services Programs