Office of Forensic Evaluation

Middletown, CT

Connecticut Dept of Mental Health and Addiction Services
Provider Quality Dashboard

Reporting Period: July 2015 - December 2015 (Data as of Mar 22, 2016)

Provider Activity

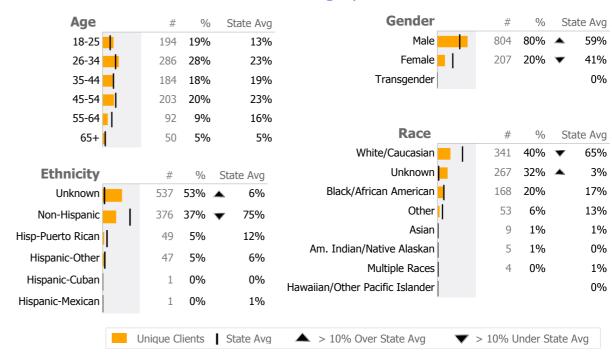
Monthly Trend	Measure	Actual	1 Yr Ago	Variance %	
	Unique Clients	1,011	955	6%	
\ <u>\</u>	Admits	578	519	11%	•
_/~/	Discharges	503	479	5%	
	Service Hours		-		



Clients by Level of Care

Program Type	Level of Care Type	#	%
Forensic MH			
Forer	nsics Community-based	993	97.2%
Mental Healt	h		
Forer	nsics Community-based	29	2.8%

Client Demographics



Survey Data Not Available

OFE - Bridgeport

Office of Forensic Evaluation

Forensic MH - Forensics Community-based - Office of Forensic Evaluation

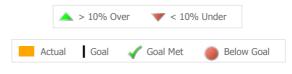
Connecticut Dept of Mental Health and Addiction Services Program Quality Dashboard

Reporting Period: July 2015 - December 2015 (Data as of Mar 22, 2016)

Program Activity

Measure	Actual	1 Yr Ago	Variance %
Unique Clients	176	163	8%
Admits	149	139	7%
Discharges	118	127	-7%

Data	Jul	Aug	Sep	Oct	Nov		
Admissions							100%
Discharges							100%
	1 or mo	re Record	ds Subr	mitted to	DMHA:	S	



^{*} State Avg based on 7 Active Office of Forensic Evaluation Programs

OFE - Bridgeport2

Office of Forensic Evaluation

Mental Health - Forensics Community-based - Office of Forensic Evaluation

Connecticut Dept of Mental Health and Addiction Services Program Quality Dashboard

Reporting Period: July 2015 - December 2015 (Data as of Mar 22, 2016)

Program Activity

Measure	Actual	1 Yr Ago	Variance %	
Unique Clients	1	2	-50%	•
Admits	1	2	-50%	•
Discharges	-	1	-100%	•





^{*} State Avg based on 0 Active Office of Forensic Evaluation Programs

OFE - Bridgeport3

Office of Forensic Evaluation

Mental Health - Forensics Community-based - Office of Forensic Evaluation

Connecticut Dept of Mental Health and Addiction Services
Program Quality Dashboard

Reporting Period: July 2015 - December 2015 (Data as of Mar 22, 2016)

Program Activity

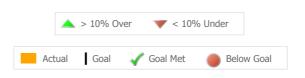
Measure	Actual	1 Yr Ago	Variance %	
Unique Clients	0	1		•
Admits	-	1	-100%	•
Discharges	_	_		

Data Submitted to DMHAS by Month

Jul Aug Sep Oct Nov Dec % Months Submitted

Admissions 0%

Discharges 0%



^{*} State Avg based on 0 Active Office of Forensic Evaluation Programs

OFE - Central Ops

Office of Forensic Evaluation

Forensic MH - Forensics Community-based - Office of Forensic Evaluation

Connecticut Dept of Mental Health and Addiction Services Program Quality Dashboard

Reporting Period: July 2015 - December 2015 (Data as of Mar 22, 2016)

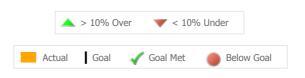
Program Activity

Measure	Actual	1 Yr Ago	Variance %	
Unique Clients	2	3	-33%	•
Admits	-	1	-100%	•
Discharges	-	1	-100%	•

Data Submitted to DMHAS by Month
Jul Aug Sep Oct Nov Dec % Months Submitted

0% Admissions Discharges 0%





^{*} State Avg based on 7 Active Office of Forensic Evaluation Programs

OFE - Central Ops 3

Office of Forensic Evaluation

Mental Health - Forensics Community-based - Office of Forensic Evaluation

Connecticut Dept of Mental Health and Addiction Services Program Quality Dashboard

Reporting Period: July 2015 - December 2015 (Data as of Mar 22, 2016)

Program Activity

Measure	Actual	1 Yr Ago	Variance %
Unique Clients	0		
Admits	-	-	
Discharges	-	-	

Data Submitted to DMHAS by Month
Jul Aug Sep Oct Nov Dec % Months Submitted

Admissions 0% Discharges 0%



^{*} State Avg based on 0 Active Office of Forensic Evaluation Programs

OFE - Central Ops2

Office of Forensic Evaluation

Mental Health - Forensics Community-based - Office of Forensic Evaluation

Connecticut Dept of Mental Health and Addiction Services
Program Quality Dashboard

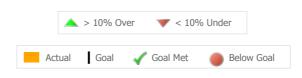
Reporting Period: July 2015 - December 2015 (Data as of Mar 22, 2016)

Program Activity

Measure	Actual	1 Yr Ago	Variance %
Unique Clients	0		
Admits	-	-	
Discharges	-	-	

Data Submitted to DMHAS by Month
Jul Aug Sep Oct Nov Dec % Months Submitted

Admissions 0%
Discharges 0%



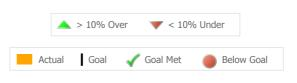
^{*} State Avg based on 0 Active Office of Forensic Evaluation Programs

Reporting Period: July 2015 - December 2015 (Data as of Mar 22, 2016)

Program Activity

Measure	Actual	1 Yr Ago	Variance %	
Unique Clients	276	259	7%	
Admits	184	159	16%	•
Discharges	177	150	18%	•

Date	JUDIT	IILLEU	LU	וויוט			
	Jul	Aug	Sep	Oct	Nov	Dec	% Months Submitted
Admissions							100%
Discharges							100%
	1 or m	ore Record	ls Sub	mitted to	o DMHA	S	



^{*} State Avg based on 7 Active Office of Forensic Evaluation Programs

OFE - Hartford2

Office of Forensic Evaluation

Mental Health - Forensics Community-based - Office of Forensic Evaluation

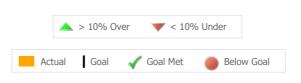
Connecticut Dept of Mental Health and Addiction Services
Program Quality Dashboard

Reporting Period: July 2015 - December 2015 (Data as of Mar 22, 2016)

Program Activity

Measure	Actual	1 Yr Ago	Variance %	
Unique Clients	23	8	188%	•
Admits	18	9	100%	•
Discharges	14	3	367%	•

Data	Jubili	ILLEU	LU	וויוש			
	Jul	Aug	Sep	Oct	Nov	Dec	% Months Submitted
Admissions							100%
Discharges							100%
	1 or mo	ore Record	s Sub	mitted to	DMHA	S	



^{*} State Avg based on 0 Active Office of Forensic Evaluation Programs

OFE - Hartford3

Office of Forensic Evaluation

Mental Health - Forensics Community-based - Office of Forensic Evaluation

Connecticut Dept of Mental Health and Addiction Services Program Quality Dashboard

Reporting Period: July 2015 - December 2015 (Data as of Mar 22, 2016)

Program Activity

Measure	Actual	1 Yr Ago	Variance %
Unique Clients	3		
Admits	3	-	
Discharges	3	-	

Data Submitted to DMHAS by Month

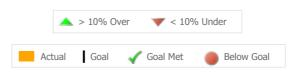
Jul Aug Sep Oct Nov Dec % Months Submitted

Admissions 50%

33%

Discharges

1 or more Records Submitted to DMHAS



^{*} State Avg based on 0 Active Office of Forensic Evaluation Programs

Reporting Period: July 2015 - December 2015 (Data as of Mar 22, 2016)

Program Activity

Measure	Actual	1 Yr Ago	Variance %	
Unique Clients	462	470	-2%	
Admits	104	119	-13%	•
Discharges	87	112	-22%	•

Data	Jubili	ILLEU	LU	וויוט			
	Jul	Aug	Sep	Oct	Nov	Dec	% Months Submitted
Admissions							100%
Discharges							100%
	1 or mo	re Record	ls Sub	mitted to	DMHAS	5	



^{*} State Avg based on 7 Active Office of Forensic Evaluation Programs

OFE - New Haven2

Office of Forensic Evaluation

Mental Health - Forensics Community-based - Office of Forensic Evaluation

Connecticut Dept of Mental Health and Addiction Services
Program Quality Dashboard

Reporting Period: July 2015 - December 2015 (Data as of Mar 22, 2016)

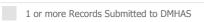
Program Activity

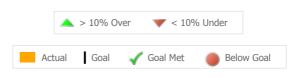
Measure	Actual	1 Yr Ago	Variance %
Unique Clients	1	1	0%
Admits	1	1	0%
Discharges	1	-	

Data Submitted to DMHAS by Month
Jul Aug Sep Oct Nov Dec % Months Submitted

Admissions 17%

Discharges 17%





^{*} State Avg based on 0 Active Office of Forensic Evaluation Programs

OFE - New Haven3

Office of Forensic Evaluation

Mental Health - Forensics Community-based - Office of Forensic Evaluation

Connecticut Dept of Mental Health and Addiction Services
Program Quality Dashboard

Reporting Period: July 2015 - December 2015 (Data as of Mar 22, 2016)


Program Activity

Measure	Actual	1 Yr Ago	Variance %
Unique Clients	0		
Admits	-	-	
Discharges	-	-	

Data Submitted to DMHAS by Month
Jul Aug Sep Oct Nov Dec % Months Submitted

Admissions 0%

Discharges 0%



^{*} State Avg based on 0 Active Office of Forensic Evaluation Programs

Reporting Period: July 2015 - December 2015 (Data as of Mar 22, 2016)

Program Activity

Measure	Actual	1 Yr Ago	Variance %	
Unique Clients	129	107	21%	•
Admits	117	87	34%	•
Discharges	102	84	21%	•

Date	JUDIII	IILLEU	LU	וויוט			
	Jul	Aug	Sep	Oct	Nov	Dec	% Months Submitted
Admissions							100%
Discharges							100%
	1 or mo	ore Record	s Sub	mitted to	o DMHA	S	



^{*} State Avg based on 7 Active Office of Forensic Evaluation Programs

Mental Health - Forensics Community-based - Office of Forensic Evaluation

Connecticut Dept of Mental Health and Addiction Services
Program Quality Dashboard

Reporting Period: July 2015 - December 2015 (Data as of Mar 22, 2016)

Program Activity

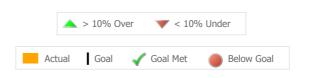
Measure	Actual	1 Yr Ago	Variance %
Unique Clients	1	1	0%
Admits	1	1	0%
Discharges	1	1	0%

Data Submitted to Oct Nov Dec % Months Submitted
Admissions

Discharges

DMHAS by Month
Dec % Months Submitted
17%





^{*} State Avg based on 0 Active Office of Forensic Evaluation Programs

OFE - Norwich 3

Office of Forensic Evaluation

Mental Health - Forensics Community-based - Office of Forensic Evaluation

Connecticut Dept of Mental Health and Addiction Services
Program Quality Dashboard

Reporting Period: July 2015 - December 2015 (Data as of Mar 22, 2016)

Program Activity

Measure	Actual	1 Yr Ago	Variance %
Unique Clients	0		
Admits	-	-	
Discharges	-	-	

Data Submitted to DMHAS by Month
Jul Aug Sep Oct Nov Dec % Months Submitted

Admissions 0% Discharges 0%



^{*} State Avg based on 0 Active Office of Forensic Evaluation Programs