Connecticut Dept of Mental Health and Addiction Services
Provider Quality Dashboard

Reporting Period: July 2015 - December 2015 (Data as of Mar 22, 2016)

Provider Activity





Clients by Level of Care

Program Type	Level of Care Type	#	%		
Forensic SA					
Forei	nsics Community-based	591	57.2%		
Addiction					
	Outpatient	442	42.8%		

Consumer Satisfaction Survey (Based on 153 FY15 Surveys)



Client Demographics

Age		#	%	State Avg	Gender	#	%	State Avg
18-25	 	255	26%	13%	Male	714	71%	▲ 59%
26-34		300	30%	23%	Female	294	29%	▼ 41%
35-44		190	19%	19%	Transgender			0%
45-54		151	15%	23%				
55-64		89	9%	16%				
65+		13	1%	5%	Race	#	%	State Avg
					White/Caucasian	839	83%	▲ 65%
Ethnicity		#	%	State Avg	Black/African American	60	6%	▼ 17%
Non-Hispanic		829	82%	75%	Other	50	5%	13%
Unknown		98	10%	6%	Unknown	23	2%	3%
Hisp-Puerto Rican	l	44	4%	12%	Am. Indian/Native Alaskan	17	2%	0%
Hispanic-Other	ı	25	2%	6%	Asian	14	1%	1%
					Multiple Races	3	0%	1%
Hispanic-Mexican		11	1%	1%	Hawaiian/Other Pacific Islander	2	0%	0%
Hispanic-Cuban		1	0%	0%				
	Unique Clients		Under S	tate Avg				

Outpatient 202200

New Directions Inc of North Central Conn.

Addiction - Outpatient - Standard Outpatient

Connecticut Dept of Mental Health and Addiction Services Program Quality Dashboard

Reporting Period: July 2015 - December 2015 (Data as of Mar 22, 2016)

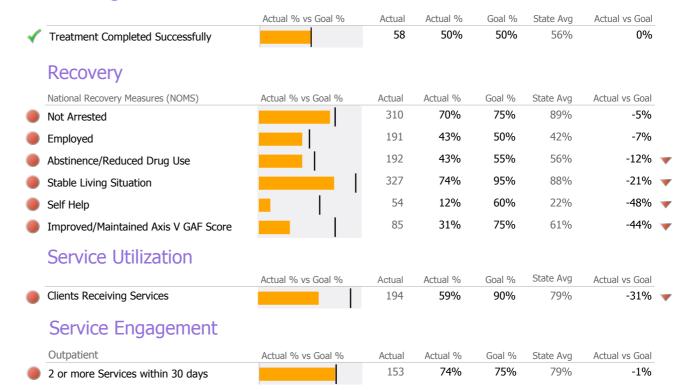
Program Activity

Measure	Actual	1 Yr Ago	Variance %	
Unique Clients	442	399	11%	•
Admits	208	224	-7%	
Discharges	115	197	-42%	•
Service Hours	1,590	2,149	-26%	•

Data Submission Quality

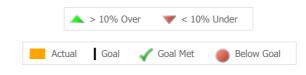
	Data Entry		Actual	State Avg
	Valid NOMS Data		93%	97%
	Valid TEDS Data		97%	93%
	On-Time Periodic		Actual	State Avg
	6 Month Updates		1%	54%
		•		
	Cooccurring		Actual	State Avg
	MH Screen Complete		91%	96%
	SA Screen Complete		91%	96%
		•		
	Diagnosis		Actual	State Avg
1	Valid Axis I Diagnosis		99%	99%
1	Valid Axis V GAF Score		100%	95%

Discharge Outcomes









^{*} State Avg based on 116 Active Standard Outpatient Programs

Pre-Trial Drug/Alc Ed 202705

New Directions Inc of North Central Conn.

Forensic SA - Forensics Community-based - Pre-trial Intervention Programs

Connecticut Dept of Mental Health and Addiction Services
Program Quality Dashboard

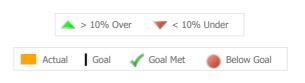
Reporting Period: July 2015 - December 2015 (Data as of Mar 22, 2016)

Program Activity

Measure	Actual	1 Yr Ago	Variance %	
Unique Clients	591	466	27%	•
Admits	267	197	36%	•
Discharges	182	227	-20%	•

Data Submitted to DMHAS by Month

Data	Jubili	ILLEU	w	וויוט		Dy I'	IOHUH
	Jul	Aug	Sep	Oct	Nov	Dec	% Months Submitted
Admissions							100%
Discharges							100%
	1 or mo	re Record	ls Sub	mitted t	o DMHA	S	



^{*} State Avg based on 16 Active Pre-trial Intervention Programs Programs