Reporting Period: July 2015 - December 2015 (Data as of Mar 22, 2016)

Provider Activity





Clients by Level of Care

Program Type	Level of Care Type	#	%
Addiction			
	Residential Services	230	47.5%
	Outpatient	212	43.8%
	Case Management	38	7.9%
Mental Healt	h		
	Case Management	4	0.8%

Consumer Satisfaction Survey (Based on 149 FY15 Surveys)



Client Demographics

Age	#	%	State	e Avg	Gender		#	%	State Avg	J
18-25	66	15%		13%	Male	30	16	69%	59%)
26-34	134	30%		23%	Female	14	0	31%	41%)
35-44	83	19%		19%	Transgender				0%)
45-54	92	21%		23%						
55-64	54	12%		16%						
65+	17	4%		5%	Race		#	%	State Avg	J
,					White/Caucasian	40)3	90%	▲ 65%)
Ethnicity	#	%	State	Avg	Black/African American	2	1	5%	▼ 17%)
Non-Hispanic	420	94%	<u> </u>	75%	Other	1	.1	2%	▼ 13%)
Hisp-Puerto Rican	18	4%	1	L2%	Unknown		4	1%	3%)
Hispanic-Other	7	2%		6%	Am. Indian/Native Alaskan		3	1%	0%)
Hispanic-Mexican	1	0%		1%	Hawaiian/Other Pacific Islander		2	0%	0%)
	_	0 70			Asian		1	0%	1%)
Hispanic-Cuban				0%	Multiple Races		1	0%	1%)
Unknown				6%						
	Jnique C	lients	State	e Avg	▲ > 10% Over State Avg	▼ > 10%	6 L	Inder St	ate Avg	

221 Migeon-PILOTS Development 562-551

McCall Foundation Inc

Mental Health - Case Management - Supportive Housing - Development

Connecticut Dept of Mental Health and Addiction Services Program Quality Dashboard

Reporting Period: July 2015 - December 2015 (Data as of Mar 22, 2016)

Program Activity

Measure	Actual	1 Yr Ago	Variance %
Unique Clients	4	4	0%
Admits	-	-	
Discharges	-	-	
Service Hours	49	56	-13% 🔻

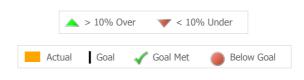
Recovery

	National Recovery Measures (NOMS)	Actual % vs Goal %	Actual	Actual %	Goal %	State Avg	Actual vs Goal
	Stable Living Situation		3	75%	85%	89%	-10%
	Service Utilization						
		Actual % vs Goal %	Actual	Actual %	Goal %	State Avg	Actual vs Goal
1	Clients Receiving Services		4	100%	90%	88%	10%

Data Submission Quality

Data Entry	Actual	State Avg
√ Valid NOMS Data	100%	97%
On-Time Periodic	Actual	State Avg
6 Month Updates	100%	68%

		Jul	Aug	Sep	Oct	Nov	Dec	% Months Submitted
Admission	S							0%
Discharges	5							0%
Services								67%
		1 or mo	re Record	ds Subm	nitted to	DMHAS		



^{*} State Avg based on 54 Active Supportive Housing – Development Programs

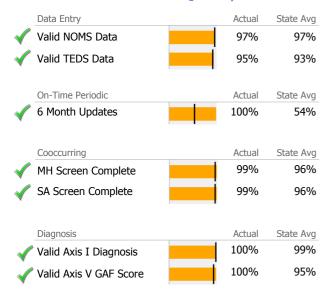
Connecticut Dept of Mental Health and Addiction Services Program Quality Dashboard

Reporting Period: July 2015 - December 2015 (Data as of Mar 22, 2016)

Program Activity

Measure	Actual	1 Yr Ago	Variance %
Unique Clients	191	204	-6%
Admits	116	127	-9%
Discharges	115	119	-3%
Service Hours	2,056	1,855	11% 🔺

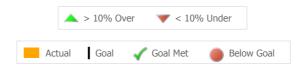
Data Submission Quality



Discharge Outcomes

		Actual % vs Goal %	Actual	Actual %	Goal %	State Avg	Actual vs Goal	
√ Trea	atment Completed Successfully		65	57%	50%	56%	7%	
Re	covery							
Natio	onal Recovery Measures (NOMS)	Actual % vs Goal %	Actual	Actual %	Goal %	State Avg	Actual vs Goal	
√ Not a	Arrested		184	94%	75%	89%	19%	_
√ Abst	inence/Reduced Drug Use		127	65%	55%	56%	10%	
Emp	loyed	<u> </u>	92	47%	50%	42%	-3%	
Self	Help		98	50%	60%	22%	-10%	
Stab	le Living Situation		160	82%	95%	88%	-13%	-
Impi	roved/Maintained Axis V GAF Score	<u> </u>	7	5%	75%	61%	-70%	-
Se	rvice Utilization							
		Actual % vs Goal %	Actual	Actual %	Goal %	State Avg	Actual vs Goal	
Clier	nts Receiving Services		80	100%	90%	79%	10%	
Se	rvice Engagement							
Out	patient	Actual % vs Goal %	Actual	Actual %	Goal %	State Avg	Actual vs Goal	
√ 2 or	more Services within 30 days		104	92%	75%	79%	17%	_

	Jul	Aug	Sep	Oct	Nov	Dec	% Months Submitted
Admissions							100%
Discharges							100%
Services							100%
	1 or mo	re Recor	ds Subm	nitted to	DMHAS		



^{*} State Avg based on 116 Active Standard Outpatient Programs

Carnes Wks Intens Res 940601

McCall Foundation Inc

Addiction - Residential Services - SA Intensive Res. Rehabilitation 3.7

Connecticut Dept of Mental Health and Addiction Services Program Quality Dashboard

Reporting Period: July 2015 - December 2015 (Data as of Mar 22, 2016)

Program Activity

Measure	Actual	1 Yr Ago	Variance %
Unique Clients	166	166	0%
Admits	147	149	-1%
Discharges	148	148	0%
Bed Days	3,472	3,464	0%

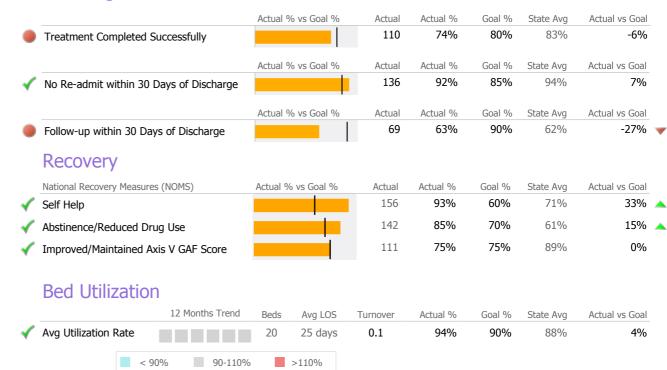
Data Submission Quality

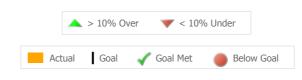
Data Entry	Actual	State Avg
√ Valid NOMS Data	100%	95%
√ Valid TEDS Data	100%	99%
On-Time Periodic	Actual	State Avg
6 Month Updates	N/A	0%
Cooccurring	Actual	State Avg
✓ MH Screen Complete	100%	98%
✓ SA Screen Complete	100%	98%
	•	
Diagnosis	Actual	State Avg
√ Valid Axis I Diagnosis	100%	100%
✓ Valid Axis V GAF Score	100%	96%

Data Submitted to DMHAS by Month

	Cabilli	ccca cc	, DI II	17 VO E	,, .	1011011
	Jul	Aug Sej	o Oct	Nov	Dec	% Months Submitted
Admissions						100%
Discharges						100%
	1 or more	e Records Su	ubmitted to	DMHAS		

Discharge Outcomes





^{*} State Avg based on 12 Active SA Intensive Res. Rehabilitation 3.7 Programs

Hotchkiss House-CSSD 94077D

McCall Foundation Inc

Addiction - Residential Services - Recovery House

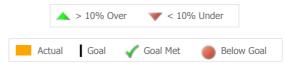
Connecticut Dept of Mental Health and Addiction Services Program Quality Dashboard

Reporting Period: July 2015 - December 2015 (Data as of Mar 22, 2016)

Program Activity

Measure	Actual	1 Yr Ago	Variance %	
Unique Clients	33	22	50%	•
Admits	20	12	67%	•
Discharges	22	11	100%	•
Bed Days	2,238	2,128	5%	

Data	Jul Aug	Sep Oct Nov	Dec % Months Submitted
Admissions			100%
Discharges			100%
	1 or more Reco	ords Submitted to DMHA	S



^{*} State Avg based on 14 Active Recovery House Programs

Reporting Period: July 2015 - December 2015 (Data as of Mar 22, 2016)

Program Activity

Measure	Actual	1 Yr Ago	Variance %
Unique Clients	40	40	0%
Admits	28	26	8%
Discharges	27	26	4%
Bed Days	2,498	2,576	-3%

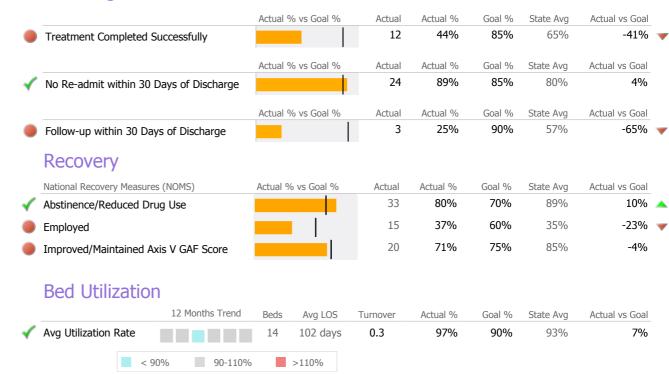
Data Submission Quality

Data Entry	Actual	State Avg
√ Valid NOMS Data	99%	99%
√ Valid TEDS Data	100%	100%
On-Time Periodic	Actual	State Avg
6 Month Updates	100%	
Cooccurring	Actual	State Avg
✓ MH Screen Complete	100%	100%
SA Screen Complete	100%	100%
Diagnosis	Actual	State Avg
√ Valid Axis I Diagnosis	100%	100%
√ Valid Axis V GAF Score	100%	100%

Data Submitted to DMHAS by Month

		Jul	Aug	Sep	Oct	Nov	Dec	% Months Submitted
Admission	S							100%
Discharges	5							100%
		1 or mo	ore Record	ds Subr	nitted to	DMHAS		

Discharge Outcomes





^{*} State Avg based on 11 Active Transitional/Halfway House 3.1 Programs

Senior Services

McCall Foundation Inc

Addiction - Case Management - Standard Case Management

Connecticut Dept of Mental Health and Addiction Services Program Quality Dashboard

Reporting Period: July 2015 - December 2015 (Data as of Mar 22, 2016)

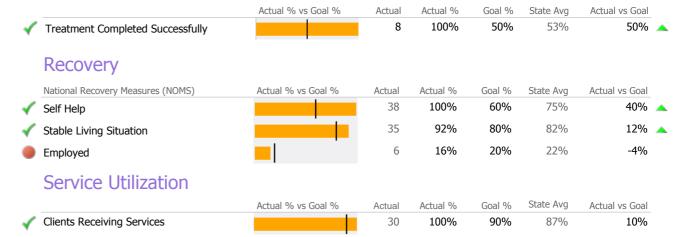
Program Activity

Measure	Actual	1 Yr Ago	Variance %	
Unique Clients	38	29	31%	•
Admits	6	5	20%	•
Discharges	8	1	700%	•
Service Hours	813	651	25%	•

Data Submission Quality



Discharge Outcomes







^{*} State Avg based on 17 Active Standard Case Management Programs

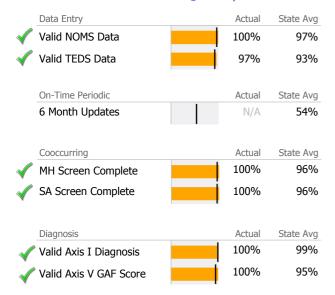
Connecticut Dept of Mental Health and Addiction Services Program Quality Dashboard

Reporting Period: July 2015 - December 2015 (Data as of Mar 22, 2016)

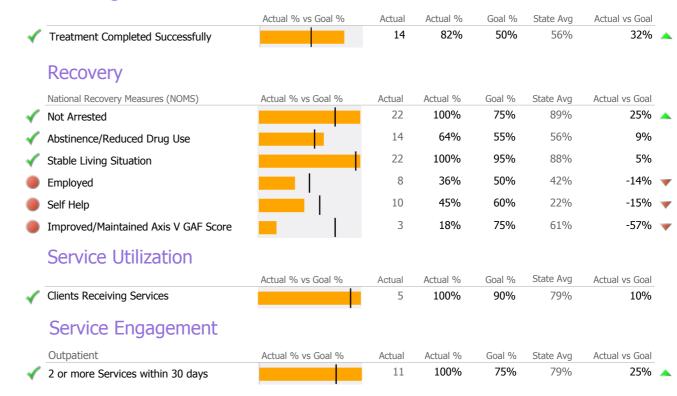
Program Activity

Measure	Actual	1 Yr Ago	Variance %	
Unique Clients	22	18	22%	•
Admits	11	13	-15%	•
Discharges	17	12	42%	•
Service Hours	163	157	3%	

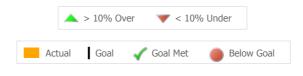
Data Submission Quality



Discharge Outcomes



	Jul	Aug	Sep	Oct	Nov	Dec	% Months Submitted
Admissions							67%
Discharges							67%
Services							100%
	1 or mo	re Record	ls Suhm	itted to	DMHAS		



^{*} State Avg based on 116 Active Standard Outpatient Programs