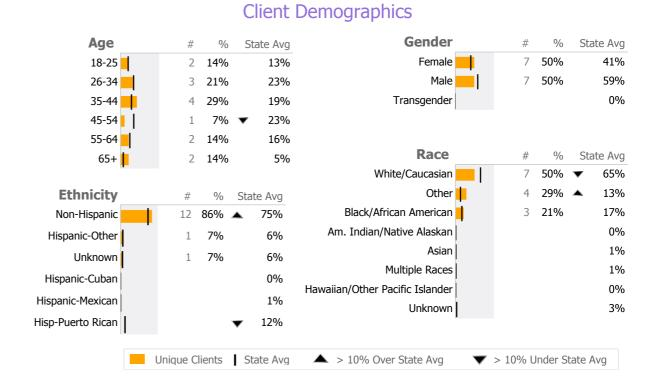
#### **Manchester Memorial Hospital**

Manchester, CT

Connecticut Dept of Mental Health and Addiction Services
Provider Quality Dashboard

Reporting Period: July 2015 - December 2015 (Data as of Mar 22, 2016)

#### **Provider Activity** Monthly Trend Measure Actual 1 Yr Ago Variance % **Unique Clients** 14 49 **-71%** ▼ Admits 38 **-100%** ▼ 38 -100% ▼ Discharges Service Hours **Bed Days** 2,576 2,514 2% > 10% Under 1Yr Ago > 10% Over 1 Yr Ago Clients by Level of Care Program Type Level of Care Type % **Mental Health** Inpatient Services 14 100.0%



Survey Data Not Available

#### **Acute Inpatient MH 608-110**

Manchester Memorial Hospital

Mental Health - Inpatient Services - Acute Psychiatric

# Connecticut Dept of Mental Health and Addiction Services Program Quality Dashboard

Reporting Period: July 2015 - December 2015 (Data as of Mar 22, 2016)

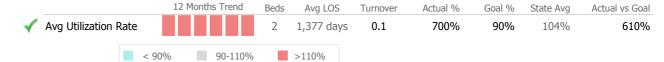
# **Program Activity**

Measure	Actual	1 Yr Ago	Variance %	
Unique Clients	14	49	-71%	$\blacksquare$
Admits	-	38	-100%	•
Discharges	-	38	-100%	•
Bed Days	2,576	2,514	2%	

# **Discharge Outcomes**

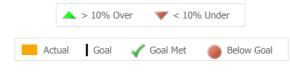
	Actual % vs Goal %	Actual	Actual %	Goal %	State Avg	Actual vs Goal
Treatment Completed Successfully		N/A	N/A	95%	54%	N/A
	Actual % vs Goal %	Actual	Actual %	Goal %	State Avg	Actual vs Goal
No Re-admit within 30 Days of Discharge		N/A	N/A	85%	88%	N/A
	Actual % vs Goal %	Actual	Actual %	Goal %	State Avg	Actual vs Goal
Follow-up within 30 Days of Discharge		N/A	N/A	90%	55%	N/A

### **Bed Utilization**



## Data Submitted to DMHAS by Month

	Jul	Aug	Sep	Oct	Nov	Dec	% Months Submitted
Admissions							0%
Discharges							0%
	1 or mo	ore Reco	ds Subn	nitted to	DMHAS		



<sup>\*</sup> State Avg based on 29 Active Acute Psychiatric Programs