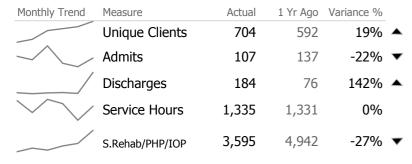

Connecticut Dept of Mental Health and Addiction Services
Provider Quality Dashboard

Reporting Period: July 2015 - December 2015 (Data as of Mar 22, 2016)

# **Provider Activity**





#### Clients by Level of Care

Program Type	Level of Care Type	#	%	
Mental Heal	th			
	Social Rehabilitation		590	78.1%
	Case Management		79	10.5%
Addiction				
	Outpatient		63	8.3%
	IOP		23	3.0%

# Consumer Satisfaction Survey (Based on 184 FY15 Surveys)



# **Client Demographics**

Age		#	%	State Avg	Gender	#	%	State Avg
18-25		53	8%	13%	Male	434	62%	59%
26-34		117	17%	23%	Female	267	38%	41%
35-44		136	20%	19%	Transgender			0%
45-54		226	33%	23%				
55-64	1	127	18%	16%				
65+		30	4%	5%	Race	#	%	State Avg
					Black/African American	297	42%	<b>17%</b>
<b>Ethnicity</b>		#	%	State Avg	White/Caucasian 📙 📗	218	31%	<b>▼</b> 65%
Non-Hispanic		472	67%	75%	Other	120	17%	13%
Hispanic-Other		79	11%	6%	Unknown	49	7%	3%
Hisp-Puerto Rican	ĺ	79	11%	12%	Multiple Races	12	2%	1%
Unknown	•	58	8%	6%	Am. Indian/Native Alaskan	5	1%	0%
					Asian	3	0%	1%
Hispanic-Mexican		10	1%	1%	Hawaiian/Other Pacific Islander			0%
Hispanic-Cuban		6	1%	0%				
		Unique C	lients	State Avg	▲ > 10% Over State Avg	▼ > 10% U	Jnder St	cate Avg

#### **Early Intervention 291**

Family and Childrens Agency Inc

Addiction - Outpatient - Standard Outpatient

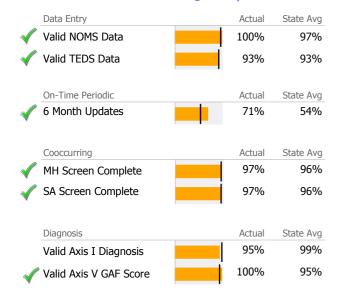
# Connecticut Dept of Mental Health and Addiction Services Program Quality Dashboard

Reporting Period: July 2015 - December 2015 (Data as of Mar 22, 2016)

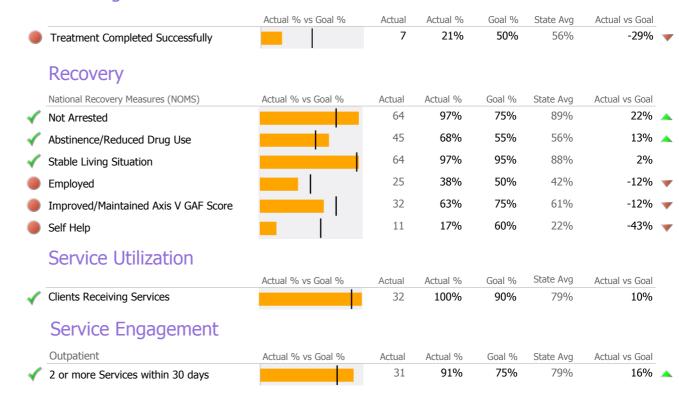
# **Program Activity**

Measure	Actual	1 Yr Ago	Variance %	
Unique Clients	63	45	40%	•
Admits	34	23	48%	•
Discharges	34	26	31%	•
Service Hours	883	674	31%	•


# **Data Submission Quality**

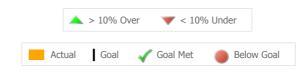


## **Discharge Outcomes**









<sup>\*</sup> State Avg based on 116 Active Standard Outpatient Programs

#### Hmls Outrch/CM 105294

Family and Childrens Agency Inc

Mental Health - Case Management - Outreach & Engagement

# Connecticut Dept of Mental Health and Addiction Services Program Quality Dashboard

Reporting Period: July 2015 - December 2015 (Data as of Mar 22, 2016)

# **Program Activity**

Measure	Actual	1 Yr Ago	Variance %	
Unique Clients	67	85	-21%	•
Admits	7	12	-42%	•
Discharges	4	22	-82%	•
Service Hours	62	231	-73%	•

# Service Engagement



	Jul	Aug	Sep	Oct	Nov	Dec	% Months Submitted
Admissions							67%
Discharges							50%
Services							83%
	1 or mo	re Recor	ds Subm	nitted to	DMHAS		



<sup>\*</sup> State Avg based on 38 Active Outreach & Engagement Programs

#### **Next Step Supportive Hsg105551**

Family and Childrens Agency Inc

Mental Health - Case Management - Supportive Housing - Scattered Site

# Connecticut Dept of Mental Health and Addiction Services Program Quality Dashboard

Reporting Period: July 2015 - December 2015 (Data as of Mar 22, 2016)

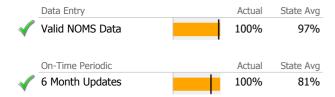
# **Program Activity**

Measure	Actual	1 Yr Ago	Variance %	
Unique Clients	12	11	9%	
Admits	-	1	-100%	•
Discharges	1	-		
Service Hours	90	105	-14%	•

# Recovery

1	Clients Receiving Services		11	100%	90%	88%	10%	
		Actual % vs Goal %	Actual	Actual %	Goal %	State Avg	Actual vs Goal	
	Service Utilization							
<b>√</b>	Stable Living Situation		12	100%	85%	80%	15%	^
	National Recovery Measures (NOMS)	Actual % vs Goal %	Actual	Actual %	Goal %	State Avg	Actual vs Goal	

# **Data Submission Quality**



	Jul	Aug	Sep	Oct	Nov	Dec	% Months Submitted
Admissions							0%
Discharges							17%
Services							67%
	1 or mo	re Record	ds Subn	nitted to	DMHAS		



<sup>\*</sup> State Avg based on 71 Active Supportive Housing – Scattered Site Programs

#### **Project Reward- IOP Prgm 985201**

Family and Childrens Agency Inc Addiction - IOP - Standard IOP Connecticut Dept of Mental Health and Addiction Services Program Quality Dashboard

Reporting Period: July 2015 - December 2015 (Data as of Mar 22, 2016)

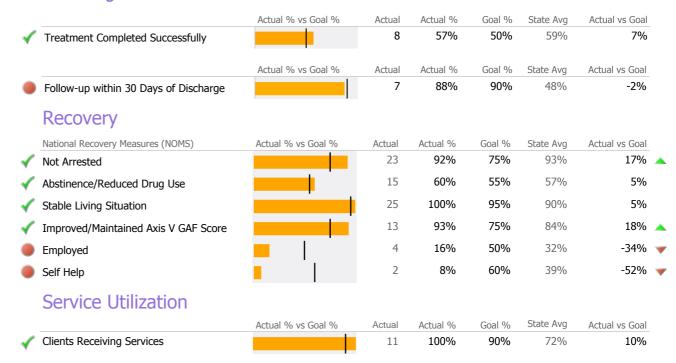
# **Program Activity**


Measure	Actual	1 Yr Ago	Variance %	
Unique Clients	23	36	-36%	•
Admits	20	28	-29%	•
Discharges	14	26	-46%	•
Service Hours	300	322	-7%	
Social Rehab/PHP/IOP	367	414	-11%	•

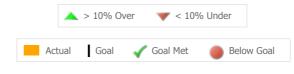
# **Data Submission Quality**

Data Entry	Actual	State Avg
√ Valid NOMS Data	100%	97%
√ Valid TEDS Data	100%	99%
On-Time Periodic	Actual	State Avg
6 Month Updates	N/A	24%
Cooccurring	Actual	State Avg
✓ MH Screen Complete	100%	96%
SA Screen Complete	100%	96%
Diagnosis	Actual	State Avg
√ Valid Axis I Diagnosis	100%	94%
√ Valid Axis V GAF Score	100%	93%
*		

# **Discharge Outcomes**







<sup>\*</sup> State Avg based on 51 Active Standard IOP Programs

#### Social Rehab 105-284

Family and Childrens Agency Inc

Mental Health - Social Rehabilitation - Social Rehabilitation

Connecticut Dept of Mental Health and Addiction Services Program Quality Dashboard

Reporting Period: July 2015 - December 2015 (Data as of Mar 22, 2016)

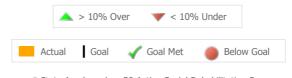
# **Program Activity**

Measure	Actual	1 Yr Ago	Variance %	
Unique Clients	590	485	22%	•
Admits	46	73	-37%	•
Discharges	131	2	6450%	•
Service Hours	-	-		
Social Rehab/PHP/IOP Days	3,228	4,528	-29%	•

#### Service Utilization



		Jul	Aug	Sep	Oct	Nov	Dec	% Months Submitted
Admissions								100%
Discharges								33%
Services								33%
	1	or mor	e Recor	ds Subm	itted to	DMHAS		



<sup>\*</sup> State Avg based on 39 Active Social Rehabilitation Programs