Fairfield Counseling Services Inc.

Fairfield, CT

Addiction

Connecticut Dept of Mental Health and Addiction Services Provider Quality Dashboard

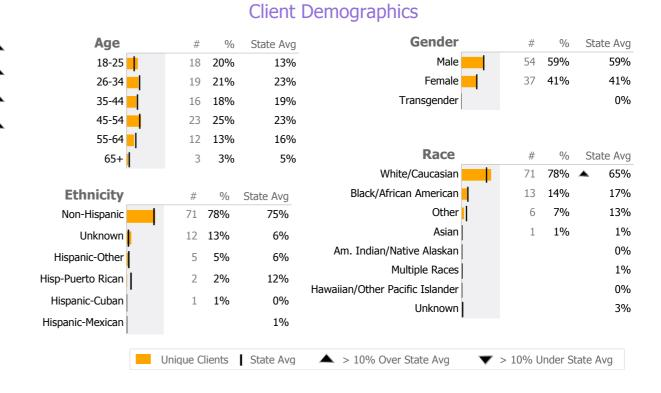
Reporting Period: July 2015 - December 2015 (Data as of Mar 22, 2016)

1 Yr Ago Variance % Monthly Trend Measure Actual **Unique Clients** 91 72 26% 55 53% 🔺 Admits 36 72% 🔺 Discharges 43 25 Service Hours 68% 🔺 647 385 > 10% Over 1 Yr Ago > 10% Under 1Yr Ago Clients by Level of Care Program Type Level of Care Type %

Outpatient

91 100.0%

Provider Activity



Survey Data Not Available

370 Beach Rd OP 100058

Fairfield Counseling Services Inc.

Addiction - Outpatient - Standard Outpatient

Connecticut Dept of Mental Health and Addiction Services Program Quality Dashboard

Reporting Period: July 2015 - December 2015 (Data as of Mar 22, 2016)

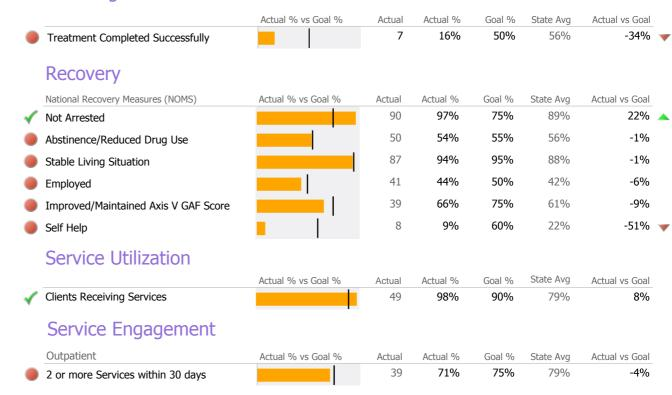
Program Activity

Measure	Actual	1 Yr Ago	Variance %	
Unique Clients	91	72	26%	•
Admits	55	36	53%	•
Discharges	43	25	72%	•
Service Hours	647	385	68%	•

Data Submission Quality

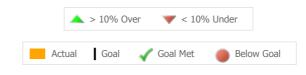
Data Entry	Actual	State Avg
Valid NOMS Data	95%	97%
✓ Valid TEDS Data	100%	93%
On-Time Periodic	Actual	State Avg
6 Month Updates	100%	54%
Cooccurring	Actual	State Avg
✓ MH Screen Complete	100%	96%
✓ SA Screen Complete	100%	96%
Diagnosis	Actual	State Avg
√ Valid Axis I Diagnosis	100%	99%
✓ Valid Axis V GAF Score	97%	95%

Discharge Outcomes









^{*} State Avg based on 116 Active Standard Outpatient Programs