Connecticut Counseling Centers Inc.


Norwalk, CT

Connecticut Dept of Mental Health and Addiction Services Provider Quality Dashboard

Reporting Period: July 2015 - December 2015 (Data as of Mar 22, 2016)

Provider Activity

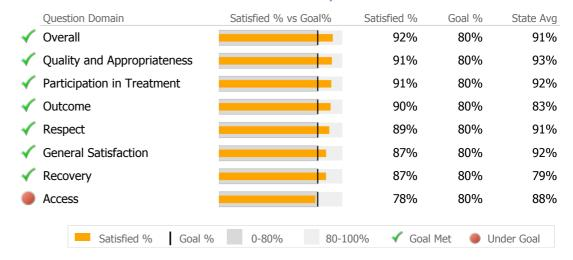




Clients by Level of Care

Program Type	#	%	
Addiction			
Medication Assisted Treatment			100.0%

Consumer Satisfaction Survey (Based on 447 FY15 Surveys)



Client Demographics

Age	#	%	State Avg	Gender	#	%	State Avg
18-25	173	9%	13%	Male	1,109	60%	59%
26-34	573	31%	23%	Female	741	40%	41%
35-44	453	24%	19%	Transgender			0%
45-54	358	19%	23%				
55-64	256	14%	16%				
65+	42	2%	5%	Race	#	%	State Avg
				White/Caucasian	1,580	85%	▲ 65%
Ethnicity	#	%	State Avg	Other	144	8%	13%
Non-Hispanic	1,319	71%	75%	Black/African American	121	7%	17%
Unknown	294	16%	6%	Asian	4	0%	1%
Hisp-Puerto Rican	171	9%	12%	Am. Indian/Native Alaskan	3	0%	0%
Hispanic-Other	71	4%	6%	Hawaiian/Other Pacific Islander	3	0%	0%
•	, -	170		Multiple Races			1%
Hispanic-Cuban			0%	Unknown			3%
Hispanic-Mexican			1%	•			
	Unique C	lients	State Avg	▲ > 10% Over State Avg	> 10% \	Inder S	cate Avg

Dnbry MM 1.3 051723

Connecticut Counseling Centers Inc.

Addiction - Medication Assisted Treatment - Methadone Maintenance

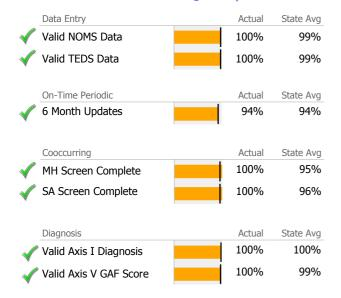
Connecticut Dept of Mental Health and Addiction Services Program Quality Dashboard

Reporting Period: July 2015 - December 2015 (Data as of Mar 22, 2016)

Program Activity

Measure	Actual	1 Yr Ago	Variance %	
Unique Clients	552	413	34%	•
Admits	161	95	69%	•
Discharges	83	63	32%	•
Service Hours	6,007	3,384	77%	•

Data Submission Quality

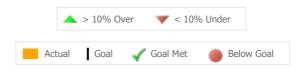


Discharge Outcomes









^{*} State Avg based on 27 Active Methadone Maintenance Programs

Addiction - Medication Assisted Treatment - Methadone Maintenance

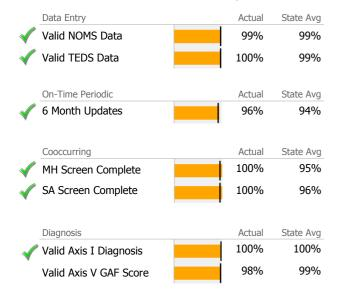
Connecticut Dept of Mental Health and Addiction Services Program Quality Dashboard

Reporting Period: July 2015 - December 2015 (Data as of Mar 22, 2016)

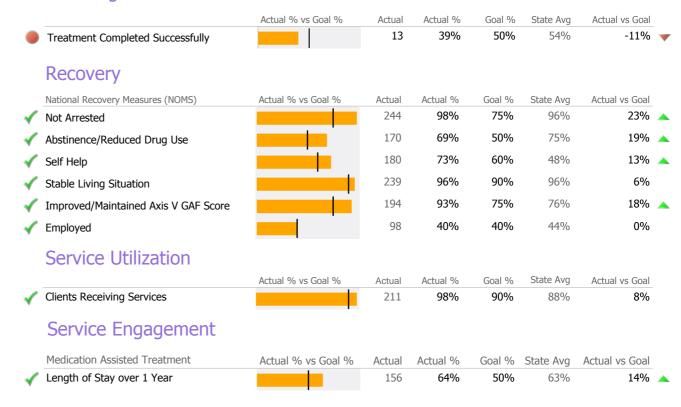
Program Activity

Measure	Actual	1 Yr Ago	Variance %	
Unique Clients	245	212	16%	•
Admits	53	57	-7%	
Discharges	33	31	6%	
Service Hours	3,267	2,949	11%	•


Data Submission Quality



Discharge Outcomes



Data Submitted to DMHAS by Month





^{*} State Avg based on 27 Active Methadone Maintenance Programs

Waterbury MM 100447

Connecticut Counseling Centers Inc.

Addiction - Medication Assisted Treatment - Methadone Maintenance

Connecticut Dept of Mental Health and Addiction Services Program Quality Dashboard

Reporting Period: July 2015 - December 2015 (Data as of Mar 22, 2016)

Program Activity

Measure	Actual	1 Yr Ago	Variance %	
Unique Clients	1,066	1,042	2%	
Admits	210	148	42%	•
Discharges	142	167	-15%	•
Service Hours	6,474	7,724	-16%	•

Data Submission Quality

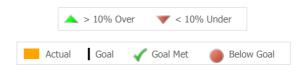
Data Entry	Actual	State Avg
√ Valid NOMS Data	100%	99%
√ Valid TEDS Data	100%	99%
On-Time Periodic	Actual	State Avg
6 Month Updates	94%	94%
Cooccurring	Actual	State Avg
✓ MH Screen Complete	100%	95%
✓ SA Screen Complete	100%	96%
Diagnosis	Actual	State Avg
√ Valid Axis I Diagnosis	100%	100%
✓ Valid Axis V GAF Score	100%	99%

Discharge Outcomes



Data Submitted to DMHAS by Month

	Jul	Aug	Sep	Oct	Nov	Dec	% Months Submitted
Admissions							100%
Discharges							100%
Services							100%
	1 or mo	ore Recor	ds Subm	nitted to	DMHAS		



^{*} State Avg based on 27 Active Methadone Maintenance Programs