
Reporting Period: July 2015 - December 2015 (Data as of Mar 22, 2016)

Provider Activity

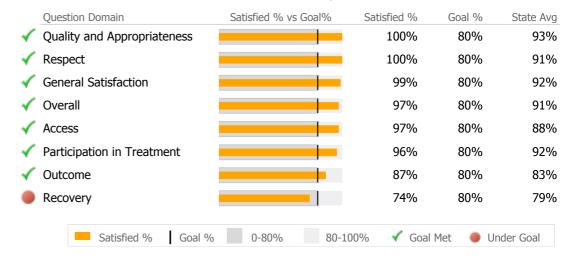




Clients by Level of Care

Program Type	Level of Care Type	#	%	
Mental Health				
	Outpatient	537	100.0%	

Consumer Satisfaction Survey (Based on 68 FY15 Surveys)



Client Demographics

Age		#	%	St	tate Avg	Gender	#	%	Stat	e Avg
18-25		8	1%	•	13%	Female Female	353	66%	_	41%
26-34	ı	32	6%	\blacksquare	23%	Male 📙 📗	184	34%	•	59%
35-44		69	13%		19%	Transgender				0%
45-54		114	21%		23%					
55-64		193	36%	_	16%					
65+		121	23%	•	5%	Race	#	%	Stat	e Avg
'	•					White/Caucasian	470	88%	_	65%
Ethnicity		#	%	Sta	te Avg	Black/African American	36	7%		17%
Non-Hispanic		518	96%	_	75%	Other	27	5%		13%
Hispanic-Other	ı İ	18	3%		6%	Am. Indian/Native Alaskan	4	1%		0%
Unknown	i	1	0%		6%	Asian				1%
Hispanic-Cuban	ı				0%	Multiple Races				1%
·						Hawaiian/Other Pacific Islander				0%
Hispanic-Mexican					1%	Unknown				3%
Hisp-Puerto Rican				•	12%	•				
		Unique C	lients	St	ate Avg	▲ > 10% Over State Avg	> 10% U	Inder S	tate Av	vg

326 Washington St. AIP 401-110

Backus Hospital

Mental Health - Inpatient Services - Acute Psychiatric

Connecticut Dept of Mental Health and Addiction Services Program Quality Dashboard

Reporting Period: July 2015 - December 2015 (Data as of Mar 22, 2016)

Program Activity

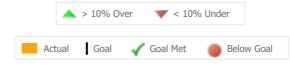
Measure	Actual	1 Yr Ago	Variance %
Unique Clients	0		
Admits	-	-	
Discharges	-	-	

Discharge Outcomes

	Actual % vs Goal %	Actua	al Actual %	Goal %	State Avg	Actual vs Goal
Treatment Completed Successfully		N/A	A N/A	95%	54%	N/A
	Actual % vs Goal %	Actua	al Actual %	Goal %	State Avg	Actual vs Goal
No Re-admit within 30 Days of Discharge		N/A	A N/A	85%	88%	N/A
	Actual % vs Goal %	Actua	al Actual %	Goal %	State Avg	Actual vs Goal
Follow-up within 30 Days of Discharge		N/A	A N/A	90%	55%	N/A

Data Submitted to DMHAS by Month

Data	Jul	Aug S	Sep Oc	: Nov	Dec	% Months Submitted
Admissions						0%
Discharges						0%
	1 or mor	re Records	Submitted	to DMHA	S	



^{*} State Avg based on 29 Active Acute Psychiatric Programs

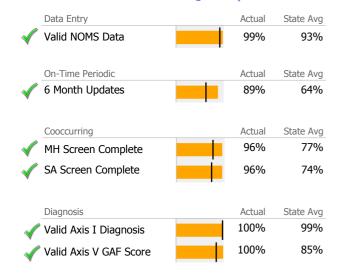
Connecticut Dept of Mental Health and Addiction Services Program Quality Dashboard

Reporting Period: July 2015 - December 2015 (Data as of Mar 22, 2016)

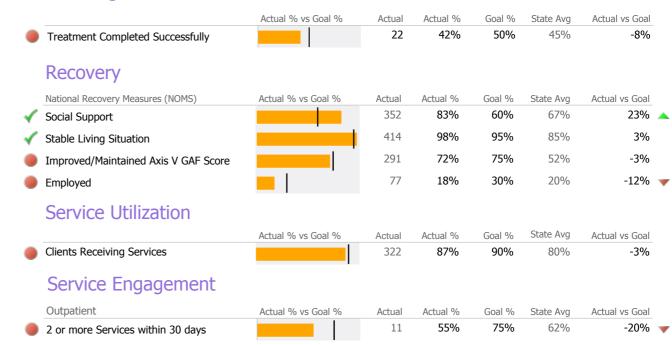
Program Activity

Measure	Actual	1 Yr Ago	Variance %	
Unique Clients	421	452	-7%	
Admits	20	5	300%	•
Discharges	53	35	51%	•
Service Hours	1,839	3,085	-40%	•

Data Submission Quality



Discharge Outcomes





	Subil	IICCCG				$\boldsymbol{\omega}$	TOTICIT
	Jul	Aug	Sep	Oct	Nov	Dec	% Months Submitted
Admissions							100%
Discharges							100%
Services							67%



^{*} State Avg based on 94 Active Standard Outpatient Programs

MH OP-1st Initiatives401-210X

Backus Hospital

Mental Health - Outpatient - Standard Outpatient


Connecticut Dept of Mental Health and Addiction Services Program Quality Dashboard

Reporting Period: July 2015 - December 2015 (Data as of Mar 22, 2016)

Program Activity

Measure	Actual	1 Yr Ago	Variance %	
Unique Clients	119	120	-1%	
Admits	18	14	29%	•
Discharges	26	26	0%	
Service Hours	725	1,062	-32%	•

Data Submission Quality



Discharge Outcomes

		Actual % vs Goal %	Actual	Actual %	Goal %	State Avg	Actual vs Goal	
	Treatment Completed Successfully		6	23%	50%	45%	-27%	-
	Recovery							
	National Recovery Measures (NOMS)	Actual % vs Goal %	Actual	Actual %	Goal %	State Avg	Actual vs Goal	
√	Social Support		109	91%	60%	67%	31%	_
√	Stable Living Situation		116	97%	95%	85%	2%	
	Employed	<u> </u>	20	17%	30%	20%	-13%	_
	Improved/Maintained Axis V GAF Score	<u> </u>	65	62%	75%	52%	-13%	_
	Service Utilization							
		Actual % vs Goal %	Actual	Actual %	Goal %	State Avg	Actual vs Goal	
\checkmark	Clients Receiving Services		87	91%	90%	80%	1%	
	Service Engagement							
	Outpatient	Actual % vs Goal %	Actual	Actual %	Goal %	State Avg	Actual vs Goal	
	2 or more Services within 30 days		11	61%	75%	62%	-14%	-

Data Submitted to DMHAS by Month

	Subil	IICCCG				$\boldsymbol{\omega}$	TOTICIT
	Jul	Aug	Sep	Oct	Nov	Dec	% Months Submitted
Admissions							100%
Discharges							100%
Services							67%



^{*} State Avg based on 94 Active Standard Outpatient Programs