Advanced Behavioral Health

Middletown, CT

Connecticut Dept of Mental Health and Addiction Services
Provider Quality Dashboard

Reporting Period: July 2015 - December 2015 (Data as of Mar 22, 2016)

Provider Activity





Clients by Level of Care

Program Type	Level of Care Type	#	%
Addiction			
	Case Management	1,496	85.8%
	Other	247	14.2%

Consumer Satisfaction Survey (Based on 142 FY15 Surveys)



Client Demographics

Age	#	%	State Avg	Gender	#	%	State Avg
18-25 <mark> </mark>	198	11%	13%	Male	1,067	61%	59%
26-34	543	31%	23%	Female	670	39%	41%
35-44	416	24%	19%	Transgender			0%
45-54	442	25%	23%				
55-64	135	8%	16%				
65+	3	0%	5%	Race	#	%	State Avg
				White/Caucasian	1,359	78%	▲ 65%
Ethnicity	#	%	State Avg	Black/African American	250	14%	17%
Non-Hispanic	1,441	83%	75%	Multiple Races	55	3%	1%
Hispanic-Other	207	12%	6%	Unknown	48	3%	3%
Unknown	51	3%	6%	Other	14	1%	▼ 13%
Hisp-Puerto Rican	35	2%	12%	Am. Indian/Native Alaskan	6	0%	0%
·				Hawaiian/Other Pacific Islander	4	0%	0%
Hispanic-Cuban	2	0%	0%	Asian	1	0%	1%
Hispanic-Mexican	1	0%	1%				
	Jniaue C	lients	State Avg	▲ > 10% Over State Avg	′ > 10% l	Inder S	tate Avo

ERSC-SA CM780724

Advanced Behavioral Health

Addiction - Case Management - Standard Case Management

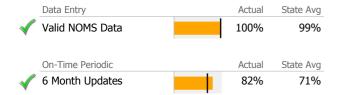
Connecticut Dept of Mental Health and Addiction Services Program Quality Dashboard

Reporting Period: July 2015 - December 2015 (Data as of Mar 22, 2016)

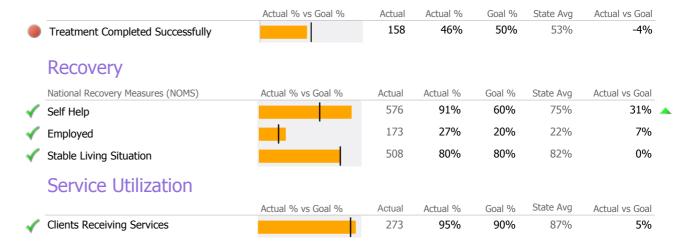
Program Activity

Measure	Actual	1 Yr Ago	Variance %	
Unique Clients	618	546	13%	•
Admits	354	316	12%	•
Discharges	344	296	16%	•
Service Hours	7,527	6,123	23%	•

Data Submission Quality

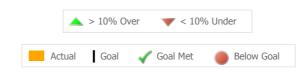


Discharge Outcomes



Data Submitted to DMHAS by Month

	Jul	Aug	Sep	Oct	Nov	Dec	% Months Submitted
Admissions							100%
Discharges							100%
Services							100%
	1 or mo	ore Recor	ds Subm	itted to	DMHAS		



^{*} State Avg based on 17 Active Standard Case Management Programs

GAInten.Case Mgmt780725

Advanced Behavioral Health

Addiction - Case Management - Intensive Case Management


Connecticut Dept of Mental Health and Addiction Services Program Quality Dashboard

Reporting Period: July 2015 - December 2015 (Data as of Mar 22, 2016)

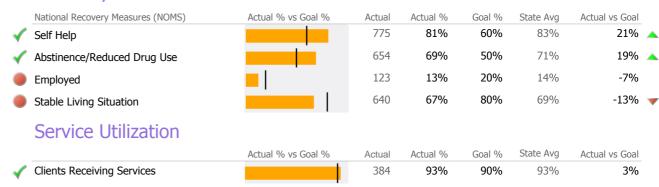
Program Activity

Measure	Actual	1 Yr Ago	Variance %	
Unique Clients	901	985	-9%	
Admits	550	617	-11% 🔻	,
Discharges	537	626	-14% 🔻	,
Service Hours	14.603	15.414	-5%	

Data Submission Quality



Recovery



Data Submitted to DMHAS by Month

	Jul	Aug	Sep	Oct	Nov	Dec	% Months Submitted
Admissions							100%
Discharges							100%
Services							100%
	1 or mo	re Recor	ds Subm	nitted to	DMHAS		



^{*} State Avg based on 1 Active Intensive Case Management Programs

Womens Recovery Spec 780733

Advanced Behavioral Health

Addiction - Other - Conversion

Connecticut Dept of Mental Health and Addiction Services Program Quality Dashboard

Reporting Period: July 2015 - December 2015 (Data as of Mar 22, 2016)

Program Activity

Measure	Actual	1 Yr Ago	Variance %	
Unique Clients	247	303	-18%	•
Admits	109	126	-13%	•
Discharges	105	148	-29%	•

Data Submitted to DMHAS by Month





^{*} State Avg based on 2 Active Conversion Programs