#### **Youth Challenge of CT Inc**

Hartford, CT

Connecticut Dept of Mental Health and Addiction Services
Provider Quality Dashboard

Reporting Period: July 2014 - June 2015 (Data as of Sep 17, 2015)

## **Provider Activity**

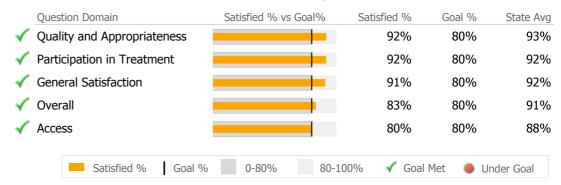




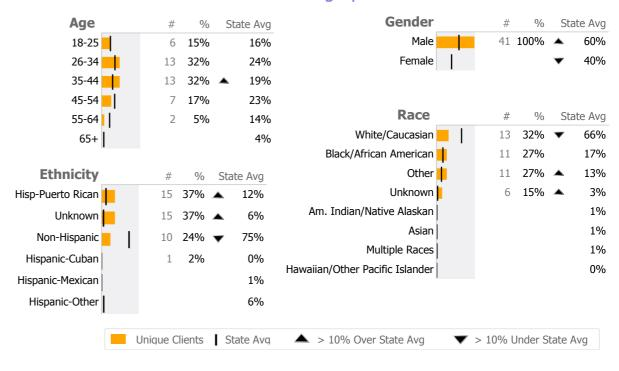
### Clients by Level of Care

| Program Type  Addiction | ,,                   |    |        |
|-------------------------|----------------------|----|--------|
|                         | Residential Services | 41 | 100.0% |

## Consumer Satisfaction Survey (Based on 12 FY14 Surveys)



## Client Demographics



#### Men Home Htfd LTT 750225

Youth Challenge of CT Inc

Addiction - Residential Services - Intermediate/Long Term Res.Tx 3.5

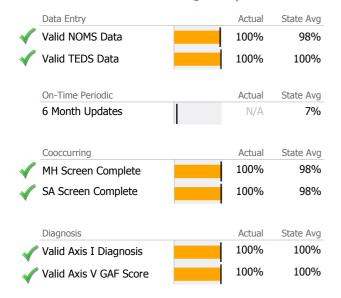
Connecticut Dept of Mental Health and Addiction Services Program Quality Dashboard

Reporting Period: July 2014 - June 2015 (Data as of Sep 17, 2015)

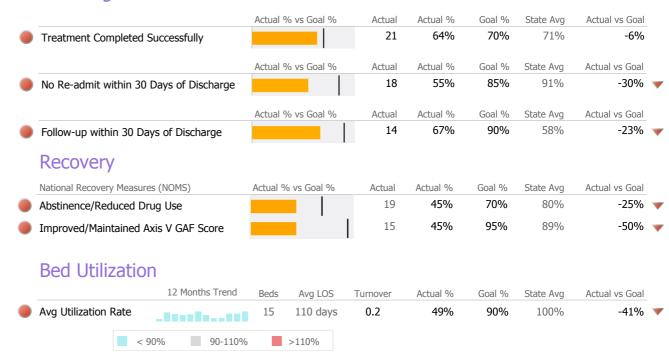
## **Program Activity**

| Measure        | Actual | 1 Yr Ago | Variance % |   |
|----------------|--------|----------|------------|---|
| Unique Clients | 41     | 64       | -36%       | • |
| Admits         | 29     | 55       | -47%       | • |
| Discharges     | 33     | 52       | -37%       | • |
| Bed Days       | 2,693  | 4,109    | -34%       | • |

# **Data Submission Quality**

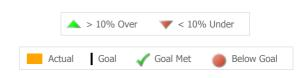


## **Discharge Outcomes**



Data Submitted to DMHAS by Month





<sup>\*</sup> State Avg based on 40 Active Intermediate/Long Term Res.Tx 3.5 Programs