Yale University - WAGE

New Haven, CT

Connecticut Dept of Mental Health and Addiction Services
Provider Quality Dashboard

Reporting Period: July 2014 - June 2015 (Data as of Sep 17, 2015)

Provider Activity

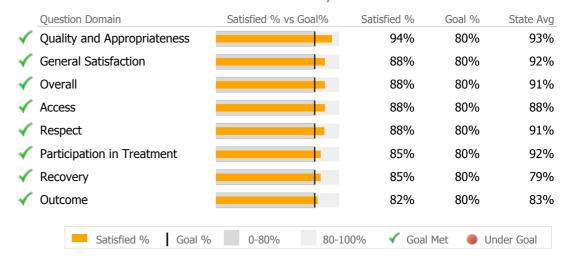




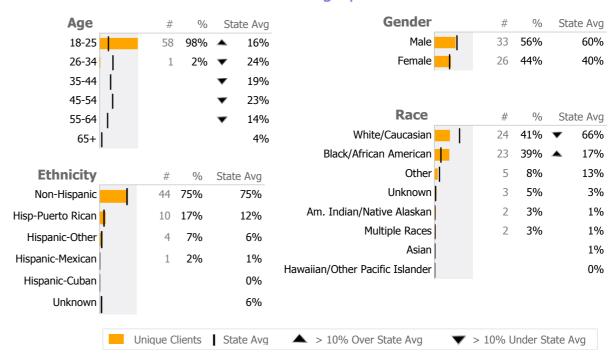
Clients by Level of Care

Program Type	Program Type Level of Care Type					
Mental Health	1					
	59	100.0%				

Consumer Satisfaction Survey (Based on 34 FY14 Surveys)



Client Demographics



Work Services-YAS 911-272

Yale University - WAGE

Mental Health - Employment Services - Employment Services

Connecticut Dept of Mental Health and Addiction Services Program Quality Dashboard

Reporting Period: July 2014 - June 2015 (Data as of Sep 17, 2015)

98%

90%

96%

8%

Program Activity

Measure	Actual	1 Yr Ago	Variance %	
Unique Clients	59	63	-6%	
Admits	12	9	33%	•
Discharges	59	16	269%	•
Service Hours	1,502	1,411	6%	

Recovery

Clients Receiving Services

National Recovery Measures (NOMS)	Actual % vs Goal %	Actual	Actual %	Goal %	State Avg	Actual vs Goal
Employed		12	20%	35%	39%	-15%
Service Utilization						
	Actual % vs Goal %	Actual	Actual %	Goal %	State Avg	Actual vs Goal

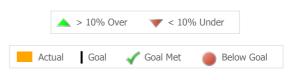
42

Data Submission Quality

Data Entry	Actual	State Avg
Valid NOMS Data	100%	97%
On-Time Periodic	Actual	State Avg
√ 6 Month Updates	100%	93%

Data Submitted to DMHAS by Month

	Jul	Aug	Sep	Oct	Nov	Dec	Jan	Feb	Mar	Apr	May	Jun	% Months Submitted
Admissions													50%
Discharges													58%
Services													92%
	1 or r	nore Reco	ords Subi	mitted to	DMHAS								



^{*} State Avg based on 40 Active Employment Services Programs