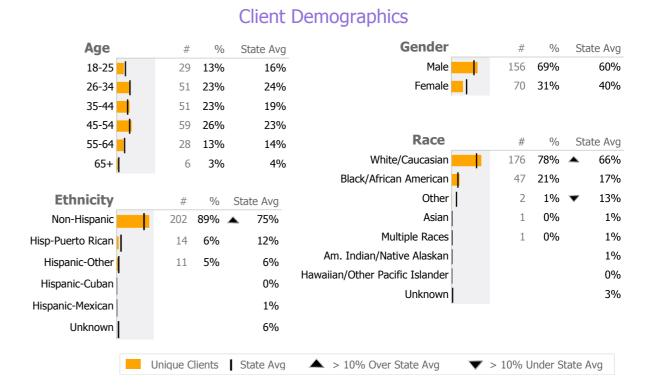
Yale-New Haven Hospital

New Haven, CT

Connecticut Dept of Mental Health and Addiction Services
Provider Quality Dashboard

Reporting Period: July 2014 - June 2015 (Data as of Sep 17, 2015)

Provider Activity 1 Yr Ago Variance % Monthly Trend Measure Actual **Unique Clients** 227 222 2% Admits 251 -3% 243 Discharges -2% 243 248 **Bed Days** 2,753 19% 🔺 2,319 ▲ > 10% Over 1 Yr Ago > 10% Under 1Yr Ago Clients by Level of Care Program Type Level of Care Type # % **Mental Health** Crisis Services 227 100.0%



Survey Data Not Available

Respite Bed Program

Yale-New Haven Hospital

Mental Health - Crisis Services - Respite Bed


Connecticut Dept of Mental Health and Addiction Services
Program Quality Dashboard

Reporting Period: July 2014 - June 2015 (Data as of Sep 17, 2015)

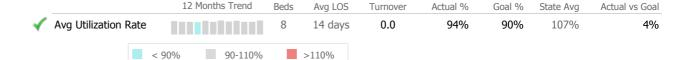
Program Activity

Measure	Actual	1 Yr Ago	Variance %
Unique Clients	227	222	2%
Admits	243	251	-3%
Discharges	243	248	-2%
Bed Days	2,753	2,319	19% 🔺

Discharge Outcomes

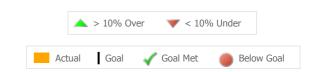


Bed Utilization



Data Submitted to DMHAS by Month

	Jul	Aug	Sep	Oct	Nov	Dec	Jan	Feb	Mar	Apr	May	Jun	% Months Submitted
Admissions													100%
Discharges													100%
1 or more Records Submitted to DMHAS													



^{*} State Avg based on 9 Active Respite Bed Programs