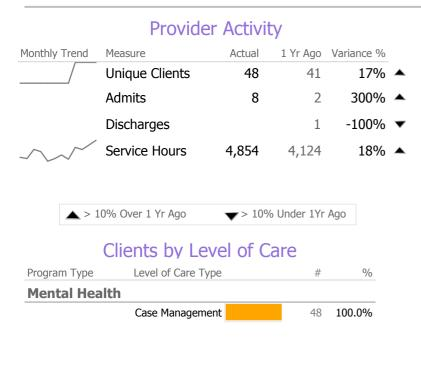
#### St. Vincent DePaul Place Middletown Inc.

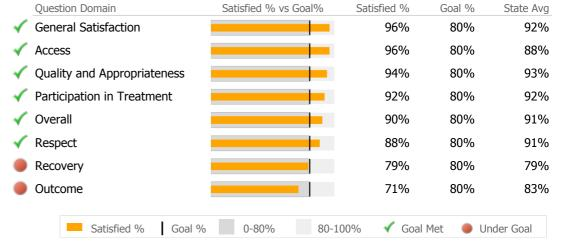
Middletown, CT

Connecticut Dept of Mental Health and Addiction Services Provider Quality Dashboard

Reporting Period: July 2014 - June 2015 (Data as of Sep 17, 2015)



# Consumer Satisfaction Survey (Based on 51 FY14 Surveys)



### **Client Demographics**

Age 18-25 | 26-34 | | 35-44 | | 45-54 | 55-64 | 65+ |

Ethnicity Non-Hispanic Hisp-Puerto Rican Hispanic-Cuban Hispanic-Mexican Hispanic-Other Unknown

#	%	State Avg	Gender	#	%	State Avg
		▼ 16%	Male	35	73%	▲ 60%
3	6%	▼ 24%	Female <mark>—</mark>	13	27%	▼ 40%
3	6%	<b>▼</b> 19%				
17	35%	<b>▲</b> 23%				
23	48%	<b>▲</b> 14%	Race	#	%	State Avg
2	4%	4%	White/Caucasian	35	73%	66%
			Black/African American 📕	12	25%	17%
#	%	State Avg	Other	1	2%	<b>▼</b> 13%
46	96%	▲ 75%	Am. Indian/Native Alaskan			1%
2	4%	12%	Asian			1%
		0%	Multiple Races			1%
		1%	Hawaiian/Other Pacific Islander			0%
			Unknown			3%
		6%				
		6%				

#### Liberty Commons 314290

St. Vincent DePaul Place Middletown Inc. Mental Health - Case Management - Supportive Housing – Development Connecticut Dept of Mental Health and Addiction Services


Program Quality Dashboard

Reporting Period: July 2014 - June 2015 (Data as of Sep 17, 2015)

## **Program Activity**

Measure	Actual	1 Yr Ago	Variance %	
Unique Clients	21	22	-5%	
Admits	-	2	-100%	▼
Discharges	-	1	-100%	▼
Service Hours	2,037	1,929	6%	

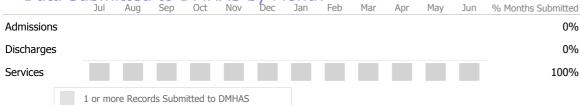
## Data Submission Quality



### Recovery

	,							
	National Recovery Measures (NOMS)	Actual % vs Goal %	Actual	Actual %	Goal %	State Avg	Actual vs Goal	
$\checkmark$	Stable Living Situation		21	100%	85%	93%	15%	
	Service Utilization							
		Actual % vs Goal %	Actual	Actual %	Goal %	State Avg	Actual vs Goal	
$\checkmark$	Clients Receiving Services		21	100%	90%	88%	10%	

# Data Submitted to Sep DMHAS by Month



	▲ > 1	0% Over	<b>V</b> < 10%	Under	
Act	ual	Goal 🗹	Goal Met	Belo	w Goal

\* State Avg based on 54 Active Supportive Housing – Development Programs

### Next Step Supportive Hsg314551

St. Vincent DePaul Place Middletown Inc.

Mental Health - Case Management - Supportive Housing - Scattered Site

Connecticut Dept of Mental Health and Addiction Services

Program Quality Dashboard

Reporting Period: July 2014 - June 2015 (Data as of Sep 17, 2015)

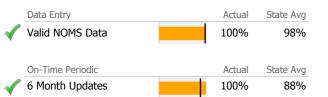
### **Program Activity**

Measure	Actual	1 Yr Ago	Variance %
Unique Clients	27	19	42% 🔺
Admits	8	-	
Discharges	-	-	
Service Hours	2,817	2,195	28% 🔺

### Recovery

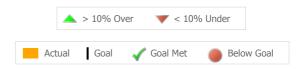
	/							
	National Recovery Measures (NOMS)	Actual % vs Goal %	Actual	Actual %	Goal %	State Avg	Actual vs Goal	
	Stable Living Situation		19	70%	85%	89%	-15%	-
	Service Utilization							
		Actual % vs Goal %	Actual	Actual %	Goal %	State Avg	Actual vs Goal	
$\checkmark$	Clients Receiving Services		27	100%	90%	97%	10%	

## Data Submission Quality



### Data Submitted to DMHAS by Month





\* State Avg based on 69 Active Supportive Housing – Scattered Site Programs