
Stepping Stone House

Meriden, CT

Connecticut Dept of Mental Health and Addiction Services Provider Quality Dashboard

Reporting Period: July 2014 - June 2015 (Data as of Sep 17, 2015)

Provider Activity 1 Yr Ago Variance % Monthly Trend Measure Actual Age **Unique Clients** -87% ▼ 16 127 18-25 Admits 102 **-100%** ▼ 26-34 -86% ▼ Discharges 16 117 35-44 **Bed Days** 1,229 -53% ▼ 2,618 55-64 65+ ▲ > 10% Over 1 Yr Ago > 10% Under 1Yr Ago **Ethnicity** Non-Hispanic Clients by Level of Care Unknown | Program Type Level of Care Type # % Hispanic-Other **Addiction** Hisp-Puerto Rican Residential Services 16 100.0% Hispanic-Cuban



Survey Data Not Available

Supp Rec Hse 164 MtPlsnt560739

Stepping Stone House

Addiction - Residential Services - Supported Recovery Houses

Connecticut Dept of Mental Health and Addiction Services

Program Quality Dashboard

Reporting Period: July 2014 - June 2015 (Data as of Sep 17, 2015)

Program Activity

Measure	Actual	1 Yr Ago	Variance %	
Unique Clients	9	37	-76%	•
Admits	-	27	-100%	•
Discharges	9	28	-68%	•
Bed Days	756	846	-11%	•

Data Submission Quality

Data Entry	Actual	State Avg
Valid NOMS Data	67%	98%
On-Time Periodic	Actual	State Avg
6 Month Updates	N/A	0%

	Jul	Aug	Sep	Oct	Nov	Dec	Jan	Feb	Mar	Apr	May	Jun	% Months Submitted
Admissions													0%
Discharges													17%
	1 or m	ore Recor	ds Subm	nitted to	DMHAS								



^{*} State Avg based on 39 Active Supported Recovery Houses Programs

Supp Rec Hse 168 MtPlsnt560740

Stepping Stone House

Addiction - Residential Services - Supported Recovery Houses

Connecticut Dept of Mental Health and Addiction Services Program Quality Dashboard

Reporting Period: July 2014 - June 2015 (Data as of Sep 17, 2015)

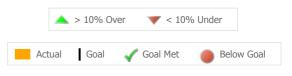
Program Activity

Measure	Actual	1 Yr Ago	Variance %	
Unique Clients	2	38	-95%	\blacksquare
Admits	-	32	-100%	•
Discharges	2	38	-95%	•
Bed Days	95	675	-86%	•

Data Submission Quality



	Jul	Aug	Sep	Oct	Nov	Dec	Jan	Feb	Mar	Apr	May	Jun	% Months Submitted
Admissions													0%
Discharges													17%
	1 or m	ore Record	ds Subn	nitted to	DMHAS								



^{*} State Avg based on 39 Active Supported Recovery Houses Programs

Supported Recovery House - Bunker Ave

Stepping Stone House

Addiction - Residential Services - Supported Recovery Houses

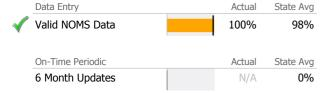
Connecticut Dept of Mental Health and Addiction Services Program Quality Dashboard

Reporting Period: July 2014 - June 2015 (Data as of Sep 17, 2015)

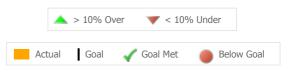
Program Activity

Measure	Actual	1 Yr Ago	Variance %	
Unique Clients	4	29	-86%	\blacksquare
Admits	-	22	-100%	•
Discharges	4	26	-85%	•
Bed Days	368	643	-43%	•

Data Submission Quality







^{*} State Avg based on 39 Active Supported Recovery Houses Programs

Supported Recovery House - Mt. Pleasant

Stepping Stone House

Addiction - Residential Services - Supported Recovery Houses

Connecticut Dept of Mental Health and Addiction Services Program Quality Dashboard

Reporting Period: July 2014 - June 2015 (Data as of Sep 17, 2015)

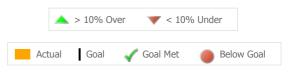
Program Activity

Measure	Actual	1 Yr Ago	Variance %	
Unique Clients	1	25	-96%	•
Admits	-	21	-100%	•
Discharges	1	25	-96%	•
Bed Days	10	165	-94%	•

Data Submission Quality



	Ju	ıl Aug	Sep	Oct	Nov	Dec	Jan	Feb	Mar	Apr	May	Jun	% Months Submitted
Admissions	6												0%
Discharges													8%
	1 or	more Record	ds Sub	mitted to	DMHA	5							



^{*} State Avg based on 39 Active Supported Recovery Houses Programs