Connecticut Dept of Mental Health and Addiction Services
Provider Quality Dashboard

Reporting Period: July 2014 - June 2015 (Data as of Sep 17, 2015)

Provider Activity

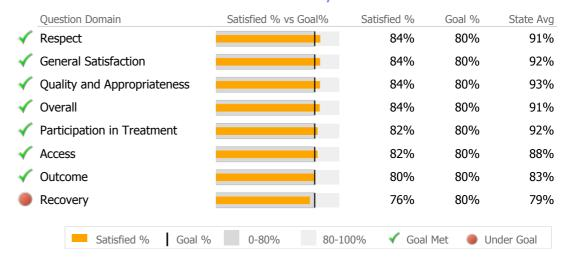




Clients by Level of Care

,170	22.7%								
857	16.6%								
717	13.9%								
672	13.0%								
641	12.4%								
419	8.1%								
114	2.2%								
62	1.2%								
Forensic MH									
498	9.7%								
	419 114 62								

Consumer Satisfaction Survey (Based on 413 FY14 Surveys)



Client Demographics

Age	#	%	State Avg	Gender	#	%	State Avg
18-25	510	13%	16%	Male	2,090	54%	60%
26-34	640	17%	24%	Female	1,759	46%	40%
35-44	672	18%	19%				
45-54	918	24%	23%				
55-64	826	22%	14%	Race	#	%	State Avg
65+	273	7%	4%	White/Caucasian	1,469	40%	▼ 66%
,				Black/African American	1,137	31%	17%
Ethnicity	#	%	State Avg	Other 📙	923	25%	13 %
Non-Hispanic	2,568	67%	75%	Unknown	51	1%	3%
Hisp-Puerto Rican	473	12%	12%	Asian	30	1%	1%
Hispanic-Other	420	11%	6%	Hawaiian/Other Pacific Islander	13	0%	0%
Unknown	334	9%	6%	Multiple Races	10	0%	1%
Į•				Am. Indian/Native Alaskan	7	0%	1%
Hispanic-Mexican	40	1%	1%				
Hispanic-Cuban	14	0%	0%				
	Unique (lients	State Avg	▲ > 10% Over State Avg	> 10% L	Inder S	tate Avo

97 Middle St.Jail Div

Services

Southwest Connecticut Mental Health System

Forensic MH - Forensics Community-based - Court Liaison-Jail Diversion

Connecticut Dept of Mental Health and Addiction Services
Program Quality Dashboard

Goal %

State Avg

Actual vs Goal

Reporting Period: July 2014 - June 2015 (Data as of Sep 17, 2015)

Actual %

Program Activity

Measure	Actual	1 Yr Ago	Variance %	
Unique Clients	306	290	6%	
Admits	293	297	-1%	
Discharges	295	250	18% 🔺	
Service Hours	297	-		

1 or more Records Submitted to DMHAS

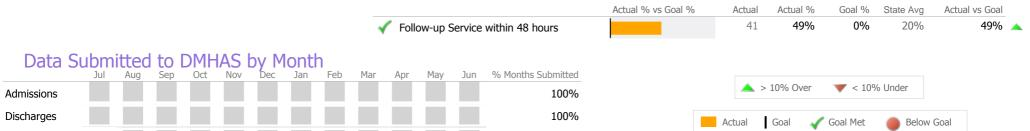
Service Utilization



Actual

Actual % vs Goal %

Jail Diversion



92%

^{*} State Avg based on 18 Active Court Liaison-Jail Diversion Programs

97 MIDDLE/CARE MGT

Southwest Connecticut Mental Health System

Mental Health - Case Management - Standard Case Management

Connecticut Dept of Mental Health and Addiction Services Program Quality Dashboard

Reporting Period: July 2014 - June 2015 (Data as of Sep 17, 2015)

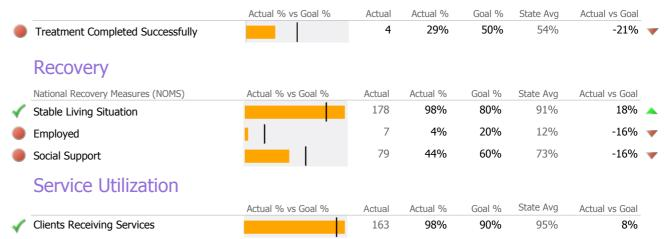
Program Activity

Measure	Actual	1 Yr Ago	Variance %	
Unique Clients	179	170	5%	
Admits	28	23	22%	•
Discharges	14	18	-22%	•
Service Hours	1.970	_		

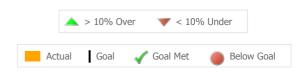
Data Submission Quality

Data Entry	Actual	State Avg
Valid NOMS Data	96%	97%
On-Time Periodic	Actual	State Avg
√ 6 Month Updates	93%	72%

Discharge Outcomes



		Jul	Aug	Sep	Oct	Nov	Dec	Jan	Feb	Mar	Apr	May	Jun	% Months Submitted
Admissions	5													83%
Discharges	5													67%
Services														92%
		1 or mo	ore Recor	ds Subr	mitted to	DMHAS	5							



^{*} State Avg based on 30 Active Standard Case Management Programs

97 Middle/Shltr Plus

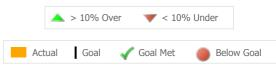
Southwest Connecticut Mental Health System Mental Health - Other - Housing Assistance Connecticut Dept of Mental Health and Addiction Services
Program Quality Dashboard
Reporting Period: July 2014 - June 2015 (Data as of Sep 17, 2015)

Program Activity

Measure	Actual	1 Yr Ago	Variance %	
Unique Clients	397	401	-1%	
Admits	1	70	-99%	•
Discharges	397	5	7840%	•







^{*} State Avg based on 1 Active Housing Assistance Programs

97 MiddleSt.ForensCM

Southwest Connecticut Mental Health System

Mental Health - Case Management - Standard C

Mental Health - Case Management - Standard Case Management

Connecticut Dept of Mental Health and Addiction Services Program Quality Dashboard

Reporting Period: July 2014 - June 2015 (Data as of Sep 17, 2015)

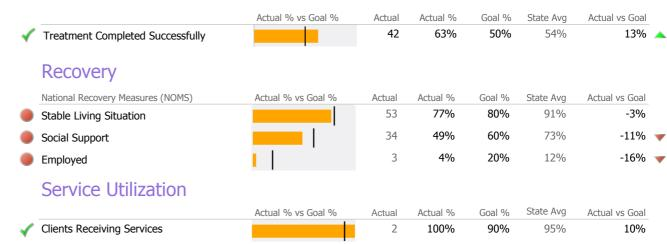
Program Activity

Measure	Actual	1 Yr Ago	Variance %	
Unique Clients	69	88	-22%	\blacksquare
Admits	16	29	-45%	•
Discharges	67	36	86%	•
Service Hours	1,216	1		

Data Submission Quality

Data Entry	Actual	State Avg
Valid NOMS Data	94%	97%
On-Time Periodic	Actual	State Avg
6 Month Updates	0%	72%

Discharge Outcomes



		Jul	Aug	Sep	Oct	Nov	Dec	Jan	Feb	Mar	Apr	May	Jun	% Months Submitted
Admissions	5													50%
Discharges	5													92%
Services														92%
	1	or mo	re Recor	rds Subn	nitted to	DMHAS								



^{*} State Avg based on 30 Active Standard Case Management Programs

ACT Middle Street Program 128B

Southwest Connecticut Mental Health System

Mental Health - ACT - Assertive Community Treatment

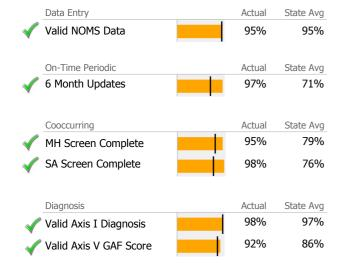
Connecticut Dept of Mental Health and Addiction Services Program Quality Dashboard

Reporting Period: July 2014 - June 2015 (Data as of Sep 17, 2015)

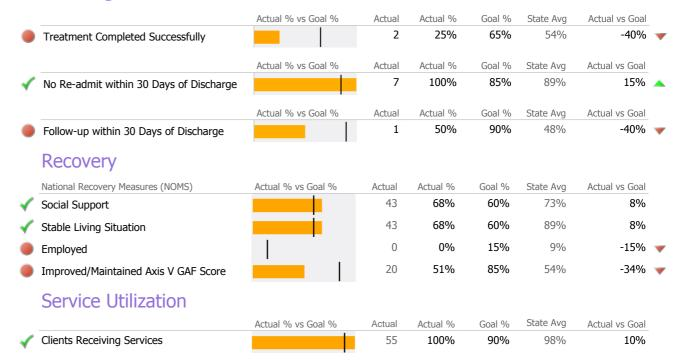
Program Activity

Measure	Actual	1 Yr Ago	Variance %	
Unique Clients	62	22	182%	•
Admits	41	22	86%	•
Discharges	8	-		
Service Hours	2,668	-		

Data Submission Quality



Discharge Outcomes



	Jul	Aug	Sep	Oct	Nov	Dec	Jan	Feb	Mar	Apr	May	Jun	% Months Submitted
Admissions													92%
Discharges													58%
Services													92%
	1 or m	ore Recoi	rds Subr	nitted to	DMHAS								



^{*} State Avg based on 10 Active Assertive Community Treatment Programs

Reporting Period: July 2014 - June 2015 (Data as of Sep 17, 2015)

Program Activity

Measure	Actual	1 Yr Ago	Variance %	
Unique Clients	508	624	-19%	•
Admits	628	859	-27%	•
Discharges	629	863	-27%	•

Crisis



Data Submitted to DMHAS by Month

		Jul	Aug	Sep	Oct	Nov	Dec	Jan	Feb	Mar	Apr	May	Jun	% Months Submitted
Admissions	5													100%
Discharges	6													100%
		1 or mo	ore Recor	ds Subn	nitted to	DMHAS								



> 10% Over

< 10% Under</p>

^{*} State Avg based on 25 Active Mobile Crisis Team Programs

BPT Ctrl AIP PICU 1

Southwest Connecticut Mental Health System

Mental Health - Inpatient Services - Acute Psychiatric

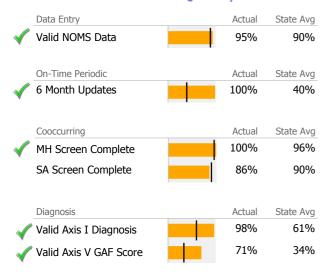
Connecticut Dept of Mental Health and Addiction Services Program Quality Dashboard

Reporting Period: July 2014 - June 2015 (Data as of Sep 17, 2015)

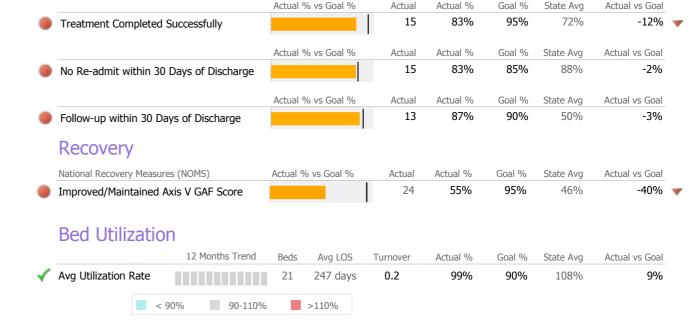
Program Activity

Measure	Actual	1 Yr Ago	Variance %	
Unique Clients	51	58	-12%	•
Admits	27	36	-25%	•
Discharges	18	25	-28%	•
Transfers - In	4	5	-20%	•
Transfers - Out	14	16	-13%	•
Bed Days	7,593	7,539	1%	

Data Submission Quality



Discharge Outcomes



Data	Jubiji	itteu											
	Jul	Aug	Sep	Oct	Nov	Dec	Jan	Feb	Mar	Apr	May	Jun	% Months Submitted
Admissions													92%
Discharges													75%
	1 or mo	ore Record	ds Subr	mitted to	DMHAS								



^{*} State Avg based on 29 Active Acute Psychiatric Programs

Bpt Ctrl AIP PICU 2

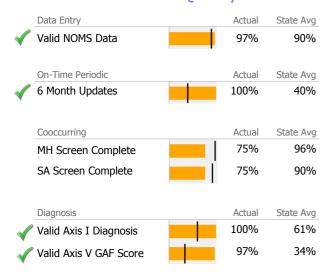
Southwest Connecticut Mental Health System Mental Health - Inpatient Services - Acute Psychiatric Connecticut Dept of Mental Health and Addiction Services Program Quality Dashboard

Reporting Period: July 2014 - June 2015 (Data as of Sep 17, 2015)

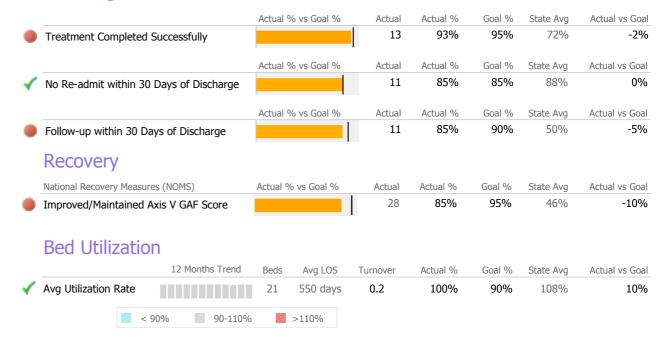
Program Activity

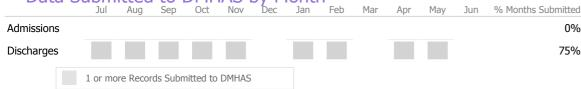
Measure	Actual	1 Yr Ago	Variance %	
Unique Clients	38	39	-3%	
Admits	-	1	-100%	•
Discharges	14	19	-26%	•
Transfers - In	18	18	0%	
Transfers - Out	3	1	200%	•
Bed Days	7,652	7,620	0%	

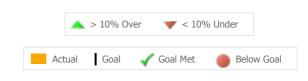
Data Submission Quality



Discharge Outcomes







^{*} State Avg based on 29 Active Acute Psychiatric Programs

BPT Ctrl Res Tran

Southwest Connecticut Mental Health System Mental Health - Other - Other Connecticut Dept of Mental Health and Addiction Services Program Quality Dashboard

Reporting Period: July 2014 - June 2015 (Data as of Sep 17, 2015)

Program Activity

Measure	Actual	1 Yr Ago	Variance %	
Unique Clients	60	66	-9%	
Admits	47	50	-6%	
Discharges	45	55	-18%	•
Service Hours	441	-		

		Jul	Aug	Sep	Oct	Nov	Dec	Jan	Feb	Mar	Apr	May	Jun	% Months Submitted
Admissions														100%
Discharges														92%
Services														92%
	1	or mor	re Recor	ds Subm	nitted to	DMHAS								



^{*} State Avg based on 13 Active Other Programs

BPTCtl YAS SPPOP

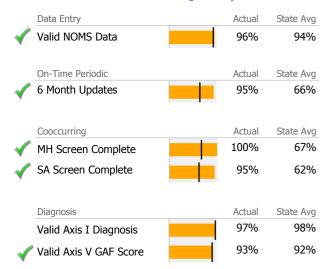
Southwest Connecticut Mental Health System Mental Health - Outpatient - Standard Outpatient Connecticut Dept of Mental Health and Addiction Services Program Quality Dashboard

Reporting Period: July 2014 - June 2015 (Data as of Sep 17, 2015)

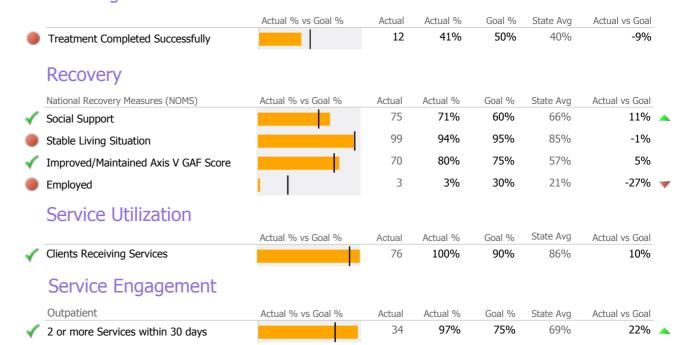
Program Activity

Measure	Actual	1 Yr Ago	Variance %	
Unique Clients	105	111	-5%	
Admits	35	31	13%	•
Discharges	29	41	-29%	•
Service Hours	14.676	_		

Data Submission Quality



Discharge Outcomes



	Jul	Aug	Sep	Oct	Nov	Dec	Jan	Feb	Mar	Apr	May	Jun	% Months Submitted
Admissions													92%
Discharges													92%
Services													92%
	1 or n	nore Reco	rds Subr	nitted to	DMHAS								



^{*} State Avg based on 93 Active Standard Outpatient Programs

Bridgeport Diagnosis and Evaluation CTR

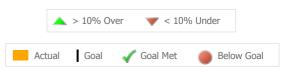
Southwest Connecticut Mental Health System Mental Health - Intake - Central Intake Connecticut Dept of Mental Health and Addiction Services Program Quality Dashboard

Reporting Period: July 2014 - June 2015 (Data as of Sep 17, 2015)

Program Activity

Measure	Actual	1 Yr Ago	Variance %	
Unique Clients	482	594	-19%	•
Admits	363	490	-26%	•
Discharges	466	462	1%	
Service Hours	1,864	1		

	Ju	l Aug	Sep	Oct	Nov	Dec	Jan	Feb	Mar	Apr	May	Jun	% Months Submitted
Admissions													100%
Discharges													100%
Services													92%
	1 or	more Reco	rds Subr	nitted to	DMHAS								



^{*} State Avg based on 10 Active Central Intake Programs

Bridgeport Liaison Program

Southwest Connecticut Mental Health System

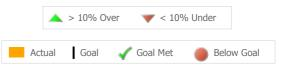
Mental Health - Other - Other

Connecticut Dept of Mental Health and Addiction Services
Program Quality Dashboard
Reporting Period: July 2014 - June 2015 (Data as of Sep 17, 2015)

Program Activity

Measure	Actual	1 Yr Ago	Variance %
Unique Clients	19		
Admits	20	-	
Discharges	13	-	
Service Hours	73	-	

	Jul	Aug	Sep	Oct	Nov	Dec	Jan	Feb	Mar	Apr	May	Jun	% Months Submitted
Admissions	5												58%
Discharges	;												58%
Services													75%
	1 or n	nore Reco	rds Subr	nitted to	DMHAS	,							



^{*} State Avg based on 13 Active Other Programs

Care Management Srvs

Southwest Connecticut Mental Health System

Montal Health Case Management Standard (

Mental Health - Case Management - Standard Case Management

Connecticut Dept of Mental Health and Addiction Services Program Quality Dashboard

Reporting Period: July 2014 - June 2015 (Data as of Sep 17, 2015)

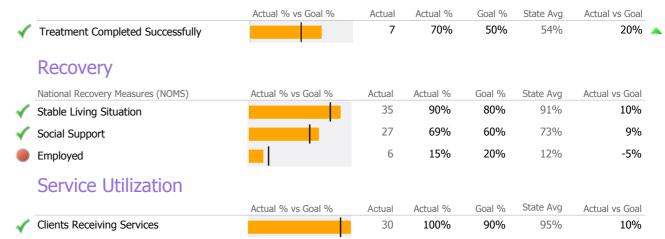
Program Activity

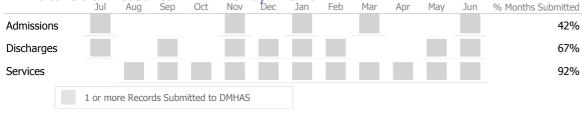
Measure	Actual	1 Yr Ago	Variance %	
Unique Clients	39	51	-24%	•
Admits	8	13	-38%	•
Discharges	10	20	-50%	•
Service Hours	1,259	-		

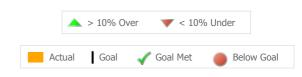
Data Submission Quality

Data Entry	Actual	State Avg
Valid NOMS Data	96%	97%
On-Time Periodic	Actual	State Avg
6 Month Updates	100%	72%

Discharge Outcomes







^{*} State Avg based on 30 Active Standard Case Management Programs

Clinical Services Unit

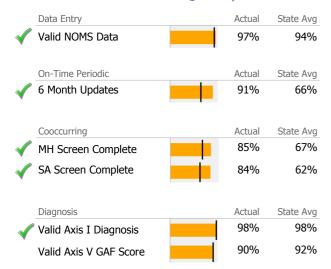
Southwest Connecticut Mental Health System Mental Health - Outpatient - Standard Outpatient Connecticut Dept of Mental Health and Addiction Services Program Quality Dashboard

Reporting Period: July 2014 - June 2015 (Data as of Sep 17, 2015)

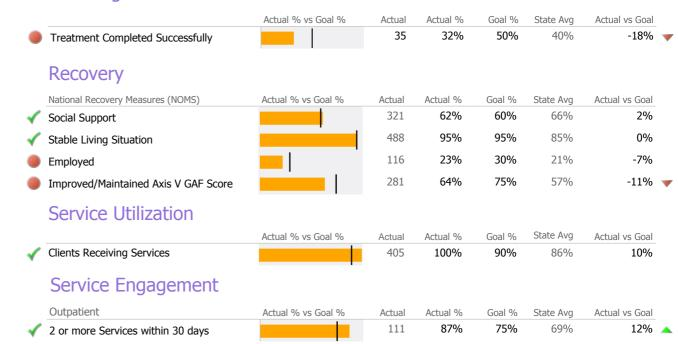
Program Activity

Measure	Actual	1 Yr Ago	Variance %	
Unique Clients	509	486	5%	
Admits	128	107	20%	•
Discharges	109	101	8%	
Service Hours	9,248	_		

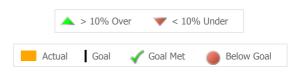
Data Submission Quality



Discharge Outcomes



	Jul	Aug	Sep	Oct	Nov	Dec	Jan	Feb	Mar	Apr	May	Jun	% Months Submitted
Admissions													100%
Discharges													100%
Services													92%
	1 or m	ore Recoi	rds Subn	nitted to	DMHAS								



^{*} State Avg based on 93 Active Standard Outpatient Programs

CO-OCCURRING TREATMENT UNIT

Southwest Connecticut Mental Health System

Mental Health - Inpatient Services - Acute Psychiatric

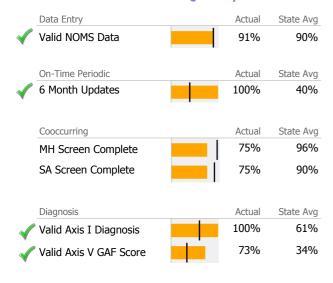
Connecticut Dept of Mental Health and Addiction Services Program Quality Dashboard

Reporting Period: July 2014 - June 2015 (Data as of Sep 17, 2015)

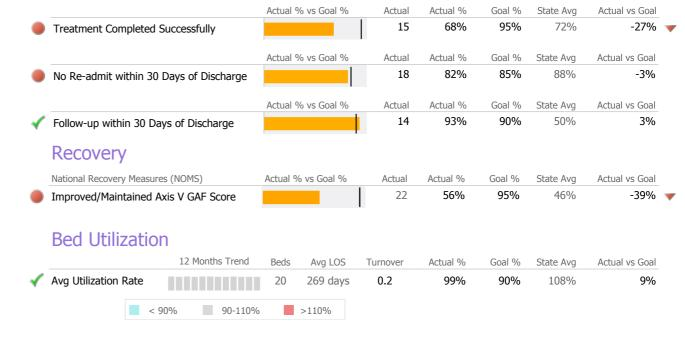
Program Activity

Measure	Actual	1 Yr Ago	Variance %	
Unique Clients	51	56	-9%	
Admits	27	36	-25%	•
Discharges	22	30	-27%	•
Transfers - In	6	4	50%	•
Transfers - Out	11	10	10%	
Bed Days	7,255	7,167	1%	

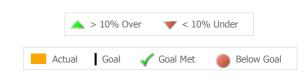
Data Submission Quality



Discharge Outcomes



	Jul	Aug	Sep	Oct	Nov	Dec	Jan	Feb	Mar	Apr	May	Jun	% Months Submitted
Admissions													92%
Discharges													92%
	1 or mo	ore Reco	rds Subn	nitted to	DMHAS								



^{*} State Avg based on 29 Active Acute Psychiatric Programs

CORP Post-Release

Southwest Connecticut Mental Health System Forensic MH - Forensics Community-based - Re-entry Programs Connecticut Dept of Mental Health and Addiction Services Program Quality Dashboard

Reporting Period: July 2014 - June 2015 (Data as of Sep 17, 2015)

Program Activity

Measure	Actual	1 Yr Ago	Variance %
Unique Clients	0		
Admits	-	-	
Discharges	-	-	
Service Hours	-	-	

Data	Jul		Oct		Jan	Mar	Apr	May	Jun	% Months Submitted
Admissions										0%
Discharges										0%





^{*} State Avg based on 2 Active Re-entry Programs Programs

Crisis Outreach

Southwest Connecticut Mental Health System Mental Health - Crisis Services - Mobile Crisis Team Connecticut Dept of Mental Health and Addiction Services Program Quality Dashboard

Reporting Period: July 2014 - June 2015 (Data as of Sep 17, 2015)

Program Activity

Measure	Actual	1 Yr Ago	Variance %	
Unique Clients	33	78	-58%	•
Admits	30	81	-63%	•
Discharges	33	81	-59%	•

Crisis



	Jul	Aug	Sep	Oct	Nov	Dec	Jan	Feb	Mar	Apr	May	Jun	% Months Submitted
Admissions													67%
Discharges													67%
	1 or mo	re Recoi	rds Subn	nitted to	DMHAS								



^{*} State Avg based on 25 Active Mobile Crisis Team Programs

CSP/RP - Stamford

Southwest Connecticut Mental Health System Mental Health - Community Support - CSP Connecticut Dept of Mental Health and Addiction Services Program Quality Dashboard

Reporting Period: July 2014 - June 2015 (Data as of Sep 17, 2015)

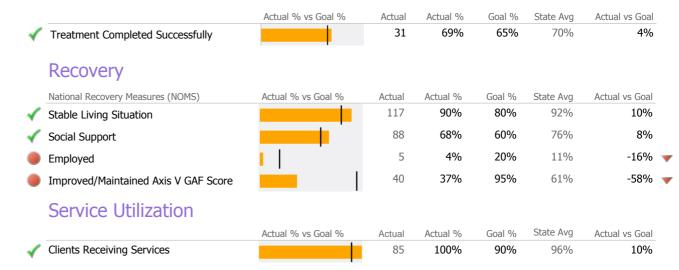
Program Activity

Measure	Actual	1 Yr Ago	Variance %	
Unique Clients	125	131	-5%	
Admits	34	39	-13%	•
Discharges	45	35	29%	•
Service Hours	3,409	2		

Data Submission Quality

Data Entry	Actual	State Avg
Valid NOMS Data	95%	96%
On-Time Periodic	Actual	State Avg
6 Month Updates	100%	92%
Cooccurring	Actual	State Avg
✓ MH Screen Complete	90%	67%
SA Screen Complete	79%	65%
Diagnosis	Actual	State Avg
Valid Axis I Diagnosis	96%	97%
Valid Axis V GAF Score	89%	93%

Discharge Outcomes



	<u> </u>				, , ,	\sim ,							
	Jul	Aug	Sep	Oct	Nov	Dec	Jan	Feb	Mar	Apr	May	Jun	% Months Submitted
Admissions													75%
Discharges													92%
Services													92%
	1 or mo	ore Recor	ds Subr	mitted to	DMHAS								



^{*} State Avg based on 40 Active CSP Programs

CSP/RP Central Avenue

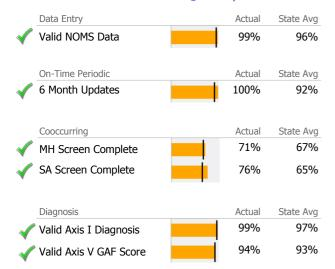
Southwest Connecticut Mental Health System Mental Health - Community Support - CSP Connecticut Dept of Mental Health and Addiction Services Program Quality Dashboard

Reporting Period: July 2014 - June 2015 (Data as of Sep 17, 2015)

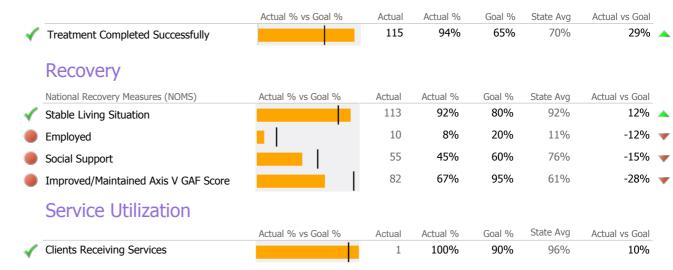
Program Activity

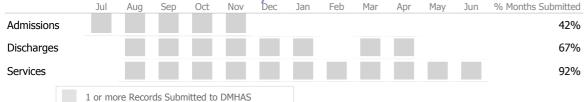
Measure	Actual	1 Yr Ago	Variance %	
Unique Clients	123	202	-39%	•
Admits	14	70	-80%	•
Discharges	122	102	20%	•
Service Hours	3,041	_		

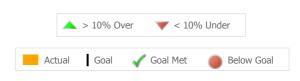
Data Submission Quality



Discharge Outcomes







^{*} State Avg based on 40 Active CSP Programs

CSP/RP, Middle Street, Bridgeport

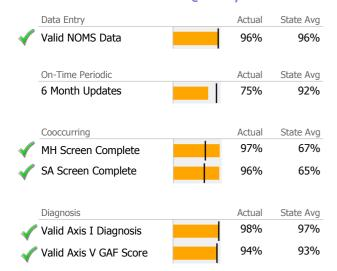
Southwest Connecticut Mental Health System Mental Health - Community Support - CSP Connecticut Dept of Mental Health and Addiction Services Program Quality Dashboard

Reporting Period: July 2014 - June 2015 (Data as of Sep 17, 2015)

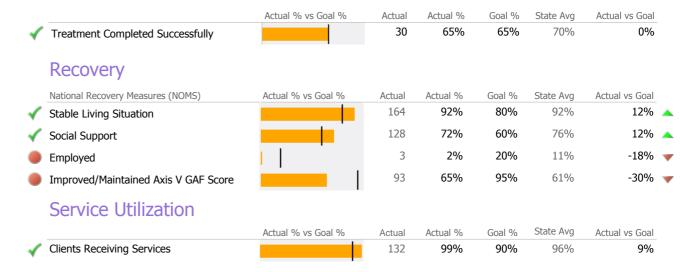
Program Activity

Measure	Actual	1 Yr Ago	Variance %	
Unique Clients	179	171	5%	
Admits	62	43	44%	•
Discharges	46	55	-16%	•
Service Hours	6,263	_		

Data Submission Quality



Discharge Outcomes



Data Submitted to DMHAS by Month

	Jul	Aug	Sep	Oct	Nov	Dec	Jan	Feb	Mar	Apr	May	Jun	% Months Submitted
Admissions													100%
Discharges													100%
Services													92%

 ${\bf 1}$ or more Records Submitted to DMHAS



^{*} State Avg based on 40 Active CSP Programs

FSD - Clinical Services Unit 1

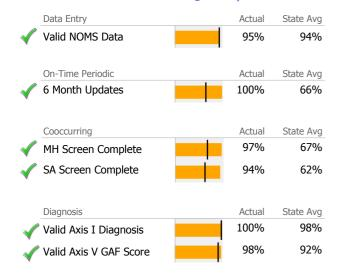
Southwest Connecticut Mental Health System Mental Health - Outpatient - Standard Outpatient Connecticut Dept of Mental Health and Addiction Services Program Quality Dashboard

Reporting Period: July 2014 - June 2015 (Data as of Sep 17, 2015)

Program Activity

Measure	Actual	1 Yr Ago	Variance %	
Unique Clients	245	330	-26%	•
Admits	33	132	-75%	•
Discharges	102	127	-20%	•
Service Hours	3,585			

Data Submission Quality



Discharge Outcomes



	Ju	Aug	Sep	Oct	Nov	Dec	Jan	Feb	Mar	Apr	May	Jun	% Months Submitted
Admissions													50%
Discharges													100%
Services													92%
	1 or	more Reco	rds Subr	nitted to	DMHAS								



^{*} State Avg based on 93 Active Standard Outpatient Programs

FSD - Clinical Services Unit 2

Southwest Connecticut Mental Health System

Mental Health - Case Management - Standard Case Management

Connecticut Dept of Mental Health and Addiction Services Program Quality Dashboard

Reporting Period: July 2014 - June 2015 (Data as of Sep 17, 2015)

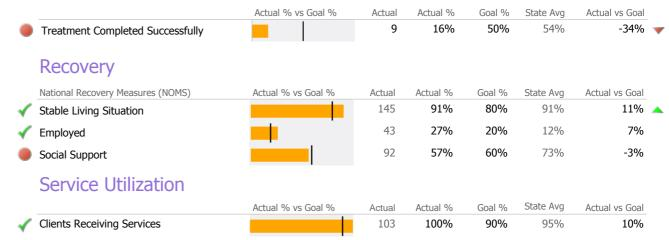
Program Activity

Measure	Actual	I Yr Ago	variance %
Unique Clients	158		
Admits	160	-	
Discharges	57	-	
Service Hours	1.408	_	

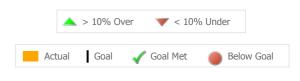
Data Submission Quality

Data Entry	Actual	State Avg
Valid NOMS Data	95%	97%
On-Time Periodic	Actual	State Avg
6 Month Updates	100%	72%

Discharge Outcomes



	Jul	Aug	Sep	Oct	Nov	Dec	Jan	Feb	Mar	Apr	May	Jun	% Months Submitted
Admissions													75%
Discharges													67%
Services													67%
	1 or	more Reco	rds Subr	mitted to	DMHAS	5							



^{*} State Avg based on 30 Active Standard Case Management Programs

FSD Jail Div

Services

Southwest Connecticut Mental Health System

1 or more Records Submitted to DMHAS

Forensic MH - Forensics Community-based - Court Liaison-Jail Diversion

Connecticut Dept of Mental Health and Addiction Services Program Quality Dashboard

* State Avg based on 18 Active Court Liaison-Jail Diversion Programs

Reporting Period: July 2014 - June 2015 (Data as of Sep 17, 2015)

Program Activity Service Utilization Actual % vs Goal % Actual Actual % Goal % State Avg Actual vs Goal Measure Actual 1 Yr Ago Variance % Clients Receiving Services 32 94% 90% 46% 4% Unique Clients 196 194 1% Admits 162 156 4% 171 168 2% Discharges Service Hours 760 Jail Diversion Goal % Actual % vs Goal % Actual Actual % State Avg Actual vs Goal Follow-up Service within 48 hours 42 76% 0% 20% 76% Data Submitted to DMHAS by Month Sep Dec % Months Submitted Feb Mar Jun > 10% Over < 10% Under</p> Admissions 100% 100% Discharges Actual Goal Goal Met Below Goal

92%

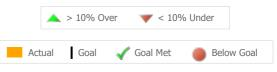
Connecticut Dept of Mental Health and Addiction Services Program Quality Dashboard

Reporting Period: July 2014 - June 2015 (Data as of Sep 17, 2015)

Program Activity

Measure	Actual	1 Yr Ago	Variance %	
Unique Clients	67	4	1575%	•
Admits	65	-		
Discharges	52	-		
Service Hours	372	-		

		Jul	Aug	Sep	Oct	Nov	Dec	Jan	Feb	Mar	Apr	May	Jun	% Months Submitted
Admission	S													50%
Discharges	5													50%
Services														92%
	10	or moi	re Recor	ds Subm	nitted to	DMHAS								



^{*} State Avg based on 13 Active Other Programs

FSD Mobile Crisis

Southwest Connecticut Mental Health System Mental Health - Crisis Services - Mobile Crisis Team Connecticut Dept of Mental Health and Addiction Services Program Quality Dashboard

Reporting Period: July 2014 - June 2015 (Data as of Sep 17, 2015)

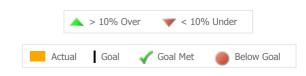
Program Activity

Measure	Actual	1 Yr Ago	Variance %
Unique Clients	319	352	-9%
Admits	371	405	-8%
Discharges	368	405	-9%

Crisis



	Jul	Aug	Sep	Oct	Nov	Dec	Jan	Feb	Mar	Apr	May	Jun	% Months Submitted
Admissions													100%
Discharges													100%
	1 or mo	re Reco	rds Subn	nitted to	DMHAS								



^{*} State Avg based on 25 Active Mobile Crisis Team Programs

FSD Norwalk Res Tran

Southwest Connecticut Mental Health System

Mental Health - Other - Other


Connecticut Dept of Mental Health and Addiction Services Program Quality Dashboard

Reporting Period: July 2014 - June 2015 (Data as of Sep 17, 2015)

Program Activity

Measure	Actual	1 Yr Ago	Variance %	
Unique Clients	25	26	-4%	
Admits	18	23	-22%	•
Discharges	20	19	5%	
Service Hours	24	-		

		Jul	Aug	Sep	Oct	Nov	Dec	Jan	Feb	Mar	Apr	May	Jun	% Months Submitted
Admissions	5													83%
Discharges	5													67%
Services														50%
	10	or mor	e Recor	ds Subn	nitted to	DMHAS								



^{*} State Avg based on 13 Active Other Programs

FSD Recovery Support Services

Southwest Connecticut Mental Health System Mental Health - Outpatient - Standard Outpatient Connecticut Dept of Mental Health and Addiction Services Program Quality Dashboard

Reporting Period: July 2014 - June 2015 (Data as of Sep 17, 2015)

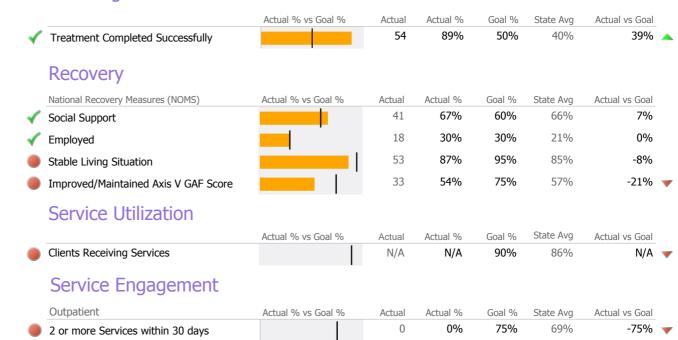
Program Activity

Measure	Actual	1 Yr Ago	Variance %	
Unique Clients	61	90	-32%	•
Admits	-	50	-100%	•
Discharges	61	30	103%	•
Service Hours	279	_		

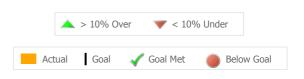
Data Submission Quality

	*	
Data Entry	Actual	State Avg
Valid NOMS Data	92%	94%
On-Time Periodic	Actual	State Avg
6 Month Updates	N/A	66%
·		
Cooccurring	Actual	State Avg
MH Screen Complete	33%	67%
SA Screen Complete	67%	62%
Diagnosis	Actual	State Avg
√ Valid Axis I Diagnosis	100%	98%
√ Valid Axis V GAF Score	97%	92%
4		

Discharge Outcomes



	Jul	Aug	Sep	Oct	Nov	Dec	Jan	Feb	Mar	Apr	May	Jun	% Months Submitted
Admissions													0%
Discharges													50%
Services													58%
	1 or mo	ore Reco	ds Subn	nitted to	DMHAS								



^{*} State Avg based on 93 Active Standard Outpatient Programs

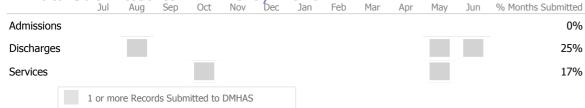
FSD Shelter CM

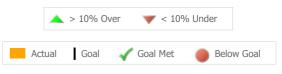
Southwest Connecticut Mental Health System Mental Health - Other - Other Connecticut Dept of Mental Health and Addiction Services
Program Quality Dashboard
Reporting Period: July 2014 - June 2015 (Data as of Sep 17, 2015)

Program Activity

Measure	Actual	1 Yr Ago	Variance %	
Unique Clients	112	113	-1%	
Admits	-	1	-100%	•
Discharges	111	1	11000%	•
Service Hours	1	_		

Data Submitted to DMHAS by Month Sep Oct Nov Dec Jan Feb





^{*} State Avg based on 13 Active Other Programs

FSD Triage Program

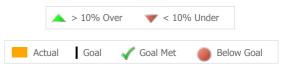
Southwest Connecticut Mental Health System Mental Health - Intake - Central Intake Connecticut Dept of Mental Health and Addiction Services Program Quality Dashboard

Reporting Period: July 2014 - June 2015 (Data as of Sep 17, 2015)

Program Activity

Measure	Actual	1 Yr Ago	Variance %
Unique Clients	46		
Admits	46	-	
Discharges	42	-	
Service Hours	148	-	

	Jul	Aug	Sep	Oct	Nov	Dec	Jan	Feb	Mar	Apr	May	Jun	% Months Submitted
Admissions													33%
Discharges													33%
Services													33%
	1 or m	ore Reco	rds Subn	nitted to	DMHAS								



^{*} State Avg based on 10 Active Central Intake Programs

FSD Young Adult Service Program


Southwest Connecticut Mental Health System Mental Health - Outpatient - Standard Outpatient Connecticut Dept of Mental Health and Addiction Services Program Quality Dashboard

Reporting Period: July 2014 - June 2015 (Data as of Sep 17, 2015)

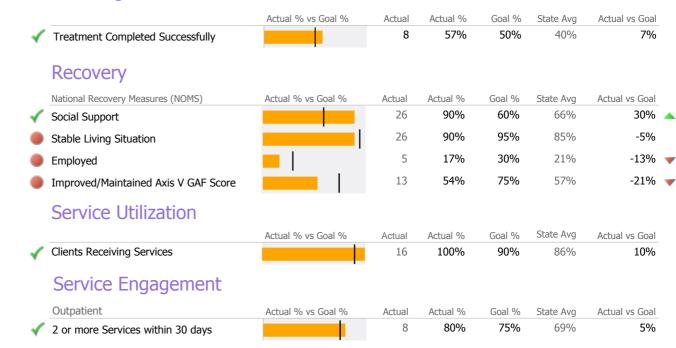
Program Activity

Measure	Actual	1 Yr Ago	Variance %	
Unique Clients	28	20	40%	•
Admits	10	20	-50%	•
Discharges	14	1	1300%	•
Service Hours	1.568	_		

Data Submission Quality



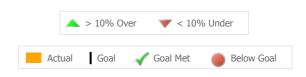
Discharge Outcomes



Data Submitted to DMHAS by Month

1 or more Records Submitted to DMHAS

Discharges 839		Jul	Aug	Sep	Oct	Nov	Dec	Jan	Feb	Mar	Apr	May	Jun	% Months Submitted
	Admissions													58%
Services 929	Discharges													83%
	Services													92%



^{*} State Avg based on 93 Active Standard Outpatient Programs

Reporting Period: July 2014 - June 2015 (Data as of Sep 17, 2015)

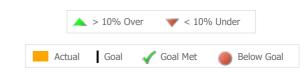
Program Activity

Measure	Actual	1 Yr Ago	Variance %	
Unique Clients	3	33	-91%	•
Admits	2	34	-94%	•
Discharges	2	34	-94%	•

Crisis







^{*} State Avg based on 25 Active Mobile Crisis Team Programs

FSD/YOUNG ADULT SERVICES

Southwest Connecticut Mental Health System Mental Health - Outpatient - Standard Outpatient

1 Vr Ago Variance %

Connecticut Dept of Mental Health and Addiction Services Program Quality Dashboard

Reporting Period: July 2014 - June 2015 (Data as of Sep 17, 2015)

Program Activity

Measure	Actual	I II Ago	Variance 70
Unique Clients	0		
Admits	-	-	
Discharges	-	-	
Service Hours	_	_	

Data Submission Quality

	_		
Data Entry		Actual	State Avg
Valid NOMS Data		N/A	94%
On-Time Periodic		Actual	State Avg
6 Month Updates		N/A	66%
Cooccurring		Actual	State Avg
Cooccurring		Actual	State Avy
MH Screen Complete		N/A	67%
SA Screen Complete		N/A	62%

Discharge Outcomes

	Actual % vs Goal %	Actual	Actual %	Goal %	State Avg	Actual vs Goal	
Treatment Completed Successfully		N/A	N/A	50%	40%	N/A	
Recovery							
National Recovery Measures (NOMS)	Actual % vs Goal %	Actual	Actual %	Goal %	State Avg	Actual vs Goal	
Employed		N/A	N/A	30%	21%	-30%	_
Improved/Maintained Axis V GAF Score	· 1	N/A	N/A	75%	57%	-75%	_
Social Support		N/A	N/A	60%	66%	-60%	_
Stable Living Situation		N/A	N/A	95%	85%	-95%	_
Service Utilization							
	Actual % vs Goal %	Actual	Actual %	Goal %	State Avg	Actual vs Goal	
Clients Receiving Services		N/A	N/A	90%	86%	N/A	_

Data Submitted to DMHAS by Month Sep Oct Nov Dec Jan Feb

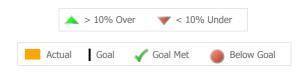
Admissions

Discharges

Oct Nov Dec Jan Feb Mar Apr May Jun % Months Submitted

O%

O%



^{*} State Avg based on 93 Active Standard Outpatient Programs

Immediate Service Ctr

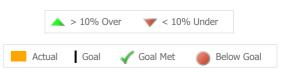
Southwest Connecticut Mental Health System Mental Health - Intake - Central Intake Connecticut Dept of Mental Health and Addiction Services Program Quality Dashboard

Reporting Period: July 2014 - June 2015 (Data as of Sep 17, 2015)

Program Activity

Measure	Actual	1 Yr Ago	Variance %	
Unique Clients	159	390	-59%	•
Admits	88	344	-74%	•
Discharges	162	330	-51%	•
Service Hours	599	1		

	Jul	Aug	Sep	Oct	Nov	Dec	Jan	Feb	Mar	Apr	May	Jun	% Months Submitted
Admission	s												50%
Discharge	s												92%
Services													92%
	1 or r	nore Reco	rds Subr	nitted to	DMHAS								



^{*} State Avg based on 10 Active Central Intake Programs

Main Access CM

Southwest Connecticut Mental Health System

Mental Health - Case Management - Standard Case Management

Connecticut Dept of Mental Health and Addiction Services Program Quality Dashboard

Reporting Period: July 2014 - June 2015 (Data as of Sep 17, 2015)

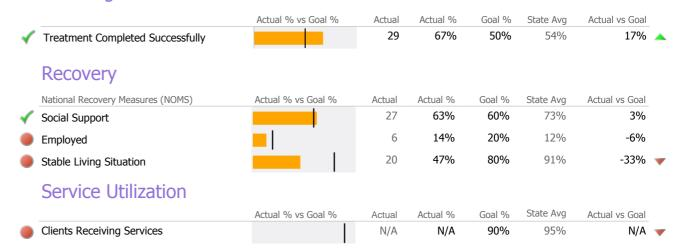
Program Activity

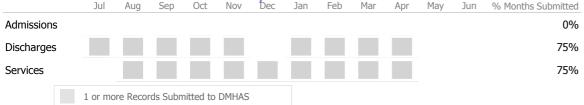
Measure	Actual	1 Yr Ago	Variance %	
Unique Clients	43	141	-70%	\blacksquare
Admits	-	103	-100%	•
Discharges	43	101	-57%	•
Service Hours	220	_		

Data Submission Quality

Data Entry	Actual	State Avg
Valid NOMS Data	89%	97%
On-Time Periodic	Actual	State Avg
6 Month Updates	N/A	72%

Discharge Outcomes







^{*} State Avg based on 30 Active Standard Case Management Programs

Medication Clinic

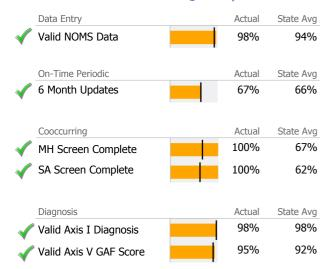
Southwest Connecticut Mental Health System Mental Health - Outpatient - Standard Outpatient Connecticut Dept of Mental Health and Addiction Services Program Quality Dashboard

Reporting Period: July 2014 - June 2015 (Data as of Sep 17, 2015)

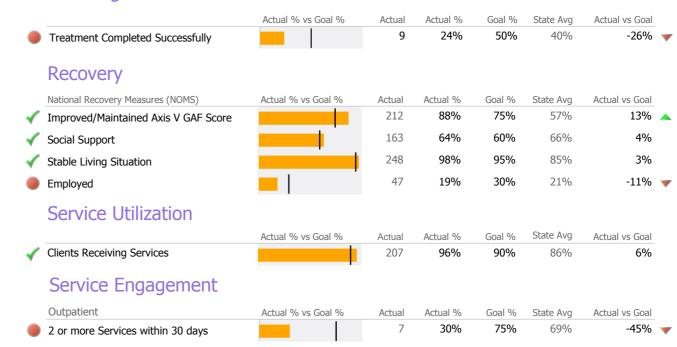
Program Activity

Measure	Actual	1 Yr Ago	Variance %	
Unique Clients	253	254	0%	
Admits	23	16	44%	•
Discharges	38	24	58%	•
Service Hours	2,001	5		

Data Submission Quality



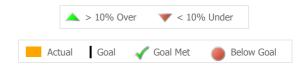
Discharge Outcomes



Data Submitted to DMHAS by Month

1 or more Records Submitted to DMHAS

	Jul	Aug	Sep	Oct	Nov	Dec	Jan	Feb	Mar	Apr	May	Jun	% Months Submitted
Admissions													75%
Discharges													83%
Services													92%



^{*} State Avg based on 93 Active Standard Outpatient Programs

MIDDLE ST.CLIN CMGMT TM.BRIDGEPORT

Southwest Connecticut Mental Health System

Mental Health - Case Management - Standard Case Management

Connecticut Dept of Mental Health and Addiction Services Program Quality Dashboard

Reporting Period: July 2014 - June 2015 (Data as of Sep 17, 2015)

Program Activity Discharge Outcomes Measure 1 Yr Ago Variance % Actual Actual % vs Goal % Actual Actual % Goal % State Avg Actual vs Goal Unique Clients N/A N/A 50% 54% N/A Treatment Completed Successfully Admits Recovery Discharges National Recovery Measures (NOMS) Actual % vs Goal % Actual Actual % Goal % State Avg Actual vs Goal Service Hours N/A N/A 20% 12% -20% 🔻 **Employed** 60% 73% -60% 🔻 N/A N/A Social Support **Data Submission Quality** -80% -Stable Living Situation N/A N/A 80% 91% Data Entry Actual State Avg Service Utilization Valid NOMS Data N/A 97% State Avg Actual % vs Goal % Actual Actual % Goal % Actual vs Goal Clients Receiving Services N/A N/A 90% 95% N/A 🔻 On-Time Periodic Actual State Avg 72% 6 Month Updates

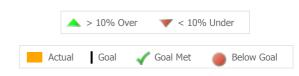
Jun % Months Submitted



Admissions 0%
Discharges 0%

Apr

May



^{*} State Avg based on 30 Active Standard Case Management Programs

New SWMHS Preadmit

Southwest Connecticut Mental Health System Mental Health - Intake - Central Intake Connecticut Dept of Mental Health and Addiction Services Program Quality Dashboard

Reporting Period: July 2014 - June 2015 (Data as of Sep 17, 2015)

Program Activity

Measure	Actual	1 Yr Ago	Variance %
Unique Clients	10		
Admits	10	-	
Discharges	10	-	
Service Hours	3	-	

	Jul	Aug	Sep	Oct	Nov	Dec	Jan	Feb	Mar	Apr	May	Jun	% Months Submitted
Admissions													25%
Discharges													33%
Services													25%
	1 or m	nore Recor	ds Subr	nitted to	DMHAS								



^{*} State Avg based on 10 Active Central Intake Programs

NURSING FACILITY

Southwest Connecticut Mental Health System

Mental Health - Case Management - Standard Case Management

Connecticut Dept of Mental Health and Addiction Services Program Quality Dashboard

Reporting Period: July 2014 - June 2015 (Data as of Sep 17, 2015)

Program Activity

Measure	Actual	1 Yr Ago	Variance %
Unique Clients	0		
Admits	-	-	
Discharges	-	-	
Service Hours	-	-	

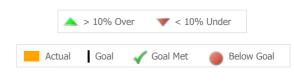
Data Submission Quality

Data Entry	Actual	State Avg
Valid NOMS Data	N/A	97%
On-Time Periodic	Actual	State Avg
6 Month Updates	N/A	72%

Discharge Outcomes

	Actual % vs Goal %	Actual	Actual %	Goal %	State Avg	Actual vs Goal	
Treatment Completed Successfully		N/A	N/A	50%	54%	N/A	
Recovery							
National Recovery Measures (NOMS)	Actual % vs Goal %	Actual	Actual %	Goal %	State Avg	Actual vs Goal	
Employed		N/A	N/A	20%	12%	-20%	_
Social Support	·	N/A	N/A	60%	73%	-60%	_
Stable Living Situation	·	N/A	N/A	80%	91%	-80%	V
Service Utilization							
	Actual % vs Goal %	Actual	Actual %	Goal %	State Avg	Actual vs Goal	
Clients Receiving Services		N/A	N/A	90%	95%	N/A	_

	Jul	Aug	Sep	Oct	Nov	Dec	Jan	Feb	Mar	Apr	May	Jun	% Months Submitted
Admissions													0%
Discharges													0%
	1 or mo	ore Reco	rds Subn	nitted to	DMHAS								



^{*} State Avg based on 30 Active Standard Case Management Programs

SWCMHS/ASIST

Southwest Connecticut Mental Health System

Mental Health - Case Management - Standard Case Management

Connecticut Dept of Mental Health and Addiction Services Program Quality Dashboard

Reporting Period: July 2014 - June 2015 (Data as of Sep 17, 2015)

Program Activity

Measure	Actual	1 Yr Ago	Variance %
Unique Clients	0		
Admits	-	-	
Discharges	-	-	
Service Hours	-	_	

Data Submission Quality

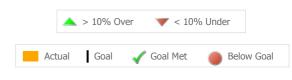
Data Entry	Actual	State Avg
Valid NOMS Data	N/A	97%
On-Time Periodic	Actual	State Avg
6 Month Updates	N/A	72%

Discharge Outcomes

	Actual % vs Goal %	Actual	Actual %	Goal %	State Avg	Actual vs Goal	
Treatment Completed Successfully		N/A	N/A	50%	54%	N/A	
Recovery							
National Recovery Measures (NOMS)	Actual % vs Goal %	Actual	Actual %	Goal %	State Avg	Actual vs Goal	
Employed		N/A	N/A	20%	12%	-20%	_
Social Support		N/A	N/A	60%	73%	-60%	_
Stable Living Situation	·	N/A	N/A	80%	91%	-80%	_
Service Utilization							
	Actual % vs Goal %	Actual	Actual %	Goal %	State Avg	Actual vs Goal	
Clients Receiving Services		N/A	N/A	90%	95%	N/A	_

Data Submitted to DMHAS by Month

Admissions 0% Discharges 1 or more Records Submitted to DMHAS



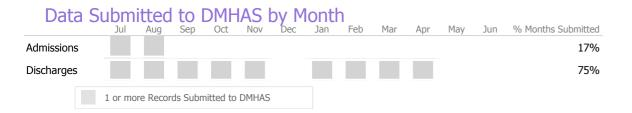
^{*} State Avg based on 30 Active Standard Case Management Programs

SWMHS UM Screening

Southwest Connecticut Mental Health System Mental Health - Intake - UM Screening Connecticut Dept of Mental Health and Addiction Services
Program Quality Dashboard
Reporting Period: July 2014 - June 2015 (Data as of Sep 17, 2015)

Program Activity

Measure	Actual	1 Yr Ago	Variance %	
Unique Clients	30	152	-80%	•
Admits	9	193	-95%	•
Discharges	38	179	-79%	•





^{*} State Avg based on 3 Active UM Screening Programs

The Clinic

Southwest Connecticut Mental Health System

Mental Health - Case Management - Standard Case Management

Connecticut Dept of Mental Health and Addiction Services Program Quality Dashboard

Reporting Period: July 2014 - June 2015 (Data as of Sep 17, 2015)

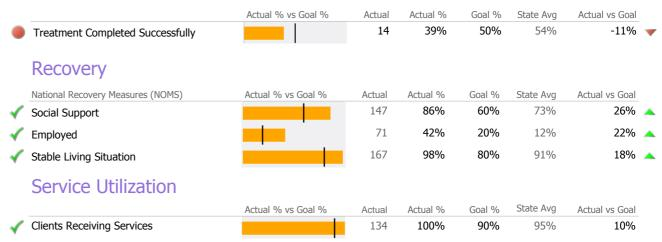
Program Activity

Measure	Actual	1 Yr Ago	Variance %	
Unique Clients	170	184	-8%	
Admits	18	32	-44%	•
Discharges	36	32	13%	•
Service Hours	1.590	_		

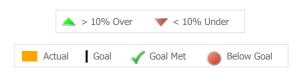
Data Submission Quality



Discharge Outcomes



	Jul	Aug	Sep	Oct	Nov	Dec	Jan	Feb	Mar	Apr	May	Jun	% Months Submitted
Admission	s												58%
Discharges	5												100%
Services													92%
	1 or m	ore Reco	rds Suhr	nitted to	DMHAS								
	1 01 111	ore receo	i as sabi	inceca to	DITITAS								



^{*} State Avg based on 30 Active Standard Case Management Programs