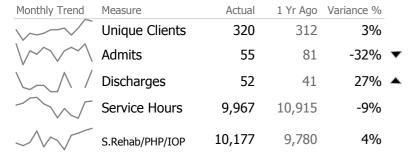
#### **Prime Time House Inc.**

Torrington, CT

Connecticut Dept of Mental Health and Addiction Services
Provider Quality Dashboard

Reporting Period: July 2014 - June 2015 (Data as of Sep 17, 2015)

# **Provider Activity**

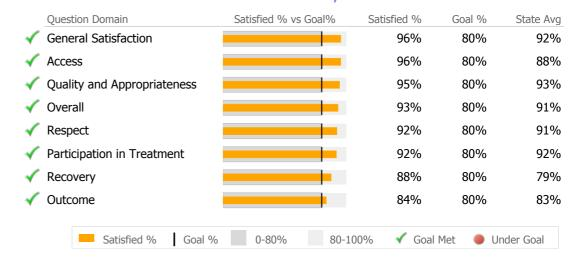




### Clients by Level of Care

Program Type	Level of Care Type	#	%	
Mental Health	ı			
	Social Rehabilitation		279	69.9%
	Employment Services		120	30.1%

### Consumer Satisfaction Survey (Based on 135 FY14 Surveys)



# **Client Demographics**

Age	#	÷ %	State	e Avg	Gender		#	%	State Av	/g
18-25	20	6%		16%	Male		163	51%	60	%
26-34	53	17%		24%	Female	ļ	157	49%	409	%
35-44	29	9%		19%						
45-54	100	32%		23%						
55-64	82	26%	_	14%	Race		#	%	State Av	/g
65+	32	10%		4%	White/Caucasian		289	90%	<b>66</b> °	%
,					Black/African American		14	4%	<b>▼</b> 17	%
<b>Ethnicity</b>	#	%	State	Avg	Other		8	3%	<b>▼</b> 13°	%
Non-Hispanic	299	93%	<u>^</u> 7	75%	Unknown		7	2%	3	%
Unknown	11	3%		6%	Asian		2	1%	1	%
Hisp-Puerto Rican	8	3%	1	12%	Am. Indian/Native Alaskan				1'	%
Hispanic-Other	2			6%	Multiple Races				1	%
		170			Hawaiian/Other Pacific Islander				0'	%
Hispanic-Cuban				0%						
Hispanic-Mexican				1%						
	Unique	Clients	State	e Avg	▲ > 10% Over State Avg	<b>▼</b> > 1	0% U	Inder St	ate Avg	

#### 810 Main St. Soc Re 504-281

Prime Time House Inc.

Mental Health - Social Rehabilitation - Social Rehabilitation

Connecticut Dept of Mental Health and Addiction Services Program Quality Dashboard

Reporting Period: July 2014 - June 2015 (Data as of Sep 17, 2015)

# **Program Activity**

Measure	Actual	1 Yr Ago	Variance %	
Unique Clients	270	257	5%	
Admits	27	48	-44%	•
Discharges	25	14	79%	•
Service Hours	2,014	1,991	1%	
Social Rehab/PHP/IOP	10,177	9,780	4%	

#### Service Utilization

May


Jun

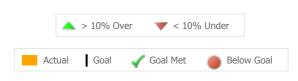
% Months Submitted



Data Submitted to DMHAS by Month Feb Mar Apr

Admissions 75% Discharges Services





<sup>\*</sup> State Avg based on 39 Active Social Rehabilitation Programs

#### 810 Main St. Voc Re 504-270

Prime Time House Inc.

Mental Health - Employment Services - Employment Services

# Connecticut Dept of Mental Health and Addiction Services Program Quality Dashboard

Reporting Period: July 2014 - June 2015 (Data as of Sep 17, 2015)

# **Program Activity**

Measure	Actual	1 Yr Ago	Variance %	
Unique Clients	120	119	1%	
Admits	28	21	33%	•
Discharges	27	27	0%	
Service Hours	7,953	8,924	-11%	•

## Recovery

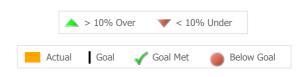


### **Data Submission Quality**

Data Entry	Actual	State Avg
Valid NOMS Data	95%	97%
On-Time Periodic	Actual	State Avg
6 Month Updates	89%	93%

Data Submitted to DMHAS by Month

	Jul	Aug	Sep	Oct	Nov	Dec	Jan	Feb	Mar	Apr	May	Jun	% Months Submitted
Admissions													92%
Discharges													75%
Services													92%
	1 or n	nore Recor	ds Subr	nitted to	DMHAS	)							



<sup>\*</sup> State Avg based on 40 Active Employment Services Programs

#### **Compass Center: Psycho-Soc Rehab**

Prime Time House Inc.

Mental Health - Social Rehabilitation - Social Rehabilitation

Connecticut Dept of Mental Health and Addiction Services Program Quality Dashboard

Reporting Period: July 2014 - June 2015 (Data as of Sep 17, 2015)

# **Program Activity**

Measure	Actual	1 Yr Ago	Variance %	
Unique Clients	12	12	0%	
Admits	-	12	-100%	•
Discharges	-	-		
Service Hours	-	-		
Social Rehab/PHP/IOP Days	0	0		

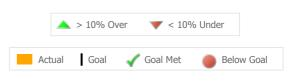
### Service Utilization



# Data Submitted to DMHAS by Month

1 or more Records Submitted to DMHAS

	Jui	Aug	Sep	OCL	INOV	Dec	Jaii	гер	Mai	Aþi	I⁴lay	Juli	70 MONUIS Submitted
Admissions													0%
Discharges													0%
Services													0%



<sup>\*</sup> State Avg based on 39 Active Social Rehabilitation Programs