Office of Forensic Evaluation

Middletown, CT

Connecticut Dept of Mental Health and Addiction Services
Provider Quality Dashboard

Reporting Period: July 2014 - June 2015 (Data as of Sep 17, 2015)

Provider Activity

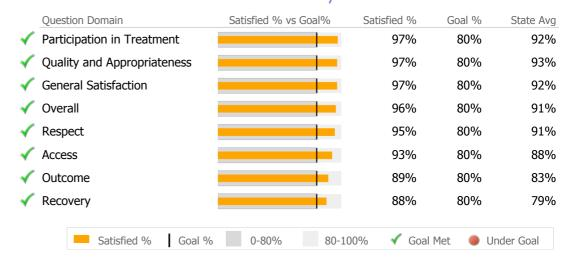
Monthly Trend	Measure	Actual	1 Yr Ago	Variance %
/\\ <u></u>	Unique Clients	1,361	1,363	0%
\sim	Admits	1,071	1,052	2%
\\\\\\\\\\\\\\\\\\\\\\\\\\\\\\\\\\\\\\	Discharges	1,048	1,016	3%



Clients by Level of Care

	diction by Level of	Carc	
Program Type	#	%	
Forensic MH			
Fore	nsics Community-based	1,357	98.3%
Mental Healt	h		
Forei	nsics Community-based	24	1.7%

Consumer Satisfaction Survey (Based on 200 FY14 Surveys)



Client Demographics

Age	#	%	State Avg	Gender	#	%	State Avg
18-25	330	24%	16%	Male	1,082	80%	
26-34	364	27%	24%	Female	279	20%	▼ 40%
35-44	240	18%	19%				
45-54	249	18%	23%				
55-64	117	9%	14%	Race	#	%	State Avg
65+	57	4%	4%	White/Caucasian	460	42%	▼ 66%
,				Unknown 📙	306	28%	▲ 3%
Ethnicity	#	%	State Avg	Black/African American	218	20%	17%
Unknown	759	56%	6 %	Other I	96	9%	13%
Non-Hispanic	459	34%	▼ 75%	Asian	11	1%	1%
Hispanic-Other	74	5%	6%	Multiple Races	5	0%	1%
Hisp-Puerto Rican	67	5%	12%	Am. Indian/Native Alaskan	3	0%	1%
				Hawaiian/Other Pacific Islander			0%
Hispanic-Cuban	1	0%	0%				
Hispanic-Mexican	1	0%	1%				
	Jniaue C	lients	State Ava	▲ > 10% Over State Ava	> 10% L	Inder S	tate Ava

OFE - Bridgeport

Office of Forensic Evaluation

Forensic MH - Forensics Community-based - Office of Forensic Evaluation

Connecticut Dept of Mental Health and Addiction Services Program Quality Dashboard

Reporting Period: July 2014 - June 2015 (Data as of Sep 17, 2015)

Program Activity

Measure	Actual	1 Yr Ago	Variance %	
Unique Clients	316	264	20%	•
Admits	322	266	21%	•
Discharges	306	260	18%	•

	Jul	Aug	Sep	Oct	Nov	Dec	Jan	Feb	Mar	Apr	May	Jun	% Months Submitted
Admissions													100%
Discharges													100%
	1 or m	nore Recor	ds Sub	mitted to	DMHA	S							



^{*} State Avg based on 7 Active Office of Forensic Evaluation Programs

OFE - Bridgeport2

Office of Forensic Evaluation

Mental Health - Forensics Community-based - Office of Forensic Evaluation

Connecticut Dept of Mental Health and Addiction Services
Program Quality Dashboard
Reporting Period: July 2014 - June 2015 (Data as of Sep 17, 2015)

Program Activity

Measure	Actual	1 Yr Ago	Variance %
Unique Clients	2		
Admits	2	-	
Discharges	2	_	

Data Submitted to DMHAS by Month

Jul Aug Sep Oct Nov Dec Jan Feb Mar Apr May Jun % Months Submitted

Admissions

Discharges

1 or more Records Submitted to DMHAS



^{*} State Avg based on 0 Active Office of Forensic Evaluation Programs

OFE - Bridgeport3

Office of Forensic Evaluation

Mental Health - Forensics Community-based - Office of Forensic Evaluation

Connecticut Dept of Mental Health and Addiction Services
Program Quality Dashboard

Reporting Period: July 2014 - June 2015 (Data as of Sep 17, 2015)

Program Activity

Measure	Actual	1 Yr Ago	Variance %
Unique Clients	1		
Admits	1	-	
Discharges	1	-	

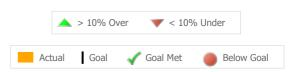
Data Submitted to DMHAS by Month

Jul Aug Sep Oct Nov Dec Jan Feb Mar Apr May Jun % Months Submitted

Admissions

Bischarges

1 or more Records Submitted to DMHAS



^{*} State Avg based on 0 Active Office of Forensic Evaluation Programs

OFE - Central Ops

Office of Forensic Evaluation

Forensic MH - Forensics Community-based - Office of Forensic Evaluation

Connecticut Dept of Mental Health and Addiction Services
Program Quality Dashboard

Reporting Period: July 2014 - June 2015 (Data as of Sep 17, 2015)

Program Activity

Measure	Actual	1 Yr Ago	Variance %	
Unique Clients	3	7	-57%	•
Admits	1	5	-80%	•
Discharges	1	5	-80%	•

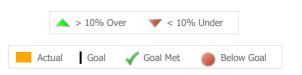
Data Submitted to DMHAS by Month

Jul Aug Sep Oct Nov Dec Jan Feb Mar Apr May Jun % Months Submitted

Admissions

Bischarges

1 or more Records Submitted to DMHAS



^{*} State Avg based on 7 Active Office of Forensic Evaluation Programs

OFE - Central Ops 3

Office of Forensic Evaluation

Mental Health - Forensics Community-based - Office of Forensic Evaluation

Connecticut Dept of Mental Health and Addiction Services
Program Quality Dashboard
Reporting Period: July 2014 - June 2015 (Data as of Sep 17, 2015)

Program Activity

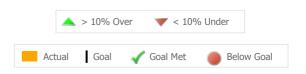
Measure	Actual	1 Yr Ago	Variance %
Unique Clients	0		
Admits	-	-	
Discharges	-	_	

Data Submitted to DMHAS by Month Sep Oct Nov Dec Jan Feb

Admissions

Discharges

Discha



^{*} State Avg based on 0 Active Office of Forensic Evaluation Programs

OFE - Central Ops2

Office of Forensic Evaluation

Mental Health - Forensics Community-based - Office of Forensic Evaluation

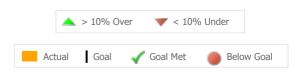
Connecticut Dept of Mental Health and Addiction Services Program Quality Dashboard

Reporting Period: July 2014 - June 2015 (Data as of Sep 17, 2015)

Program Activity

Measure	Actual	1 Yr Ago	Variance %
Unique Clients	0		
Admits	-	-	
Discharges	-	-	

Data Submitted to DMHAS by Month Sep Oct Nov Dec Jan Feb



^{*} State Avg based on 0 Active Office of Forensic Evaluation Programs

OFE - Hartford

Office of Forensic Evaluation

Forensic MH - Forensics Community-based - Office of Forensic Evaluation

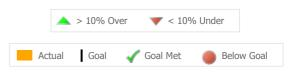
Connecticut Dept of Mental Health and Addiction Services Program Quality Dashboard

Reporting Period: July 2014 - June 2015 (Data as of Sep 17, 2015)

Program Activity

Measure	Actual	1 Yr Ago	Variance %
Unique Clients	417	429	-3%
Admits	324	361	-10%
Discharges	319	343	-7%

Data	Jubili	itteu	LU	וויוט		Dy I.	TOLIC						
	Jul	Aug	Sep	Oct	Nov	Dec	Jan	Feb	Mar	Apr	May	Jun	% Months Submitted
Admissions													100%
Discharges													100%
	1 or mo	re Record	ds Sub	mitted to	DMHA:	S							



^{*} State Avg based on 7 Active Office of Forensic Evaluation Programs

OFE - Hartford2

Office of Forensic Evaluation

Mental Health - Forensics Community-based - Office of Forensic Evaluation

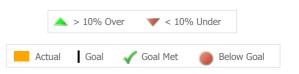
Connecticut Dept of Mental Health and Addiction Services Program Quality Dashboard

Reporting Period: July 2014 - June 2015 (Data as of Sep 17, 2015)

Program Activity

Measure	Actual	1 Yr Ago	Variance %
Unique Clients	19		
Admits	20	-	
Discharges	15	-	

Date	ı Jubii	IIIII	LU	וויוט		Dy I.	IUI IU						
	Jul	Aug	Sep	Oct	Nov	Dec	Jan	Feb	Mar	Apr	May	Jun	% Months Submitted
Admissions													67%
Discharges													58%
	1 or m	nore Recor	ds Sub	mitted to	DMHA	S							



^{*} State Avg based on 0 Active Office of Forensic Evaluation Programs

OFE - Hartford3

Office of Forensic Evaluation

Mental Health - Forensics Community-based - Office of Forensic Evaluation

Connecticut Dept of Mental Health and Addiction Services
Program Quality Dashboard
Reporting Period: July 2014 - June 2015 (Data as of Sep 17, 2015)

Program Activity

Measure	Actual	1 Yr Ago	Variance %
Unique Clients	1		
Admits	1	-	
Discharges	1	_	

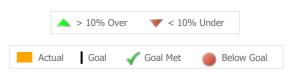
Data Submitted to DMHAS by Month

Jul Aug Sep Oct Nov Dec Jan Feb Mar Apr May Jun % Months Submitted

Admissions

Bischarges

1 or more Records Submitted to DMHAS



^{*} State Avg based on 0 Active Office of Forensic Evaluation Programs

OFE - New Haven

Office of Forensic Evaluation

Forensic MH - Forensics Community-based - Office of Forensic Evaluation


Connecticut Dept of Mental Health and Addiction Services Program Quality Dashboard

Reporting Period: July 2014 - June 2015 (Data as of Sep 17, 2015)

Program Activity

Measure	Actual	1 Yr Ago	Variance %
Unique Clients	569	573	-1%
Admits	239	233	3%
Discharges	236	226	4%

_ 0.00						\sim , .							
	Jul	Aug	Sep	Oct	Nov	Dec	Jan	Feb	Mar	Apr	May	Jun	% Months Submitted
Admissions													100%
Discharges													100%
	1 or mo	re Record	de Suh	mitted to	DMHAS								



^{*} State Avg based on 7 Active Office of Forensic Evaluation Programs

OFE - New Haven2

Office of Forensic Evaluation

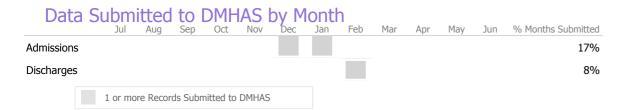
Mental Health - Forensics Community-based - Office of Forensic Evaluation

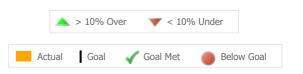
Connecticut Dept of Mental Health and Addiction Services Program Quality Dashboard

Reporting Period: July 2014 - June 2015 (Data as of Sep 17, 2015)

Program Activity

Measure	Actual	1 Yr Ago	Variance %
Unique Clients	2		
Admits	2	-	
Discharges	2	-	





^{*} State Avg based on 0 Active Office of Forensic Evaluation Programs

OFE - New Haven3

Office of Forensic Evaluation

Mental Health - Forensics Community-based - Office of Forensic Evaluation

Connecticut Dept of Mental Health and Addiction Services
Program Quality Dashboard

Reporting Period: July 2014 - June 2015 (Data as of Sep 17, 2015)

Program Activity

Measure	Actual	1 Yr Ago	Variance %
Unique Clients	0		
Admits	-	-	
Discharges	-	-	


Data Submitted to DMHAS by Month Sep Oct Nov Dec Jan Feb

Admissions

Jul Aug Sep Oct Nov Dec Jan Feb Mar Apr May Jun % Months Submitted

O%

Discharges



^{*} State Avg based on 0 Active Office of Forensic Evaluation Programs

OFE - Norwich

Office of Forensic Evaluation

Forensic MH - Forensics Community-based - Office of Forensic Evaluation

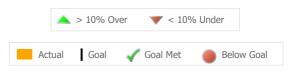
Connecticut Dept of Mental Health and Addiction Services Program Quality Dashboard

Reporting Period: July 2014 - June 2015 (Data as of Sep 17, 2015)

Program Activity

Measure	Actual	1 Yr Ago	Variance %	
Unique Clients	169	193	-12%	•
Admits	157	187	-16%	•
Discharges	163	182	-10%	

Data	Jubii	IILLCU	CO			Dy I	IOI IU						
	Jul	Aug	Sep	Oct	Nov	Dec	Jan	Feb	Mar	Apr	May	Jun	% Months Submitted
Admissions													100%
Discharges													100%
	1 or m	ore Record	ds Sub	mitted to	DMHA:	S							



^{*} State Avg based on 7 Active Office of Forensic Evaluation Programs

OFE - Norwich 2

Office of Forensic Evaluation

Mental Health - Forensics Community-based - Office of Forensic Evaluation


Connecticut Dept of Mental Health and Addiction Services Program Quality Dashboard

Reporting Period: July 2014 - June 2015 (Data as of Sep 17, 2015)

Program Activity

Measure	Actual	1 Yr Ago	Variance %
Unique Clients	2		
Admits	2	-	
Discharges	2	-	





^{*} State Avg based on 0 Active Office of Forensic Evaluation Programs

OFE - Norwich 3

Office of Forensic Evaluation

Mental Health - Forensics Community-based - Office of Forensic Evaluation

Connecticut Dept of Mental Health and Addiction Services
Program Quality Dashboard

Reporting Period: July 2014 - June 2015 (Data as of Sep 17, 2015)

Program Activity

Measure	Actual	1 Yr Ago	Variance %
Unique Clients	0		
Admits	-	-	
Discharges	-	-	

Data Submitted to DMHAS by Month Sep Oct Nov Dec Jan Feb

Admissions

Discharges

Discha



^{*} State Avg based on 0 Active Office of Forensic Evaluation Programs

Z DO NOT USE NEW HAVEN OFE

Office of Forensic Evaluation

Forensic MH - Forensics Community-based - Office of Forensic Evaluation

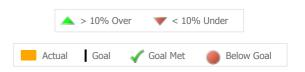
Connecticut Dept of Mental Health and Addiction Services Program Quality Dashboard

Reporting Period: July 2014 - June 2015 (Data as of Sep 17, 2015)

Program Activity

Measure	Actual	1 Yr Ago	Variance %
Unique Clients	0		
Admits	-	-	
Discharges	-	-	

Data Submitted to DMHAS by Month Sep Oct Nov Dec Jan Feb



^{*} State Avg based on 7 Active Office of Forensic Evaluation Programs

Z DO NOT USE OFE BRIDGEPORT

Office of Forensic Evaluation

Forensic MH - Forensics Community-based - Office of Forensic Evaluation

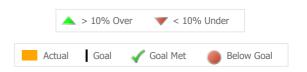
Connecticut Dept of Mental Health and Addiction Services Program Quality Dashboard

Reporting Period: July 2014 - June 2015 (Data as of Sep 17, 2015)

Program Activity

Measure	Actual	1 Yr Ago	Variance %
Unique Clients	0		
Admits	-	-	
Discharges	-	-	

Data Submitted to DMHAS by Month
Jul Aug Sep Oct Nov Dec Jan Feb



^{*} State Avg based on 7 Active Office of Forensic Evaluation Programs

Z DO NOT USE OFE NORWICH

Office of Forensic Evaluation

Forensic MH - Forensics Community-based - Office of Forensic Evaluation

Connecticut Dept of Mental Health and Addiction Services Program Quality Dashboard

Reporting Period: July 2014 - June 2015 (Data as of Sep 17, 2015)

Program Activity

Measure	Actual	1 Yr Ago	Variance %
Unique Clients	0		
Admits	-	-	
Discharges	-	-	

Data Submitted to DMHAS by Month Sep Oct Nov Dec Jan Feb



^{*} State Avg based on 7 Active Office of Forensic Evaluation Programs

ZDO NOT USE OFE-HART

Office of Forensic Evaluation

Forensic MH - Forensics Community-based - Office of Forensic Evaluation

Connecticut Dept of Mental Health and Addiction Services Program Quality Dashboard

Reporting Period: July 2014 - June 2015 (Data as of Sep 17, 2015)

Program Activity

Measure	Actual	1 Yr Ago	Variance %
Unique Clients	0		
Admits	-	-	
Discharges	-	-	

Data Submitted to DMHAS by Month Sep Oct Nov Dec Jan Feb

Admissions

Jul Aug Sep Oct Nov Dec Jan Feb Mar Apr May Jun % Months Submitted

O%

Discharges



^{*} State Avg based on 7 Active Office of Forensic Evaluation Programs