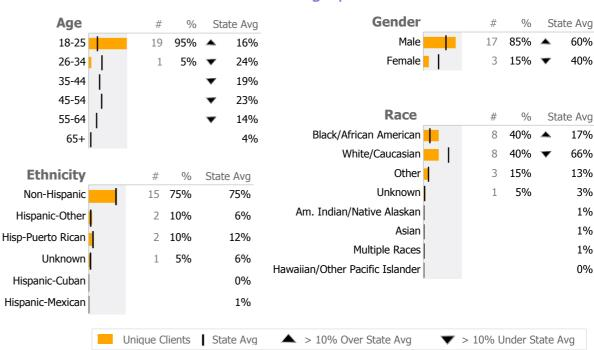
My People Clinical Services LLC

Hartford, CT

Connecticut Dept of Mental Health and Addiction Services Provider Quality Dashboard

Reporting Period: July 2014 - June 2015 (Data as of Sep 17, 2015)

Provider Activity 1 Yr Ago Variance % Monthly Trend Measure Actual Age # **Unique Clients** 20 18 11% 18-25 19 Admits 15 13 15% 🔺 26-34 0% Discharges 11 11 35-44 45-54 **Bed Days** 3,974 2,532 57% 55-64 65+ ▲ > 10% Over 1 Yr Ago > 10% Under 1Yr Ago **Ethnicity** % Non-Hispanic 15 75% Clients by Level of Care Hispanic-Other 2 10% Program Type Level of Care Type % Hisp-Puerto Rican 2 10% **Mental Health** Unknown 5% **Residential Services** 20 100.0% Hispanic-Cuban



Client Demographics

Survey Data Not Available

Bridgeway Supervised Apt Program

My People Clinical Services LLC

Mental Health - Residential Services - Supervised Apartments


Connecticut Dept of Mental Health and Addiction Services Program Quality Dashboard

Reporting Period: July 2014 - June 2015 (Data as of Sep 17, 2015)

Program Activity

Measure	Actual	1 Yr Ago	Variance %	
Unique Clients	8	2	300%	•
Admits	6	2	200%	•
Discharges	4	-		
Bed Days	1,331	91	1363%	•

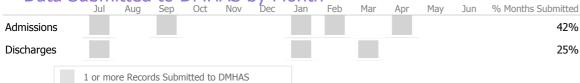
Data Submission Quality

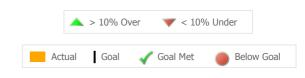


Discharge Outcomes



Data Submitted to DMHAS by Month





^{*} State Avg based on 72 Active Supervised Apartments Programs

Girard Street Supervised Apts

My People Clinical Services LLC

Mental Health - Residential Services - Supervised Apartments

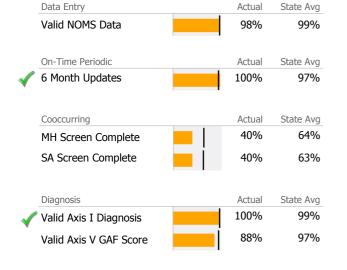
Connecticut Dept of Mental Health and Addiction Services Program Quality Dashboard

Reporting Period: July 2014 - June 2015 (Data as of Sep 17, 2015)

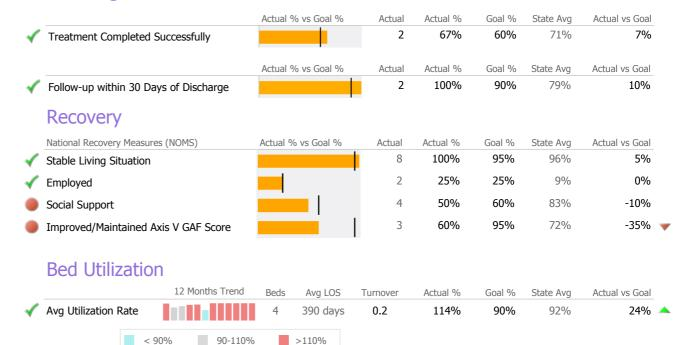
Program Activity

Measure	Actual	1 Yr Ago	Variance %	
Unique Clients	8	9	-11%	•
Admits	5	6	-17%	•
Discharges	3	6	-50%	•
Bed Days	1,669	1,507	11%	•

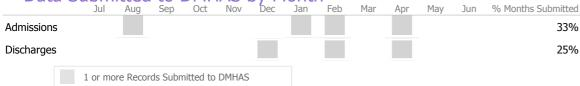
Data Submission Quality

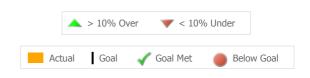


Discharge Outcomes



Data Submitted to DMHAS by Month





^{*} State Avg based on 72 Active Supervised Apartments Programs

Park Street Supervised Apts

My People Clinical Services LLC

Mental Health - Residential Services - Supervised Apartments

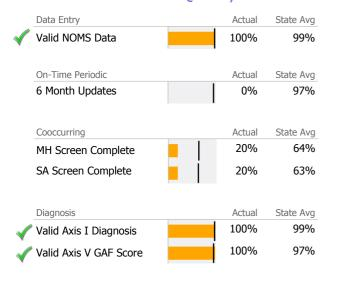
Connecticut Dept of Mental Health and Addiction Services Program Quality Dashboard

Reporting Period: July 2014 - June 2015 (Data as of Sep 17, 2015)

Program Activity

Measure	Actual	1 Yr Ago	Variance %	
Unique Clients	7	8	-13%	•
Admits	4	5	-20%	•
Discharges	4	5	-20%	•
Bed Days	974	934	4%	

Data Submission Quality



Discharge Outcomes



Data Submitted to DMHAS by Month





^{*} State Avg based on 72 Active Supervised Apartments Programs